

# CROWN SAFE<sup>™</sup>



#### HIGH PERFORMANCE BRUSHABLE ELASTIC SEALANT

- ONE STEP PROCESS! NO PRIMERS OR PRE-COATS REQUIRED
- FIBERED FOR STRENGTH TO RESIST CRACKING & PEELING
- SUPERIOR ADHESION & CLEAR FINISH
- APPLIES IN EXTREME WEATHER CONDITIONS & TEMPERATURES
- REPAIRS SMALL CRACKS & ADHERES
   TO MANY DIFFERENT SURFACES



**ALL FOR YOUR SUCCESS!** 





# CHING

FROM THE LEADING CHIMNEY SERVICE COMPANY IN THE USA



# LINDEMANN U WILL SHOW YOU HOW TO:

- INCREASE YOUR SALES PER OPPORTUNITY™
- INCREASE IN-HOME SALES
- INCREASE PHONE TRAFFIC WITH PROVEN MARKETING TACTICS
- INCREASE YOUR ORDER BOOKINGS
- UTILIZE KPIS & ROI TRACKING
- GROW YOUR ORGANIZATION THROUGH **SCALABLE MANAGEMENT & SALES TECHNIQUES**

LINDEMANN BY THE NUMBERS

TRUCK FLEET

50 | \$10M+ **ANNUAL REVENUE** 

**CERTIFIED SWEEPS** 

# ARE YOU ORDERING ONLINE?

- QUICK & EASY
- ORDER ANYTIME, ANYWHERE
- ONLINE BILL PAY
- ENTER & TRACK ORDERS
- ACCOUNT MANAGEMENT
- LIVE TECHNICAL SUPPORT
- LATEST PROMOTION & SPECIALS





# TAKE 10% OFF

YOUR FIRST ONLINE ORDER

PROMO CODE:

FIRST10

WWW.LINDEMANNSUPPLY.COM

# LINDEMANN CHIMNEY



## HOUSECALL PRO

# **HAVE JOINED FORCES!**



Housecall Pro is the home service industry's leading field software provider, and delivers a cloud-based, all-in-one field service management app for Chimney Professionals. Let Lindemann + Housecall Pro automate your workflows, streamline operations, and elevate your business to the next level!

CALL FOR A FREE DEMO! 866.629.8006

FIND OUT WHAT HOUSECALL PRO CAN DO FOR YOUR CHIMNEY BUSINESS!



- SCHEDULING & DISPATCHING
- SALES PROPOSAL TOOLS
- ESTIMATE GENERATION
- ONLINE SCHEDULING TOOL
- CUSTOMER NOTIFICATIONS
- PAYMENT PROCESSING & MORE





# FOR YOUR SUCCESS!





### **TABLE OF CONTENTS**

25-29



#### **CHIMNEY LINERS & PIPES**

**DuraFlex Liner** 

2-78

CHIMNEY LINER & KITS	2-29	CHIMNEY PIPES	30-72	LINER INSULATION	73-75
SmartFlex Liner & Kits	2-21	Jeremias	30-35	GAS LINE PIPE & FITTINGS	76-77
SmartFlex Aluminum Liner	22	DuraTech	36-45	DRYER DUCTING	78
Ventinox Liner	23-24	Type B Gas Vent	47-50		



Type b Ods Veril	47-30
DirectVent Pro	51-55
PelletVent Pro	56-62
DVL	63-65
DuraBlack	66-68
HeatFab	69
Snap-Lock	70-72



80-113

#### DAMPERS, CAPS & FANS

DAMPERS	80-88
Top Dampers	80-87
Spin & Throat Dampers	88
CAPS	89-110
Chimney Pots	90-91
Custom Caps	92-94
Multi Packs	95
Single Flue	96-106
Multi Flue	107-109
Screens	110





#### **CHIMNEY SWEEP EQUIPMENT**

111-113

**CHIMNEY FANS** 

115-155



<b>INSPECTION EQUIPMENT</b>	115-120	ADAPTERS &	
VIPER SYSTEMS	121-124	ACCESSORIES	148-151
VACUUMS	126-128	CREOSOTE REMOVAL	152-154
BRUSHES & RODS	129-151	PCR	152
ButtonLok	129-134	ACS	152-153
TLC	135-137	Cre-Away	153
Universal	138-141	TSR	154
Dryer Vent Cleaning	142-146	CLEANING PRODUCTS	154-155
Hand Brushes	146-147		.0.1.00



800.722.7230 | ONLINE ORDERING LINDEMANNSUPPLY.COM





### TABLE OF CONTENTS

#### **SAFETY & INSTALLATION TOOLS** 157-169 PERSONAL SAFETY GEAR 157-159 **MASONRY TOOLS** 164-165 Respirators 157 **CUTTING & HAND TOOLS** 165-166 **Head Protection** 157 **TAPE** 166 **Body Protection** 158 **TILE BREAKERS** 167-169 159 Gloves **RIDGEPRO** 160 **LADDERS & ACCESSORIES** 161-162 **SCAFFOLDING** 163 STAIR CLIMBING FORKLIFTS 163

164

#### MASONRY SUPPLIES & REPAIR

**DRILL BITS, DRIVERS & SCREWS** 

171-184





CROWN REPAIR	171-174
Crown Safe	171
CrownSeal	172
CrownCoat	173
CrownSaver	174
CEMENT & MORTAR	174-176
CHAMBER SAFE	177
CHAMBER REPAIR	177-178
WATER PROOFING	179-180
CHIMNEY & ROOF REPAIR	181-183
SILICONE SEALANT	183
ACCESS & CLEANOUT DOORS	184

#### **HEARTH & FIREPLACE**

186-209

REFRACTORY PANELS	186-190
NAPOLEON FIREPLACES	191
WOOD BURNING STOVES & FIREPLACES	192-195
GAS LOGS & ACCESSORIES	196-200
GRATES	201
GLASS DOORS	202-203
FIREPLACE SCREENS	204-206
FIREPLACE ACCESSORIES	207-210
STOVE PAINT	211
GASKET REPAIR	212





#### **SALES & MARKETING**

211-212



800.722.7230 | ONLINE ORDERING LINDEMANNSUPPLY.COM



# **FEATURED NEW PRODUCTS**







Clear Elastic Sealant



174 CleanBurn Cement



133 **ButtonLok Spin Handles** 

> 162 **PiViT Ladder Accessories**





CleanBurn **Deodorant** 

# **BUY YOURS TODAY!**

■ 800.722.7230 | ONLINE ORDERING LINDEMANNSUPPLY.COM



# DELIVERING EXCEPTIONAL CUSTOMER SERVICE

FOR OVER

SEARS

As a team, our passion is exceeding customer expectations through extraordinary means in a professional, and ethical manner.

In return, our customers become loyal fans and lifelong partners.

LINDEMANN
CHIMNEY SUPPLY



# **CHIMNEY LINERS & PIPES**

2 - 75

### **FEATURED: SMARTFLEX LINER**

SmartFlex Liner can be used to reline existing chimneys, or in new construction and is available in a variety of sizes. Made with the highest quality material, this is our most popular liner system and the first choice for our professional chimney sweeps!

4

30

JEREMIAS
CHIMNEY PIPE



**73** 

THERMIX
INSULATION



**77** 

**DRYERFLEX** 



Jeremias pipe uses high grade steel, and is the only chimney pipe in the industry that can be field cut to length!

Don't forget to stock up on TherMix to add superior structural strength and insulation when installing liners! DryerFlex combines the ease of use and flexibility of foil flex with the fire resistance and airflow efficiency of semi-rigid transition hose



#### LINER SIZING CHART

STARTING DIAMETER

#### Determine dimensions of ovalized liner:

- Locate starting diameter of round liner in first column
- Locate desired diameter of round liner in first row
- Follow starting column across and starting row down to intersecting square
- Dimensions of ovalized liner will be desired diameter x size found in intersecting square

Example: The dimension of a 6" liner ovalized down to  $5" = 5" \times 7.4"$ 

#### Determine correct ovalized liner size for proper fireplace ventilation:

- 1. Calculate area needed for fireplace liner based on fireplace opening size: Height (inches) x Width (inches)
- 2. Divide the Height x Width by 12 to determine square inches of fireplace opening
- 3. Locate square inches in first column that are greater than calculation in Step 2 and determine correct size liner

#### **DESIRED DIAMETER**

	4"	5"	6"	7"	8"	9"	10"	11"
12" IN <sup>2</sup> = 113.14			17.3" 79	16.75" 86	16" 93	15.5" 99	14.25" 102	13.5" 106
11" IN <sup>2</sup> = 94.99		16.1" 65	15.5" 72	15" 78	14.1" 83	13.5" 87	12.6" 92	
10" IN <sup>2</sup> = 78.50	16" 50	15" 57	14" 63	13.25" 68	12'' 72	11.3" 76		
9" IN <sup>2</sup> = 63.58	13.1" 43	12.5" 50	12" 53	11.1" 56	10.4" 61			
8" IN <sup>2</sup> = 50.25	11.6" 36	11" 42	10.3" 45	9.5" 48				
7" IN <sup>2</sup> = 38.46	10" 32	9.2" 34	8.3" 36					
6" IN <sup>2</sup> = 28.26	8.1" 24	7.4" 25						

#### Types available:

304 - wood and wood pellet applications

316 - all fuel applications

#### **Custom Rectangle or Square** Premier Flex Heavywall Sizing Chart

For unusual sized chimneys requiring specialty liner, refer to the chart to the right for sizing. Custom fit components are available for these liner sizes. Call us today for ordering and pricing!

#### Ratios for Flue Liners

Round Liner: 12 to 1 Oval Liner: 10 to 1 10 to 1 Square Liner: Rectangle Liner: 10 to 1

Lindemann is not responsible for sizing your liner correctly. These charts merely provide guidelines.

#### PRE-CALCULATED ROUND CHART AT 12 TO 1

LINER DIAMETER	LINER OPENING (SQUARE INCHES)	<b>FIREPLACE OPENING</b> (SQUARE INCHES)
6"	28.26	339.12
7"	38.47	461.58
8"	50.24	602.88
9"	63.59	763.02
10"	78.50	942
11"	94.99	1139.82
12"	113.04	1356.48
13"	132.67	1591.98
14"	153.86	1846.32





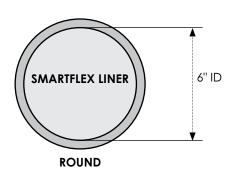


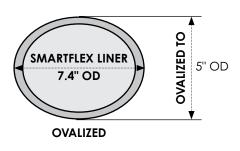




#### LINER SIZING CHART

#### **OVAL CHART 10 TO 1**





OVAL CHART TO TO T							
STANDARD OVAL LINERS	EFFECTIVE FLUE AREA (E.F.A.)	OPENING NO BIGGER THAN					
7" to 6" = 6" x 8.3"	36	360					
7" to 5" = 5" x 8.8"	34	340					
8" to 7" = 7" x 9"	48	480					
8" to 6" = 6" x 9.5"	45	450					
9" to 8" = 8" x 10"	61	610					
9" to 7" = 7" x 10.8"	56	560					
9" to 6" = 6" x 11.8"	53	530					
10" to 9" = 9" x 11.3"	76	760					
10" to 8" = 8" x 12"	72	720					
10" to 7" = 7" x 12.5"	68	680					
11" to 10" = 10" x 11.5"	92	920					
11" to 9" = 9" x 12"	87	870					
11" to 8" = 8" x 12.8"	83	830					
12" to 11" = 11" x 13"	106	1060					
12" to 10" = 10" x 14"	102	1020					
12" to 9" = 9" x 14.5"	99	990					

#### OTHER FACTORS TO CONSIDER

#### **Chimney Design:**

- Longer chimney = Better Draft
- Outside = Better Draft
- Throat Size: Must Not Be Less Than 4" of Flue Size
- \*Red Flag Flue Not Dead Center
- \*Red Flag Dual Flues Together: One For Exhaust & One For Air Source

#### **Smoke Chambers**

- Smoke Chamber Should Be Sloped at 30°, Not More Than 45°
- Height Not Greater Than Width
- Depth Not Greater Than Depth of Firebox
- Throat or Damper Should Be Located Minimum of 8" Above Top of Fireplace Opening
- Inner Surfaces Smooth (Parged)
- Any Parging at Base of Liner, Reduces Area of Whole Liner

#### **Fireboxes**

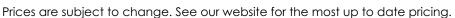
Shallow Fireboxes Can Cause Problem

#### **Dampers**

- Dampers Which Reduce Throat Size Can Create Draft Issues
- Dampers Must Open Completely
- Seal Tight Dampers Reduce Opening Size













#### **SMARTFLEX LINER**

#### The Preferred Choice of Chimney Professionals!

- Acid resistant, all fuel liner for wood, coal, oil, corn, and gas appliances
- Constructed with .006", 316, flexible, stainless steel
- Lifetime transferable warranty, valid only if properly installed/maintained by a chimney professional
- UL listed by Underwriters Laboratories to UL 1777, ULC-S635, and 441 standards for insulation

SmartFlex Liner can be used to reline existing chimneys or in new construction. It is an all fuel liner and can be used for wood, coal, oil, corn and gas appliances. This flexible liner features corrugated construction allowing it to both expand and contract during heat up and cool down periods. SmartFlex Liner is UL listed by Underwriter Laboratories to UL 1777, 64, and 441 standards.

	3" dia.	4" dia.	5" dia.	5.5" dia.	6" dia.
Per Foot	\$10.98	\$12.11	\$14.74	\$17.26	\$16.83
	CB3ID	CB4ID	CB5ID	CB5.5ID	CB6ID
7" dia.	8" dia.	9" dia.	10" dia.	11" dia.	12" dia.
\$19.83	\$23.81	\$27.81	\$30.82	\$33.10	\$36.55
CB7ID	CB8ID	CB9ID	CB10ID	CB11ID	CB12ID

**Product Sales Brochures Available! Call for Details!** 

#### Please Note:

10" - 12" liner sold in 5' increments only, maximum length between couplers is 20'. All other sizes are cut to order per foot.

Coils of 100' or more are eligible for a 10% discount, call for ordering!

Ovalizing available, \$2.00 per foot. **See Ordering Terms & Conditions** for more details.

#### SMARTFLEX SMOOTHWALL LINER

SmartFlex Smoothwall Liner has superior flexibility and is made with two-ply, 316 stainless steel, resulting in a high BTU capacity. Its smooth interior allows for more airflow, reducing drag by 20% over traditional corrugated liners. This liner is UL listed by Underwriters Laboratories to UL 1777, and ULC-\$635 standards. Smoothwall can be used to vent any appliance and has a lifetime transferable warranty, valid only if installed/maintained by a chimney professional.

3" - 12" liner sold in 5' increments only.

Special 10% discount on bulk coils of 100' or more. Ovalizing is not available.

**Call for Pricing!** 















#### PREMIER FLEX HW LINER

Premier Flex Heavy Wall Liner is constructed with .015" thick steel, and features an interlocked design to maximize strength, durability and flexibility. This liner can be used for all fuel burning appliances including: wood, wood pellet, oil, gas and corn. Because of it's design, this liner can withstand being ovalized and squared/ rectangled to accommodate for unusual offsets or rectangular chimneys. When this liner is taken "out of round", it does not reduce the cross sectional area.

Available in 3" - 12" round, and 5.75" x 9.5", 6" x 10", 7" x 11", 8" x 12". Product shipped by freight line, fees may apply.

Available in 304/316. Call for Pricing!

#### PREMIER FLEX LITE LINER

Premier Flex Lite Liner is constructed with .010" thick steel, and can be used for all fuel burning appliances including: wood, wood pellet, oil, gas and corn. The thinner steel allows the Lite Liner to retain the durability of a Heavy Wall Liner, but at a more manageable weight.

Available in 3" - 12" round, and 5.75" x 9.5", 6" x 10", 7" x 11", 8" x 12" Product shipped by freight line, fees may apply.

Additional Sizes Are Available. Call for Pricina!



#### 316 Stainless Steel

	5" dia.	5.5" dia.	6" dia.	7" dia.	8" dia.
25' length	\$483.42	\$517.93	\$517.93	\$667.55	\$865.60
	PRL525L	PRL5.525L	PRL625L	PRL725L	PRL825L
30' length	\$580.10	\$621.53	\$621.53	\$801.07	\$949.80
	PRL530L	PRL5.530L	PRL630L	PRL730L	PRL830L
<b>35'</b> length	\$676.75	\$725.12	\$725.12	\$934.58	\$1108.07
	PRL535L	PRL5.535L	PRL635L	PRL735L	PRL835L
<b>50'</b> length	\$966.80	\$1035.87	\$1035.87	\$1335.12	\$1583.00
	PRL550L	PRL5.550L	PRL650L	PRL750L	PRL850L

#### **304 Stainless Steel**

	5" dia.	5.5" dia.	6" dia.	7" dia.	8" dia.
25' length	\$413.18	\$442.67	\$442.67	\$570.57	\$676.50
	PRL525	PRL5.525	PRL625	PRL725	PRL825
30' length	\$495.80	\$531.22	\$531.22	\$684.67	\$811.78
	PRL530	PRL5.530	PRL630	PRL730	PRL830
35' length	\$578.43	\$619.75	\$619.75	\$798.78	\$947.10
	PRL535	PRL5.535	PRL635	PRL735	PRL835
50' length	\$826.30	\$885.35	\$885.35	\$1141.13	\$1353.00
	PRL550	PRL5.550	PRL650	PRL750	PRL850









#### SMARTFLEX STANDARD LINER KITS



Our SmartFlex Standard Liner Kits are used for all fuel type applications including wood, oil, coal and gas appliances. These standard kits come with installation instructions and a lifetime transferable warranty, valid only if installed/maintained by a chimney professional. This SmartFlex Standard Liner Kit has been used



by professionals in the industry for over two decades, and continues to be our most popular "all fuel" kit.

The SmartFlex Standard Liner Kits come in 25', 30', and 35' lengths and include: all fuel 316, .006", stainless steel liner, two-part Tee with 10" take-off snout, Tee End Cap, and Top Kit (rain cap, 13" x 13" top plate).

#### **Our Best Selling Liner Kits!**

- All fuel 316, .006", stainless steel liner
- All components constructed with 316, stainless steel
- Includes: two-part Tee with 10" takeoff snout, Tee End Cap, and Top Kit (rain cap, storm collar, top clamp, 13" x 13" top plate)
- California mesh available
- Lifetime transferable warranty, valid only if properly installed/maintained by a chimney professional
- Liner is UL listed by Underwriters Laboratories to UL 1777, ULC-\$635, and 441 standards for insulation

	3" dia.	4" dia.	5" dia.	5.5" dia.	6" dia.	7" dia.	8" dia.
25' length	\$427.38	\$450.34	\$481.62	\$520.34	\$553.60	\$631.16	\$712.26
	CB325KIT	CB425KIT	CB525KIT	CB5.525KIT	CB625KIT	CB725KIT	CB825KIT
30' length	- -	-	\$525.60 CB530KIT	\$607.54 CB5.530KIT	\$619.92 CB630KIT	-	-
35' length	\$514.42	\$516.42	\$569.56	\$645.00	\$707.46	\$781.52	\$886.36
	CB335KIT	CB435KIT	CB535KIT	CB5.535KIT	CB635KIT	CB735KIT	CB835KIT

#### SMARTFLEX BASIC LINER KITS



The SmartFlex Basic Kit is perfect for fireplace insert applications where a tee and tee cap are not necessary. The kit is UL 1777 listed and tested, and constructed with all fuel 316. .006", stainless steel. These kits have a lifetime transferable warranty, valid only if installed/ maintained by a chimney professional.

The SmartFlex Basic Kits come in 25', 30', and 35' lengths and include: 316, .006", stainless steel liner, top kit (rain cap, 13" x 13" top plate) and stove adapter.

- Includes Stove Adapter and Top Kit (rain cap, storm collar, top clamp, 13" x 13" top plate)
- California mesh available
- Constructed with .006", 316, flexible, stainless steel
- Lifetime transferable warranty, valid only if properly installed/maintained by a chimney professional
- Liner is UL listed by Underwriters Laboratories to UL 1777, ULC-S635, and 441 standards for insulation

	3" dia.	4" dia.	5" dia.	5.5" dia.	6" dia.	7" dia.	8" dia.
25' length	\$292.94	\$336.88	\$351.52	\$398.38	\$445.24	\$468.70	\$553.64
	CB325BK	CB425BK	CB525BK	CB5.525BK	CB625BK	CB725BK	CB825BK
30' length	- -	-	\$436.46 CB530BK	\$478.98 CB5.530BK	\$534.24 CB630BK	-	-
35' length	\$390.58	\$439.36	\$521.44	\$559.48	\$597.56	\$653.24	\$676.64
	CB335BK	CB435BK	CB535BK	CB5.535BK	CB635BK	CB735BK	CB835BK











#### **SMARTFLEX SMOOTHWALL** STANDARD LINER KITS



Our SmartFlex Smoothwall Liner Kits are used for the same applications as the SmartFlex Liner Kits. SmartFlex Smoothwall Liner has a high BTU capacity, and superior flexibility. The smooth interior of this liner allows for more airflow, reducing drag by 20% over traditional corrugated liners. SmartFlex Smoothwall can be used to vent any appliance, is UL 1777

listed and tested, and has a lifetime transferable warranty, valid only if installed/maintained by a chimney professional.

The SmartFlex Smoothwall Standard Kits come in 25', 30', and 35' lengths and include: stainless steel liner (twoply, 316), tee with end cap, and top kit (rain cap, 13" x 13" top plate).

	5" dia.	5.5" dia.	6" dia.	7" dia.	8" dia.
25' length	\$529.46	\$579.02	\$628.60	\$727.70	\$826.86
	SW525KIT	\$W5.525KIT	SW625KIT	SW725KIT	SW825KIT
<b>30'</b> length	\$618.16 SW530KIT	\$677.68 \$W5.530KIT	\$737.14 SW630KIT	-	-
35' length	\$706.88	\$776.24	\$845.68	\$984.46	\$1123.24
	SW535KIT	SW5.535KIT	SW635KIT	SW735KIT	SW835KIT





#### **SMARTFLEX RIGID PIPE**

#### **Best Pipe for Stoves!**

SmartFlex Rigid Pipe is constructed with high-grade 304, 24 gauge, stainless steel. This rigid pipe is UL listed to UL 1777, ULC-S635, and comes with a lifetime transferable warranty, valid only if installed/ maintained by a chimney professional. This system is great for use with wood and wood pellet applications, including stoves! It requires the use of a standard top plate, top clamp, storm collar, and rain cap. If a tee is being utilized, ensure the tee fits properly using an outside dimension measurement.

	6" dia.	7" dia.	8" dia.
12" length	\$26.94	\$28.51	\$30.29
	NC612SS	NC712SS	NC812SS
18" length	\$38.69	\$43.59	\$45.33
	NC618SS	NC718\$\$	NC818SS
<b>24"</b> length	\$43.67	\$50.40	\$55.43
	NC624SS	NC724\$\$	NC824SS
<b>36"</b> length	\$60.65	\$70.70	\$80.98
	NC636SS	NC736SS	NC836SS
48" length	\$79.26	\$97.50	\$104.59
	NC648SS	NC748\$\$	NC848\$\$

Available in 316, call for pricing.









#### **SMARTFLEX STEEL STOVE ADAPTERS**

The SmartFlex Stove Adapter is made with 304, stainless steel and allows you to quickly and easily attach a stainless steel chimney liner to a fireplace insert using it's "EZ" band clamp. This stove adapter can also connect to a stainless steel chimney liner insert boot, liner elbow and insert adapter.

3" dia.	4" dia.	5" dia.	6" dia.	7" dia.	8" dia.
\$20.18	\$20.13	\$20.08	\$23.50	\$28.51	\$31.97
NC3\$A	NC4SA	NC5SA	NC6SA	NC7SA	NC8SA

#### **SMARTFLEX INSERT ADAPTERS**

The SmartFlex Insert Adapter's unique, two-piece design allows a front-to-back, or side-to-side adjustment in the firebox, altering the center-to-center distance of the collars. This adapter accommodates a horizontal offset from 0" - 9" without the added clearance required for elbows.

The SmartFlex Insert Adapter will accept ID pipe with a coupler; the top collar accepts OD flex liner or rigid pipe, and the bottom collar will fit into most stoves that require a crimped connection. This adapter easily attaches with screws or rivets like most liner or pipe.



5" dia.	6" dia.	8" dia.
\$120.76	\$133.04	\$146.51
NC5IA	NC6IA	NC8IA



#### **SMARTFLEX APPLIANCE ADAPTERS**

This SmartFlex Appliance Adapter is made with 316 stainless steel and attaches to the appliance outlet

allowing for easy pipe connection. Be sure to seal the adapter with high temperature sealant.

3" dia.	4" dia.	5" dia.	5.5" dia.	6" dia.	7" dia.	8" dia.	
\$23.48	\$30.19	\$35.30	\$31.97	\$33.51	\$37.03	\$43.71	
NC3AA	NC4AA	NC5AA	NC5.5AA	NC6AA	NC7AA	NC8AA	













#### **SMARTFLEX BOTTOM PLATES**

These SmartFlex Bottom Plates come standard with an 18 gauge, 304 stainless steel base plate, and a 5" high, 24 gauge collar. These bottom plates are also available with: galvanized steel mesh base & optional stainless steel mesh or double welded, steel base (call for pricing).

#### **Bottom Plate**

Stainless Steel

	5" dia.	6" dia.	7" dia.	8" dia.
13" x 13"	\$40.34 NC5BP	\$40.34 NC6BP	\$44.33 NC7BP	\$44.33 NC8BP
	9" dia.	10" dia.	11" dia.	12" dia.
13" x 13"	\$44.33 NC9BP	\$44.33 NC10BP	\$44.33 NC11BP	-
18" x 18"	-	-	-	\$68.75 NC12BP1818



#### **Bottom Plate**

Galvanized Mesh



5" dia.	5.5" dia.	6" dia.	7" dia.
\$42.36	\$44.44	\$44.44	\$44.44
NC5BPMESH	NC5.5BPMESH	NC6BPMESH	NC7BPMESH

8" dia.	9" dia.	10" dia.	11" dia.	12" dia.
\$44.44	\$44.44	\$50.51	\$50.51	\$50.51
NC8BPMESH	NC9BPMESH	NC10BPMESH	NC11BPMESH	NC12BPMESH

#### **SMARTFLEX MORTAR COLLARS**

SmartFlex Mortar Collars are a great option when you aren't using a tee connector but must pass through a thimble. Simply slide the mortar collar over the liner and bend the liner at the thimble. These collars are available in stainless steel and aluminum.

#### **Mortar Collar**

Stainless Steel



#### **Mortar Collar** Aluminum

3" dia.	4" dia.	5" dia.	5.5" dia.	6" dia.	7" dia.	8" dia.	9" dia.	10" dia.
\$14.99	\$16.59	\$18.31	\$18.30	\$18.30	\$20.00	\$21.59	\$21.66	\$24.95









#### SMARTFLEX SLIP CONNECTORS

SmartFlex Slip Connectors for rigid pipe allow for 2" - 10" of adjustment when connecting a pipe to a chimney support box. These connectors are available in 304 and 316 stainless steel.

#### **Slip Connector**

304 Stainless Steel

6" dia.	7" dia.	8" dia.	9" dia.	10" dia.
\$40.38	\$47.03	\$50.47	\$63.71	\$72.25
NC6SLIPR	NC7SLIPR	NC8SLIPR	NC9SLIPR	NC10SLIPR

#### Slip Connector

316 Stainless Steel

4" dia.	5" dia.	6" dia.	7" dia.	8" dia.	9" dia.
\$46.03	\$69.22	\$70.96	\$81.47	\$91.95	\$115.09
NC4SLIPL	NC5SLIPL	NC6SLIPL	NC7SLIPL	NC8SLIPL	NC9SLIPL



4" dia.

#### **SMARTFLEX ROUND COUPLERS - FEMALE/MALE**

Our Female/Male connecting SmartFlex Round Couplers are made with high-quality, 24 gauge, 316 stainless steel. These couplers come in ID measurements, and are fabricated without clamps. This product is also available with "EZ" band clamps on both the female and male ends.

#### Round Coupler, Female/Male

"EZ" Band Clamps

5" dia.

\$23.48 NC3CEZL	\$28.47 NC4CEZL	•	1.87 5CEZL	\$33.51 NC5.5CEZL	\$33.51 NC6CEZL
7" dia.	8" dia.	9" dia.	10" dia.	11" dia.	12" dia.
\$38.61 NC7CEZL	\$43.73 NC8CEZL	\$47.02 NC9CEZL	\$52.00 NC10CEZL	\$59.00 NC11CEZL	\$63.98 NC12CEZL





3" dia.

#### Round Coupler, Female/Male

6" dia.

3" dia.	4" dia.	5" (	dia.	5.5" dia.	6" dia.
\$20.20	\$21.82	•	1.83	\$25.15	\$25.15
NC3CL	NC4CL		5CL	NC5.5CL	NC6CL
7" dia.	8" dia.	9" dia.	10" dia.	11" dia.	12" dia.
\$26.82	\$28.52	\$35.32	\$40.36	\$43.71	\$45.41
NC7CL	NC8CL	NC9CL	NC10CL	NC11CL	NC12CL





5.5" dia.







#### **SMARTFLEX ROUND COUPLERS - MALE/MALE**

These Male/Male connecting SmartFlex Round Couplers are made with high-quality, 24 gauge, 316 stainless steel. Our couplers come in ID measurements, with available aluminum options.

#### Round Coupler, Male/Male

Stainless Steel

3" dia.	4" dia.	5" dia.	5.5" dia.	6" dia.	7" dia.	8" dia.	9" dia.	10" dia.
\$20.20	\$21.82	\$21.83	\$25.15	\$25.15	\$26.82	\$28.52	\$35.32	\$40.36
NC3MMCL	NC4MMCL	NC5MMCL	NC5.5MMCL	NC6MMCL	NC7MMCL	NC8MMCL	NC9MMCL	NC10MMCL

#### Round Coupler, Male/Male

Aluminum

3" dia.	4" dia.	5" dia.	5.5" dia.	6" dia.	7" dia.	8" dia.
\$9.62	\$9.95	\$14.96	\$11.68	\$12.59	\$13.15	\$14.53
NC3CAL	NC4CAL	NC5CAL	NC5.5CAL	NC6CAL	NC7CAL	NC8CAL



#### **SMARTFLEX ELBOWS**

SmartFlex Elbows are constructed of high quality stainless steel, and provide an unsurpassed fit. They are designed as adjustable or fixed components, and are available in 3" - 8" diameters. These elbows are used for rigid pipe or outside diameter (OD)/inside diameter (ID) flex pipe in a multitude of degrees, call when ordering any sizes not listed below.

#### Adjustable Elbow

316 Stainless Steel, ID Flex Pipe





90 degree, 31

6	SS	

	5" dia.	6" dia.	7" dia.	8" dia.
<b>45</b> Degree	\$54.57	\$63.38	\$68.58	\$73.84
	NC545FLEXSSL	NC645FLEXSSL	NC745FLEXSSL	NC845FLEXSSL
<b>90</b> Degree	\$66.92	\$73.87	\$79.08	\$86.39
	NC590FLEXSSL	NC690FLEXSSL	NC790FLEXSSL	NC890FLEXSSL



15 degree, 304 SS



45 degree, 304 SS







90 degree, 304 SS

#### **Fixed Elbow** 304 Stainless Steel, Rigid & OD Flex Pipe

	6" dia.	7" dia.	8" dia.
15 Degree	\$42.29	\$47.56	\$54.57
	NC615\$\$F	NC715SSF	NC815SSF
<b>30</b> Degree	\$42.29	\$47.56	\$52.90
	NC630SSF	NC730SSF	NC830SSF
<b>45</b> Degree	\$42.29	\$47.56	\$52.90
	NC645SSF	NC745SSF	NC845SSF
<b>90</b> Degree	\$47.53	\$50.97	\$56.42
	NC690SSF	NC790SSF	NC890SSF
<b>90</b> Degree, Adj.	\$63.26	\$65.01	\$77.30
	NC690SS	NC790SS	NC890SS











4" dia.

NC8NC

#### **SMARTFLEX INSERT BOOTS**

These SmartFlex Insert Boots are 24 gauge, 304 stainless steel, and designed to attach rigid pipe or flexible liner with a coupler to the exhaust vents of most inserts. These insert boots come with a variety of opening sizes, and measure 10" W x 16" L x 4" H.

6" dia.	7" dia.	8" dia.
\$122.47	\$117.90	\$132.98
NCSS6B	NCSS7B	NCSS8B
<b>Small Oval Boo</b> (Fits 8" Liner ovalized		rge Oval Boot Liner ovalized to 5")
\$143.00 NCSSSO		\$148.02 NCSSLO

#### **SMARTFLEX NOSE CONES**

SmartFlex Nose Cones are made with stainless steel and designed to fit the ID of SmartFlex liners. These nose cones help on installations when a liner is being pulled down through the chimney!

\$45.32 NC3NC	\$48.69 NC4NC		0.31 :5NC N	\$52.10 NC5.5NC	\$50.47 NC6NC
7" dia.	8" dia.	9" dia.	10" dia.	11" dia.	12" dia.
\$55.38	\$57.13	\$58.93	\$72.21	\$77.40	\$82.29

NC9NC

NC10NC

5" dia.

5.5" dia.

**NC11NC** 





3" dia.

NC7NC

#### **SMARTFLEX UNIVERSAL TAKE-OFFS**

6" dia.

NC12NC

The SmartFlex Universal Take-Offs act like tee snouts, and have a female take-off intended for category I gas applications. These take-offs each measure 10  $\frac{1}{2}$ " long.

3" dia.	4" dia.	5" dia.	6" dia.	7" dia.	8" dia.
\$40.34	\$43.84	\$45.45	\$48.67	\$65.60	\$67.33
NC3UTOL	NC4UTOL	NC5UTOL	NC6UTOL	NC7UTOL	NC8UTOL









#### **SMARTFLEX RAIN CAPS**

SmartFlex Rain Caps are made with 304 stainless steel, and help keep debris, rain, and animals out of your chimney while allowing for optimal draft. These rain caps are quick and easy to install!

#### For Pre-Insulated Liner, add 1" to the diameter.

#### Rain Cap - Rigid Pipe

6" dia.	7" dia.	8" dia.	9" dia.	10" dia.
\$53.69	\$62.10	\$65.64	\$67.00	\$94.30
NC6RC	NC7RC	NC8RC	NC9RC	NC10RC



#### Rain Cap - "EZ" Top Plate

3" dia.	4" dia.	4" dia.		6" dia.	7" dia.	8" dia.	9" dia.	10" dia.	
\$45.47	\$45.47	\$50.40	\$53.69	\$53.69	\$62.10	\$65.64	\$62.22	\$110.58	
NC3TKRC	NC4TKRC	NC5TKRC	NC5.5TKRC	NC6TKRC	NC7TKRC	NC8TKRC	NC9TKRC	NC10TKRC	



#### **SMARTFLEX TOP CLAMPS**

These SmartFlex Top Clamps add extra support when securing the flue pipe to the top plate.

3" dia.	4" dia.	5" dia.	5.5" dia.	6" dia.
1	T	\$18.39 NC5TC	\$18.50 NC5.5TC	\$18.50 NC6TC

7" dia.	8" dia.	9" dia.	10" dia.	11" dia.	12" dia.
\$18.52	\$20.93	\$23.49	\$26.06	\$29.39	\$33.58
NC7TC	NC8TC	NC9TC	NC10TC	NC11TC	NC12TC











For Pre-Insulated Liner, add 1" to the diameter.

#### **SMARTFLEX TOP PLATES**

SmartFlex Top Plates are made with 18 gauge, 304 stainless steel which adds extra support when securing the flue pipe. They are available in measurements of 13" x 13" and 18" x 18". These Top Plates also come available with an "EZ" band clamp, which are made with 24 gauge, 304 stainless steel.

The "EZ" Flue Fit Top Plate features an "EZ" band connection, constructed with 24 gauge, 304 stainless steel, and fit to three different size flues: 9" x 9", 9" x 13", and 13" x 13".

Additional diameters for these products are available, check our website for more details!

#### **Top Plate**

Standard

	3" dia.	4" dia.	5" dia.	5.5" dia.	6" dia.	7" dia.	8" dia.	9" dia.	10" dia.	11" dia.
13" x 13"				\$29.35 NC5.5TP						

#### **Top Plate** "EZ" Band Clamp



	3" dia.	4" dia.	5" dia.	5.5" dia.	6" dia.
13" x 13"	\$38.65 NC3TPEZ	\$38.65 NC4TPEZ	\$38.65 NC5TPEZ	\$38.65 NC5.5TPEZ	\$38.65 NC6TPEZ
	7" dia.	8" dia.	9" dia.	10" dia.	
13" x 13"	\$38.65 NC7TPE7	\$38.65 NC8TPF7	\$43.79 NC9TPE7	\$43.97 NC10TPF7	

	9" dia.	10" dia.	11" dia.	12" dia.
18" x 18"	\$65.39	\$65.39	\$65.39	\$65.39
	NC9TPEZ1818	NC10TPEZ1818	NC11TPEZ1818	NC12TPEZ1818

#### **Top Plate** "EZ" Flue Fit

	5" dia.	5.5" dia.	6" dia.
9" x 9"	\$57.04	\$57.04	\$57.04
	NC5TPEZFF99	NC5.5TPEZFF99	NC6TPEZFF99
9" x 13"	\$62.17	\$62.17	\$62.17
	NC5TPEZFF913	NC5.5TPEZFF913	NC6TPEZFF913
13" x 13"	\$65.77	\$65.77	\$65.77
	NC5TPEZFF	NC5.5TPEZFF	NC6TPEZFF













#### **SMARTFLEX STORM COLLARS**

SmartFlex Storm Collars protect against rain, snow and debris. They are adjustable for various roof pitches and install with sheet metal screws.

3" dia.	4" dia.	5" dia.	5.5" dia.	6" dia.	7" dia.
\$22.70	\$22.63	\$23.52	\$25.18	\$25.18	\$26.90
NC3SC	NC4SC	NC5SC	NC5.5SC	NC6SC	NC7SC

8" dia.	9" dia.	10" dia.	11" dia.	12" dia.	13" dia.	14" dia.
\$29.41	\$31.88	\$45.39	\$51.99	\$53.79	\$55.43	\$63.87
NC8SC	NC9SC	NC10SC	NC11SC	NC12SC	NC13SC	NC14SC

#### SMARTFLEX REDUCER-INCREASERS

These SmartFlex Reducer-Increasers are made with 304 stainless steel, and are not crimped - allowing you to choose which end needs crimping for your application.

Reducer-increasers made with 316 stainless steel and three piece tapered design are also available. Call for ordering!



Plug



Three Piece Tapered

#### Product Numbers Below are for Plug Style.

4" - 3" dia.	5" - 3" dia.	5" - 4" dia.	6" - 3" dia.	6" - 4" dia.	6" - 5" dia.	7" - 3" dia.	7" - 4" dia.	7" - 5" dia.
\$31.88	\$40.31	\$40.31	\$38.62	\$37.84	\$40.31	\$38.62	\$38.57	\$42.00
NC43R/IP	NC53R/IP	NC54R/IP	NC63R/IP	NC64R/IP	NC65R/IP	NC73R/IP	NC74R/IP	NC75R/IP

7" - 6" dia.	8" - 6" dia.	8" - 7" dia.	9" - 7" dia.	9" - 8" dia.	10" - 8" dia.	10" - 9" dia.
\$43.63	\$43.63	\$41.92	\$47.06	\$45.42	\$53.65	\$53.65 NC109R/IP
NC76R/IP	NC86R/IP	NC87R/IP	NC97R/IP	NC98R/IP	NC108R/IP	N



### CHIMNEY LINERS & PIPES \\\



#### **SMARTFLEX TEES**

The SmartFlex Swivel Top Tee has a top liner connection, which spins 360° to allow for easy thimble and tee body alignment during liner installation. The advantage of the swivel feature is that you can spin the tee body from the thimble without having to turn the entire liner from the top of the chimney, saving you valuable time. The Swivel Top Tee comes in 24 gauge, 316 and 304 stainless steel options.



#### Swivel Top Tee

316 Stainless Steel

4" dia.	5" dia.	5.5" dia.	6" dia.	7" dia.	8" dia.
\$92.57	\$95.60	\$102.83	\$97.37	\$114.37	\$121.07
NC4FLEXTLST	NC5FLEXTLST	NC5.5FLEXTLST	NC6FLEXTLST	NC7FLEXTLST	NC8FLEXTLST



The Double Take-Off Swivel Tee is made with 24 gauge, 316 stainless steel and designed with two take-offs, giving it the capability to spin 360°. This tee features a standard, 2" between take-offs, and comes with an "EZ" band connection.

#### **Double Take-Off Swivel Tee**

316 Stainless Steel

	5" dia.	5.5" dia.	6" dia.	7" dia.	8" dia.
<b>3"</b> take-offs	\$134.12	\$141.32	\$141.32	\$174.86	\$208.46
	NC5FLEXTLST/3	NC5.5FLEXTLST/3	NC6FLEXTLST/3	NC7FLEXTLST/3	NC8FLEXTLST/3
<b>4"</b> take-offs	\$137.31	\$157.24	\$144.19	\$177.40	\$210.94
	NC5FLEXTLST/4	NC5.5FLEXTLST/4	NC6FLEXTLST/4	NC7FLEXTLST/4	NC8FLEXTLST/4



These SmartFlex Two Part Tees are available in 316 or 304 stainless steel, and for use with flex liner (316), or rigid pipe and OD liner (304). The "EZ" band clamp ensures these tees maintain mechanical integrity in extreme heat conditions.

#### Two Part Tee - 316

for Flex Liner

3" dia.	4" dia.	5" dia.	5.5" dia.	6" dia.
\$76.83	\$72.21	\$75.71	\$82.48	\$82.48
NC3FLEXTL	NC4FLEXTL	NC5FLEXTL	NC5.5FLEXTL	NC6FLEXTL

7" dia.	8" dia.	9" dia.	10" dia.	11" dia.	12" dia.
\$93.88	\$100.84	\$161.16	\$183.48	\$214.86	\$235.25
NC7FLEXTL	NC8FLEXTL	NC9FLEXTL	NC10FLEXTL	NC11FLEXTL	NC12FLEXTL



#### Two Part Tee - 304

For Rigid Pipe & OD Liner

6" dia.	7" dia.	8" dia.
\$57.25	\$61.32	\$77.94
NC6TEE	NC7TEE	NC8TEE











#### **SMARTFLEX EXTENDED TEE SNOUTS**

This SmartFlex Extended Tee Snout is for use with gas, wood, pellet or oil fueled appliances. It's used to increase reach through masonry at the wall thimble.

	5" dia.	6" dia.	7" dia.	8" dia.
18" length	\$55.46	\$63.89	\$70.65	\$75.56
	NC5T18SL	NC6T18SL	NC7T18SL	NC8T18SL
24" length	\$74.08	\$82.14	\$94.13	\$100.96
	NC5T24SL	NC6T24SL	NC7T24SL	NC8T24SL

#### **SMARTFLEX END CAPS**

The SmartFlex End Cap provides a seamless fit, and is resistant to rust and corrosion. The end cap is available in either 316 or 304 stainless steel.

#### **End Cap**

316 Stainless Steel

. 3	,,,,,,,,,,,,,,,,,,,,,,,,,,,,,,,,,,,,,,,	

3" dia.	4" dia.	5" dia.	5.5" dia.	6" dia.
\$23.54	\$23.52	\$28.50	\$30.16	\$30.16
NC3ECL	NC4ECL	NC5ECL	NC5.5ECL	NC6ECL

7" dia.	8" dia.	9" dia.	10" dia.	11" dia.	12" dia.
\$32.00	\$35.23	\$50.42	\$52.03	\$57.22	\$58.77
NC7ECL	NC8ECL	NC9ECL	NC10ECL	NC11ECL	NC12ECL

#### **End Cap** 304 Stainless Steel

6" dia.	7" dia.	8" dia.
\$16.73	\$19.35	\$20.15
NC6EC	NC7EC	NC8EC











#### **SMARTFLEX PRE-INSULATED LINER**

SmartFlex Pre-Insulated liner offers you the choice of stainless steel or aluminum outer protection. The aluminum outer liner provides better flexibility and ease of handling, while the stainless steel outer liner offers improved durability. Both are manufactured using the highest quality, 316 stainless steel inner liner and 1/2" insulation wrap. This convenient liner will save you time on installations and is available per foot.

Add 1" to diameter when ordering SmartFlex Top Plates and Rain Caps for our Pre-Insulated Liner! Pre-insulated liner kits are available, call for pricing.

#### Stainless Steel Outer

(per foot)

3" dia.	4" dia.	5" dia.	5.5" dia.	6" dia.	7" dia.	8" dia.	9" dia.	10" dia.	11" dia.
\$21.69	\$24.82	\$27.92	\$29.11	\$29.48	\$34.86	\$40.18	\$46.45	\$52.68	\$58.91
CBP3ID	CBP4ID	CBP5ID	CBP5.5ID	CBP6ID	CBP7ID	CBP8ID	CBP9ID	CBP10ID	CBP11ID

#### **Aluminum Outer**

(per foot)

3" dia.	4" dia.	5" dia.	5.5" dia.	6" dia.	7" dia.	8" dia.	9" dia.	10" dia.	11" dia.
\$16.78	\$18.32	\$21.43	\$21.77	\$21.92	\$27.71	\$34.32	\$41.72	\$48.77	\$56.18
DBP3ID	DBP4ID	DBP5ID	DBP5.5ID	DBP6ID	DBP7ID	DBP8ID	DBP9ID	DBP10ID	DBP11ID

Pre-Insulated Liner Kits Available! Call For More Details!



#### SMARTFLEX PRE-INSULATED FINISHING RETAINERS

These Finishing Retainers are made from 24 gauge, 304 stainless steel, and used to finish off the end of the liner to protect the insulation from harm. Use the "EZ" band clamp to secure the retainer to the outside of the liner.

3" dia.	4" dia.	5" dia.	5.5" dia.	6" dia.	7" dia.	8" dia.	9" dia.	10" dia.	11" dia.
\$48.84	\$53.67	\$58.85	\$63.97	\$63.97	\$69.10	\$73.82	\$78.91	\$79.03	\$89.16
NC3PIFRL	NC4PIFRL	NC5PIFRL	NC5.5PIFRL	NC6PIFRL	NC7PIFRL	NC8PIFRL	NC9PIFRL	NC10PIFRL	NC11PIFRL











#### SMARTFLEX PRE-INSULATED FINISHING PLUGS

SmartFlex Finishing Plugs are made from 24 gauge, 304 stainless steel. This plug is used to complete the chimney termination of our SmartFlex Pre-Insulated liner. The collar with the band on the outside fits over the outer liner while the smaller collar is designed to accept the inner liner. To finish the installation, you can purchase a Top Kit Rain Cap which easily connects to the smaller collar with the same "EZ" band clamp connection.

3" dia.	4" dia.	5" dia.	5.5" dia.	6" dia.	7" dia.	8" dia.	9" dia.	10" dia.	11" dia.
\$55.47	\$60.56	\$65.70	\$70.81	\$70.81	\$75.47	\$81.04	\$85.62	\$90.71	\$95.79
NC3PIFP	NC4PIFP	NC5PIFP	NC5.5PIFP	NC6PIFP	NC7PIFP	NC8PIFP	NC9PIFP	NC10PIFP	NC11PIFP

#### **SMARTFLEX PRE-INSULATED STOVE ADAPTERS**

The SmartFlex Pre-Insulated Stove Adapter is made from 24 gauge, 304 stainless steel and used to connect our SmartFlex Pre-Insulated liner to your wood stove or insert. The Pre-Insulated liner fits fully into the large end of the adapter and the "EZ" band clamp secures the liner in place. The small collar end is crimped to fit inside the appliance's stove collar.



3" dia.	4" dia.	5" dia.	5.5" dia.	6" dia.	7" dia.	8" dia.	9" dia.	10" dia.	11" dia.
\$45.37	\$50.56	\$55.40	\$60.55	\$60.55	\$65.69	\$70.83	\$75.50	\$80.89	\$84.22
NC3PISA	NC4PISA	NC5PISA	NC5.5PISA	NC6PISA	NC7PISA	NC8PISA	NC9PISA	NC10PISA	NC11PISA



#### **SMARTFLEX PRE-INSULATED COUPLERS**

This Pre-Insulated Coupler is made of 24 gauge, 316 stainless steel and is used to join two pieces of our SmartFlex Pre-Insulated Liner together. The "EZ" band clamps on both the female and male ends of the coupler are designed to provide a dripless, secure connection at all times.

3" dia.	<b>4</b> " dia.	5" dia.	5.5" dia.	6" dia.	7" dia.	8" dia.	9" dia.	10" dia.	11" dia.
\$45.47 NC3PICI	T	1	\$50.51 NC5.5PICL	T	1	1	1	1	1







#### SMARTFLEX CO-LINEAR KITS

These SmartFlex Co-Linear Kits are direct vent kits designed for upgrading ventilation for your gas fueled, co-linear appliances. They can also be used for wood pellet inserts that require an air intake. These kits allow the choice of: low profile co-linear cap and flashing, or high wind co-linear cap and flashing.

The high wind co-linear cap is made with 24 gauge, 304 stainless steel, and is ideal for applications where wind is preventing proper system ventilation. These kits come with aluminum intakes and stainless steel exhausts measuring 3" / 3" and 3" / 4". The flashing included with these kits measures 13" x 13", with optional 18" x 18" if required.

Each kit option includes: aluminum and stainless steel liners, co-linear cap, and "EZ" band clamp to connect the liners to the cap - eliminating the need for screws and rivets.

The Low Profile Co-Linear Kits comes with a lifetime warranty for residential use, a 25-year warranty for commercial use (on all stainless steel parts), and a 25-year warranty for the aluminum air intake liners. The High Wind Co-Linear Kit comes with a transferable, lifetime warranty.

All warranties valid only if kits are installed/maintained by a chimney professional.



Low Profile Co-Linear Kits Stainless Steel

Intake 3"/ Exhaust 3" Intake 3"/ Exhaust 4"

25' Kit	\$398.47 33DV\$\$BC25	\$405.95 34DVSSBC25
35' Kit	\$479.93 33DVSSBC35	\$486.81 34DVSSBC35



**High Wind Co-Linear Kits** Stainless Steel

Intake 3"/ Exhaust 3" Intake 3"/ Exhaust 4"

25' Kit	\$426.75 33DV\$RFC25	\$434.75 34DVSRFC25
35' Kit	\$513.99 33DVSRFC35	\$521.36 34DVSRFC35



Low Profile Co-Linear Kits **Aluminum** 

#### Intake 3"/ Exhaust 3" Intake 3"/ Exhaust 4"

25' Kit	\$249.94 33DVASBC25	\$258.90 34DVASBC25
35' Kit	\$271.13 33DVASBC35	\$282.20 34DVASBC35



**High Wind Co-Linear Kits** Aluminum

#### Intake 3"/ Exhaust 3" Intake 3"/ Exhaust 4"

25' Kit	\$267.63 33DVARFC25	\$277.27 34DVARFC25
35' Kit	\$288.51 33DVARFC35	\$300.29 34DVARFC35









#### **SMARTFLEX CO-LINEAR CAPS**

Sleek and unique, the SmartFlex Co-Linear Caps are manufactured using the highest quality, MIL certified, 24 gauge, 304 stainless steel. They are also available in commercial grade aluminum. These caps come with a 3" air intake, and 3" or 4" exhaust making them ideal for ventilating gas fueled appliances. Each of these cap options come standard with 13" x 13" flashing (18" x 18"

flashing available), choice of stainless steel or aluminum construction, and a fifteen-year warranty for aluminum.

Choose between the stainless steel or aluminum Low Profile Co-Linear Caps for regular use, or the stainless steel High Wind Co-Linear Cap for windy conditions.

#### **Low Profile Co-Linear Cap**

Stainless Steel

	Intake 3"/ Exhaust 3"	Intake 3"/ Exhaust 4"
13" x 13"	\$195.41 33SBCSS1313	\$182.54 34SBCSS1313
18" x 18"	\$198.07 33\$BC\$\$1818	\$198.07 34SBCSS1818



#### Low Profile Co-Linear Cap

Aluminum

	Intake 3"/ Exhaust 3"	Intake 3"/ Exhaust 4"
13" x 13"	\$107.47 33SBCAL1313	\$107.47 34SBCAL1313
18" x 18"	\$110.60 33SBCAL1818	\$83.92 34SBCAL1818



#### **High Wind Co-Linear Cap**

Stainless Steel

	Intake 3"/ Exhaust 3"	Intake 3"/ Exhaust 4"
13.5" dia.	\$211.62 33RFC13.5	\$201.56 34RFC13.5
15.5" dia.	\$227.37 33RFC15.5	\$216.57 34RFC15.5
18.5" dia.	\$241.15 33RFC18.5	\$229.68 34RFC18.5









#### **SMARTFLEX ALUMINUM LINER**



This SmartFlex Aluminum Liner can be used to vent low-efficiency, category 1 gas appliances with an Annual Fuel Utilization Efficiency (AFUE) rating of 83% or lower. By relining the chimney with this aluminum liner, you can reduce condensation problems, and improve the performance of gas fueled

appliances. SmartFlex Aluminum liner is UL listed to UL441, ULC-S635 and comes with a fifteen-year transferable warranty, valid only if installed/maintained by a chimney professional.

Use SmartFlex Aluminum Liner for gas fueled appliances, and water heater ventilation!

#### Aluminum Collars & Connectors Available on pages 9 - 11

	3" dia.	4" dia.	5" dia.	5.5" dia.	6" dia.	7" dia.	8" dia.
25' length	\$69.28	\$75.52	\$93.67	\$107.08	\$112.44	\$131.14	\$149.89
	DB325	DB425	DB525	DB5.525	DB625	DB725	DB825
<b>35'</b> length	\$97.03	\$104.92	\$131.14	\$149.89	\$157.56	\$183.62	\$209.85
	DB335	DB435	DB535	DB5.535	DB635	DB735	DB835
<b>50'</b> length	\$138.61	\$151.05	\$187.36	\$214.13	\$224.84	\$262.33	\$299.76
	DB350	DB450	DB550	DB5.550	DB650	DB750	DB850

#### **SMARTFLEX ALUMINUM LINER KITS**



The SmartFlex Aluminum Liner Kits include all the benefits and applications of our aluminum liner, in the form of a convenient kit packaged to complete any gas appliance installation job. These kits include: UL listed and tested aluminum liner, aluminum mortar collar, aluminum top plate, aluminum cap and

installation instructions. All SmartFlex Aluminum Liner Kits have a fifteenyear warranty, valid only if installed/ maintained by a chimney professional.

Use SmartFlex Aluminum Liner Kits for gas fueled appliances, and water heater ventilation!

	3" dia.	4" dia.	5" dia.	5.5" dia.	6" dia.	7" dia.	8" dia.
25' length	\$101.44	\$108.80	\$158.75	\$172.57	\$185.40	\$224.88	\$258.14
	DB325KIT	DB425KIT	DB525KIT	DB5.525KIT	DB625KIT	DB725KIT	DB825KIT
35' length	\$133.11	\$133.11	\$187.01	\$206.37	\$207.71	\$278.43	\$325.53
	DB335KIT	DB435KIT	DB535KIT	DB5.535KIT	DB635KIT	DB735KIT	DB835KIT
10' extension	\$38.52	\$45.43	\$57.58	\$63.06	\$66.36	\$73.42	\$83.94
	DB310EXT	DB410EXT	DB510EXT	DB5.510EXT	DB610EXT	DB710EXT	DB810EXT










#### **VENTINOX OVALIZING CHART**





#### **Diameters of Round Ventinox Liner DESIRED DIAMETER**

		4"	5"	6"	7"	8"	9"	10"	11"	12"
STARTING DIAMETER	5"	5.7	5							
	6"	7.7	7.0	6						
	7"	9.3	8.8	8.3	7					
	8"	10.5	10.3	9.5	9.0	8				
	9"	12.5	12.0	11.8	10.8	10.0	9			
	10"	13.8	13.3	13.0	12.5	12.0	11.5	11		
	11"	15.3	14.8	14.3	13.6	12.8	12.0	11.5	11	
	12"	16.5	16.2	15.5	15.5	15.0	14.5	14.0	13.0	12

#### Determine dimensions of ovalized liner:

- 1. Locate starting diameter of round liner in first column
- 2. Locate desired diameter of round liner in first row
- 3. Follow starting column across and starting row down to intersecting square
- 4. Dimensions of ovalized liner will be desired diameter x size found in intersecting square

Example: The dimension of a 6" liner ovalized down to 4" = 4" x 7.7"





### CHIMNEY LINERS & PIPES \\



#### **VENTINOX VFT LINER**

Ventinox VFT Liner is the only flexible liner that features a continuously welded seam which makes it air-tight, and leak-proof. The continuous welded seam adds superior strength, and produces a 20% stronger liner than leading competition, while still allowing for excellent flexibility. This liner is made of 316 titanium stainless steel allowing this liner to be used for all fuel types. Ventinox VFT Liner is UL tested and listed for UL 1777, ULC-\$635, ULC-\$640 and carries a lifetime warranty (ten-year warranty for coal).

10" - 12" liner sold in 5' increments only, maximum length between couplers is 20'. All other sizes are cut to order per foot.

Coils of 100' or more are eligible for a 10% discount, call for ordering!

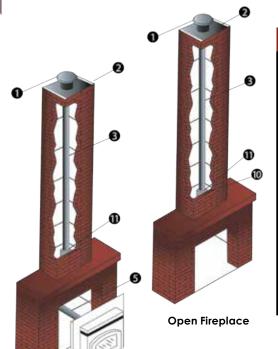
Ovalizing available, \$2.00 per foot.

See Ordering Terms and Conditions for details.

Additional product information and technical specifications available on our website!



**EXCLUSIVE DISTRIBUTOR** 



1 RAIN	N CAP W/STORM COLLAR
2 TOP	COVER PLATE
3 FLEX	( LENGTH
4 TEE	AND REMOVABLE SNOUT
5 SLEE	:VE
6 FASI	NSEAL WALL THIMBLE OR DURAFLEX WALL THIMBLE
7 RIGI	ID TYPE B GAS VENT OR RIGID PIPE LENGTH
8 ADJ	USTABLE ELBOW
9 FASI	NSEAL UNIVERSAL APPLIANCE ADAPTER OR DURAFLEX APPLIANCE ADAPTER
10 BOT	TOM PLATE W/COLLAR
11 PRO	FOIL W/PROMESH OR THERMIX

Fireplace Insert

	3" dia.	4" dia.	5" dia.	5.5" dia.	6" dia.	7" dia.	8" dia.	9" dia.	10" dia.	11" dia.	12" dia.
Per Foot	•	•	•	\$24.01 323155	•	•	•	•	•	•	•

Special 10% discount on bulk coil orders of 100' or more!









#### **VENTINOX/DURAFLEX OFFSET ADAPTER**

The Offset Slide Adapter provides front-to-back adjustment from 0" - 5" and is made of 304 stainless steel. It includes a little door in the front and back for easy cleaning access. The top round collar accepts Ventinox Liner.

6" dia.	8" dia.
\$206.91	\$207.22
322406	322408



#### **VENTINOX/DURAFLEX ROUND INSERT BOOTS**



The Round Insert Boots are made with 11 gauge, carbon steel and provide a 20° angle for Ventinox Liner adjustment. Attach the insert to liner with bolts, or by tapping and screwing. The inside base dimensions for this product are  $8 \frac{1}{2}$ " x 16", outside base dimensions are  $10 \frac{1}{4}$ " x 18", with boot height of 4 %".

6" dia.	8" dia.
\$204.78	\$217.86
322606	322608

#### VENTINOX/DURAFLEX ADJUSTABLE OVAL INSERT BOOTS

The Adjustable Oval Insert Boot is made with 11 gauge, carbon steel. It is used to connect inserts with rectangular flue outlets up to 6" x 16 ½" with oval flex connectors. The two-piece design allows adjustment to either a 30° offset with a height of 5 1/4", or nearly straight up with a 4 1/2" height. The inside dimension is 5 1/4" x 16  $\frac{1}{2}$ ", and the outside dimension is 7" x 19". This item also includes a draw-down kit.

\$220.41 8" Ovalized Adjustable Oval Insert Boot 322708













#### **VENTINOX/DURAFLEX SLEEVES**

Use this Sleeve, made with 316 titanium stainless steel, to join Ventinox Liner to an appliance flue collar. Just slide the liner into the flared end and tighten the locking band to hold it secure. This Sleeve can also be used with other adapters designed to accept a rigid pipe.

3" dia.	4" dia.	5" dia.	5.5" dia.	6" dia.	7" dia.	8" dia.	9" dia.	10" dia.	11" dia.	12" dia.
\$40.79	\$48.03	\$50.88	\$47.00	1	\$55.65	\$57.86	\$64.91	\$73.86	\$106.57	\$83.67
323503	323504	323505	323555		323507	323508	323509	323510	323511	323512

#### VENTINOX/DURAFLEX COUPLERS

This Coupler is made with 316 titanium stainless steel, and is designed to connect two pieces of appropriately sized Ventinox Liner. It provides a drip-free connection between two sections of liner and requires no pop rivets when installing.



3" dia.	4" dia.	5" dia.	5.5" dia.	6" dia.	7" dia.	8" dia.	9" dia.	10" dia.	11" dia.	12" dia.
\$55.33 323403	1	1	\$109.99 323455	\$94.26 323406	\$148.57 323407	1	\$66.09 323409	T		\$113.38 323412



#### VENTINOX/DURAFLEX ELBOWS

These 45° and 90° Adjustable Elbows for Ventinox Liner are constructed with 22 gauge, stainless steel. Both elbows adjust from either a straight connection or up to 45°/90°. The Ventinox Liner slips into the flared end, then is secured with attached locking band.

	3" dia.	4" dia.	5" dia.	5.5" dia.	6" dia.	7" dia.	8" dia.	9" dia.	10" dia.	11" dia.	12" dia.
<b>45</b> degrees	\$70.70 323703	\$68.72 323704	\$78.81 323705	\$122.95 323755	\$88.32 323706	1	\$95.45 323708	1	\$102.97 323710	\$110.99 323711	\$115.16 323712
<b>90</b> degrees	\$83.40 323603	\$90.26 323604	\$95.52 323605	\$103.42 323655	\$99.34 323606	•	•	•	\$131.55 323610	\$145.78 323611	\$172.24 323612











# VENTINOX/DURAFLEX RAIN CAPS

These Rain Caps come included with a storm collar, and easily install by tightening the locking band. Bird Screens are sold separately, and fit into the cap, securing itself with tabs. The screen openings measure 1 1/2" diagonally.



# **Rain Caps**

3" dia	. 4" dia.	5" dia.	5.5" dia.	6" dia.	7" dia.	8" dia.	9" dia.	10" dia.	11" dia.	12" dia.
\$82.22 32130	*	\$94.10 321305	1	\$98.73 321306		\$106.27 321308	\$122.51 321309	\$128.34 321310	\$141.60 321311	\$151.47 321312

#### Bird Screen

(Measurements Correspond with Rain Cap Sizing)

3"	4"	5"	5.5"	6"	7"	8"	9"	10"	11"	12"
\$27.50 321703	•	\$39.73 321705	\$36.73 321755	\$39.73 321706	•	•	•	\$69.26 321710	•	\$79.52 321712



# VENTINOX/DURAFLEX STORM COLLARS

The Storm Collar for Ventinox Liner tightens to the liner with a locking band, and fits over the raised lip on the top plate. When installing, run a bead of silicone ground the base for added water protection. Although this product comes included with the Rain Cap for Ventinox Liner, one will need to be ordered if you are using a different brand or type of rain cap.

3" dia.	4" dia.	5" dia.	5.5" dia.	6" dia.	7" dia.	8" dia.	9" dia.	10" dia.	11" dia.	12" dia.
\$60.99 321103	\$69.24 321104	\$63.32 321105	\$77.04 321155	\$86.16 321106	1	T	1	\$96.16 321110	1	\$109.61 321112

# **VENTINOX UNIVERSAL TAKE-OFFS**



Because of its unique, continuous welded seam, Ventinox VFT Liner is one of the few liner systems in the world that offers the ability to install these Universal Take-Offs directly to the body of the liner. When you drill into Ventinox Liner with a hole saw, we recommend in reverse, it provides a clean cut with no unraveling, allowing the Universal Take-Off to act as a tee snout. The liner must be a minimum of 1" larger

in diameter than the take-off. Use this product for Category I, liquid propane or natural gas appliance venting only.

The Universal Take-Offs are 9" long, constructed of AL29-4C stainless steel. and come with an adjustable band. Remember to apply high-temperature silicone (742907) where the take-off meets the liner!

3"	4"	5"	6"
\$105.06	\$92.08	\$60.12	\$74.38
300803	300804	300805	300806



800.722.7230 | ONLINE ORDERING LINDEMANNSUPPLY.COM









These Ventinox/DuraFlex Tees can be used to transition between liner and connector pipe at the wall thimble, or the rear flue outlet of an appliance. Featuring a 8" long, removable tee snout designed with internal draw bands, allowing for easier, through the wall thimble installations.





	3" dia.	4" dia.	5" dia.	5.5" dia.	6" dia.	7" dia.	8" dia.	9" dia.	10" dia.	11" dia.	12" dia.
	\$93.73	\$95.71	\$129.71	\$133.77	\$137.11	\$144.31	\$171.56	\$262.60	\$299.11	\$306.49	\$352.13
	323203	323204	323205	323255	323206	323207	323208	323209	323210	323211	323212
			THE PERSON NAMED IN								
н											



# **VENTINOX/DURAFLEX OVAL TEES**

These Oval Tees are made with 316 stainless steel, and allow for easy, secure liner installation by using pop rivets. The round takeoff is 2" long, crimped, and welded for added strength. This Oval Tee comes included with a tee cover.

6" - 7" Tees have a 6" dia. take-off 8" - 10" Tees have an 8" dia. take-off

6"	7"	8"	10"
\$184.97	\$138.06	\$138.01	\$145.04
322206	322207	322208	322210

# **VENTINOX/DURAFLEX TEE CAPS**

Tee Caps are designed with a locking band, and are made with 316 stainless steel. Easily slide this product over the bottom of a tee and tighten!



3" dia.	4" dia.	5" dia.	5.5" dia.	6" dia.	7" dia.	8" dia.	9" dia.	10" dia.	11" dia.	12" dia.
•	•	•	\$57.77	•	•	•	•	•	•	•
323303	323304	323305	323355	323306	323307	323308	323309	323310	323311	323312











# **VENTINOX/DURAFLEX LONG TEE SNOUTS**


These Long Tee Snouts are ideal for thick masonry foundations that require increased reach through the wall thimble. These snouts measure 18" long, and can replace the standard 8" snout.



3" dia.	4" dia.	5" dia.	6" dia.	7" dia.	8" dia.	9" dia.	10" dia.	11" dia.	12" dia.
\$68.60	\$74.98	\$86.06	\$136.84		\$107.64	\$120.99	\$121.87	\$127.83	\$134.67
323213	323214	323215	323216	323217	323218	323219	323220	323221	323222

# **VENTINOX/DURAFLEX TOP COVER PLATES**

Top Cover Plates are designed to fit on the top of the flue or chimney, and prevent rainwater from entering the flue with their raised lip construction. Make sure to use high-temperature, silicone sealant when installing.



	3" dia.	4" dia.	5" dia.	5.5" dia.	6" dia.	7" dia.	8" dia.	9" dia.	10" dia.	11" dia.	12" dia.
8" x 8"	-	-	\$52.08	-	\$52.08	-	-	-	-	-	-
O A G	-	-	321588	-	321688	-	-	-	-	-	-
8" x 13"	-	-	\$52.07	-	\$52.18	-	-	-	-	-	-
0 X 13	-	-	321583	-	321683	-	-	-	-	-	-
16" x 16"	\$71.32	\$68.28	\$68.28	\$68.28	\$67.61	\$65.25	\$66.45	-	-	-	-
10 X 10	321203	321204	321205	321255	321206	321207	321208	-	-	-	-
10" v 10"	_	_	_	-	-	_	_	\$94.86	\$94.73	\$94.64	\$94.64
18" x 18"	-	-	-	-	-	-	-	321209	321210	321211	321212

# **VENTINOX/DURAFLEX INSTALLATION CONES**

Use these Installation Cones when pulling Ventinox Liner down and around bends. It features holes in the top for a knotted rope to pass through.



3" dia.	4" dia.	5" dia.	5.5" dia.	6" dia.	7" dia.	8" dia.	9" dia.	10" dia.	11" dia.	12" dia.
\$108.27	\$99.16	\$156.39	\$147.92	\$159.48	\$166.10	\$173.63	\$160.85	\$187.22	\$190.84	\$194.45
321403	321404	321405	321455	321406	321407	321408	321409	321410	321411	321412







# JEREMIAS CHIMNEY PIPE



- No Heat Bridge & No Hot Spots
- Field Cut To Length
- Best Grades of Stainless Steel: 316L Inner & 304 Outer
- **TIG Welded Seams**
- UL Listed to UL 103 HT & ULC-S604
- For Wood, Coal, Oil & Category I **Gas Appliances**
- Allowable 2" Clearance to Combustibles
- OD 2" Larger Than ID
- Stainless Steel Brackets & Supports
- **Features Twenty-Five Year Warranty**

Jeremias Stainless Steel Chimney Pipe combines premium materials and an installation friendly design to create the highest quality chimney system in the marketplace. The unique pipe construction, and semi-solid insulation create a design which prevents: heat bridges, hot spots, and insulation voids. Jeremias is the only venting in the industry that can be field cut to length to the exact specifications for your installation without voiding UL or warranty!



# Jeremias Chimney Pipe

Stainless Steel

	6" dia.	8" dia.
<b>6"</b> Length	\$63.16 330606	\$87.65 330608
<b>12"</b> Length	\$68.42 331206	\$124.88 331208
<b>18"</b> Length	\$96.49 331806	\$138.60 331808
<b>24"</b> Length	\$138.60 332406	\$183.81 332408
<b>36"</b> Length	\$180.70 333606	\$280.14 333608
<b>48"</b> Length	\$231.58 334806	\$318.75 334808
	6" dia.	8" dia.
Single Wall Adapter - 6" Length	\$35.09 339996	\$46.77 339998















# **JEREMIAS ANCHOR PLATES**

Jeremias Anchor Plates are stainless steel, and connect directly to a masonry fireplace or a factory-built fireplace that's been listed to use with Jeremias.

6" dia.	8" dia.
\$43.84	\$69.09
334506	334508



# JEREMIAS TEES & TEE SUPPORTS



# Tees & Cap

Use these Tees & Caps for through-thewall installations of Jeremias Chimney Pipe. It's stainless steel, one-piece design enhances drafting, and includes an easyto-remove tee cap.

6" dia.	8" dia.
\$275.00	\$375.00
333906	333908

# **Rear Cleanout Tees & Caps**

Use these Rear Cleanout Tees & Caps for through-the-wall installations of Jeremias Chimney Pipe. It's stainless steel, onepiece design enhances drafting, and includes an easy-to-remove tee cap as well as rear clean out access!

6" dia.	8" dia.	
\$458.33	\$490.43	
333916	333918	



# **Tee Supports**

Use these Adjustable Tee Supports for up to 52' of Jeremias Chimney Pipe. These brackets adjust to provide 2" - 6" of clearance to combustibles, and include a length of insulated chimney pipe. The support can be installed either above or below the tee.

6" dia.	6" dia. Extended*	8" dia.
\$201.67	\$145.89	\$245.00
334006	334016	334008



\*Adjustable 2" - 14" from wall



# **JEREMIAS ELBOW KITS**


These Jeremias Elbow Kits are stainless steel, feature locking band design, and are ideal when navigating pipe around obstructions, and offsets. These elbow kits include two (2) elbows and one (1) elbow strap.

	6" dia.	8" dia.
15 Degree	\$320.00 331506	\$380.00 331508
<b>30</b> Degree	\$458.33 333006	\$491.67 333008









# **JEREMIAS WALL THIMBLES**

Jeremias Wall Thimbles allow for safe through-the-wall installation of chimney pipe, and are designed to accommodate walls up to 12" thick. The interior cylinder and trim plate are powder coated black to provide a finished look. These wall thimbles adjust from 7" to 16".

6" dia.	8" dia.
\$125.00 336306	\$151.17 336308



# JEREMIAS CEILING SUPPORTS & TRIM COLLARS

Jeremias Round and Square Ceiling Supports provide support for up to 44' of Jeremias chimney pipe where a through-the-ceiling installation is required, and can be used on flat or sloped ceilings with a adjustable trim plate for various pitches. Round Ceiling Supports are stainless steel, while Square Ceiling Supports feature a powder coated black finish. Finish off the installation with a decorative, high quality finished Trim Collar.

# **Round Ceiling Supports**

6" dia.	8" dia.
\$170.18	\$185.79
331306	331308

# **Square Ceiling Supports**







# **Trim Collars**

	6" dia.	8" dia.
0/12 to 6/12	\$41.23 331606	\$49.77 331608
7/12 to 12/12	\$41.23 336606	\$49.77 336608

# 🖪 800.722.7230 | ONLINE ORDERING LINDEMANNSUPPLY.COM 📵





# JEREMIAS WALL BRACKETS



Use these stainless steel Jeremias Wall Brackets for interior or exterior installations to add support for Jeremias pipe runs! These brackets are designed to provide either 2" - 6" clearance or 2" - 14" to combustible walls.



# **Adjustable Wall Brackets**

Adjusts 2" - 3" from wall

6" dia.	8" dia.
\$68.42	\$59.65
330806	330808


# **Extended Wall Brackets**

Adjusts 2" - 14" from wall

6" dia.	8" dia.
\$122.81	\$122.81
330816	330818

# **JEREMIAS SHIELDS**


The Jeremias Attic Insulation Shield is stainless steel. extends 9" - 16", and is required for installations when Jeremias passes through an attic. It prevents insulation accumulating near the chimney pipe system.



**Attic Insulation Shield** 

6" dia.	8" dia.
\$76.77	\$100.95
336206	336208

The Jeremias Radiation Shield is stainless steel, and required for ceiling/floor penetrations when a ceiling support is not used, but is not required for passing through a roof.



**Radiation Shield** 

6" dia.	8" dia.
\$46.51	\$57.12
337406	337408











# **JEREMIAS FLASHING & STORM COLLARS**



# **Flashing**

	6" dia.	8" dia.
Flat Flashing	\$171.35 330006	\$217.17 330008
0/12 to 6/12	\$139.46 337006	\$189.28 337008
7/12 to 12/12	\$179.32 337106	\$221.15 337108

Jeremias Roof Flashing is stainless steel, comes in a variety of styles to accommodate any roof slope. Jeremias Storm Collars are stainless steel, passes through roof top flashing, and are required with flashing installations.



**Storm Collars** 

<b>6"</b> dia.	<b>8"</b> dia.
\$33.33	\$38.67
338006	338008

# JEREMIAS ROOF BRACKETS

Jeremias Roof Brackets are required when the Jeremias chimney pipe extends out of the roof more than 4', and support up to 12' of chimney pipe. The Telescopic Roof Bracket will extend for varying lengths of Jeremias chimney pipe.



# **Roof Supports**

6" dia.	8" dia.
\$57.02	\$57.02
331906	331908



**Telescopic Roof Brackets** 

6" dia.	8" dia.
\$201.67 332606	\$201.67 332608









# **JEREMIAS CAPS & SCREENS**



The Jeremias Crown Caps terminates the HT Chimney system. They prevent rain from entering the HT Chimney system. The removable top allows access to the chimney system for cleaning and inspection. It comes installed with a spark arrestor.

6" dia.	8" dia.
\$125.44	\$150.88
339906	339908









# DURATECH CHIMNEY PIPES

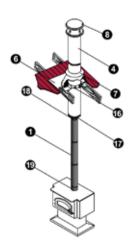
# Refer to our typical Installation drawings to select the appropriate component parts for your installation

- DVL/DuraBlack Chimney Adapter must be used when connecting DVL pipe to a Ceiling Support Box or Finishing Collar. When connecting DuraBlack pipe, a DVL/Durablack Chimney Adapter, Durablack Slip Connector, or Snap-Lock Adapter must be used.
- Wall Thimble must be installed with an appropriate length of chimney pipe for all horizontal through-the-wall installations. To accommodate thicker walls, the telescoping pieces of the Wall Thimble can be separated and a field-fabricated extension may be installed.
- Attic Insulation Shield must be used in all installations that pass through an attic, regardless of whether the attic is insulated or not.
- Firestop Radiation Shield must be used when a chimney passes through a floor or ceiling without a support box.

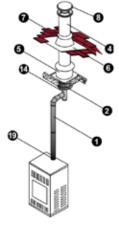
ITEMS IN EACH DIAGRAM			
1	DVL OR DURABLACK	10	ELBOW STRAP
2	CEILING SUPPORT	11	TEE WITH TEE CAP
3	WALL THIMBLE	12	TEE SUPPORT
4	CHIMNEY PIPE	13	CHASE TOP FLASHING
5	ATTIC INSULATION SHIELD	14	BASE TEE/DOUBLE TEE
6	FLASHING	15	ANCHOR PLATE OR ANCHOR PLATE WITH DAMPER
7	STORM COLLAR	16	ROOF SUPPORT
8	CHIMNEY CAP	17	FINISHING COLLAR
9	ELBOW	18	DVL ADAPTER, DURABLACK SLIP CONNECTOR OR SNAP- LOCK ADAPTER
		19	STOVE ADAPTER



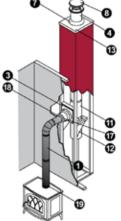
# Typical Installations for 5" - 24" DuraTech



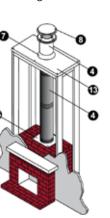




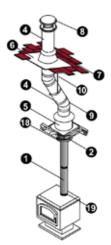
Oil Furnace



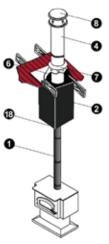
Through-The-Wall



**Fireplace** (New or retrofit)



Attic Offset



Cathedral Ceiling w/ Support Box













DuraTech Chimney Lengths are constructed with a .020" thick, 430 stainless steel inner wall, and .016" stainless steel or .021" galvalume outer wall. DuraTech's inner wall is 25% thicker than leading competitors and is designed for wood, oil, coal or gas fueled appliances. These chimney lengths are designed for normal, continual operating temperatures of 1000° F, but can withstand rigorous, high-temperature fires at one-hour increments reaching 1400° F. These chimney lengths are c-UL-us listed to UL 103 HT and ULC-\$604, and come with a limited lifetime warranty.

DuraTech Chimney Lengths feature a thermal tech blanket insulation, which is encased between its dual walls, optimizing both safety and performance. This insulation keeps the outer wall of the chimney length cool from the high flue gas temperatures, allowing for maximum draft performance.

> Requires 2" clearance to combustibles. Additional product information, technical specifications, and more sizes available on our website!

# **DuraTech Adjustable Pipe**

Stainless Steel

	6" dia.	8" dia.
<b>14" - 21"</b> Length	\$270.81 282106	\$304.66 282108

# **DuraTech Chimney Pipe** Stainless Steel

6" dia. 7" dia. 8" dia. 10" dia. 12" dia. \$79.22 \$169.60 \$128.43 6" Length 280606 280607 280608 \$84.69 \$120.22 \$139.24 9" Length 280906 280907 280908 \$90.16 \$132.05 \$161.19 \$201.52 \$244.66 12" Length 281206 281207 281208 281210 281212 \$122.97 \$149.36 \$175.76 \$373.14 \$306.00 18" Length 281806 281807 281808 281810 281812 \$161.53 \$177.72 \$205.48 \$328.38 \$388.09 24" Length 282406 282407 282408 282410 282412 \$324.86 \$462.72 \$552.29 \$215.36 \$277.33 36" Length 283606 283607 283608 283610 283612 \$277.41 \$314.98 \$369.72 48" Length 284806 284807 284808







# **DURATECH CHIMNEY PIPES**

# **DuraTech Chimney Pipes**

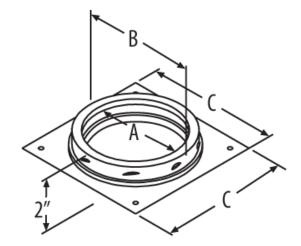
Galvanized

	6" dia.	7" dia.	8" dia.
<b>6"</b> Length	\$61.02	\$118.72	\$70.12
	280616	280617	280618
<b>9"</b> Length	\$75.60	\$163.09	\$88.33
	280916	280917	280918
12" Length	\$89.26	\$103.81	\$106.55
	281216	281217	281218
18" Length	\$388.09	\$179.40	\$133.86
	281816	281817	281818
<b>24"</b> Length	\$140.90	\$177.36	\$170.52
	282416	282417	282418
<b>36"</b> Length	\$184.88	\$248.52	\$245.00
	283616	283617	283618
48" Length	\$228.83	\$285.55	\$281.74
	284816	284817	284818

# **DURATECH ANCHOR PLATES**



DuraTech Anchor Plates connect directly to a masonry fireplace or a factory-built fireplace that's been listed for use with DuraTech. The plate is galvanized and features a stainless steel, DuraTech twist-lock starter piece. Remember to always check local codes for specifications before installing anchor plates for any chimney system.



6" dia.	7" dia.	8" dia.	10" dia.	12" dia.
\$74.67	\$93.79	\$104.72	\$116.43	\$126.88
284506	284507	284508	284510	284512

Looking for Single or Double Wall Stove Pipe? Find these products on pages 66 - 72!

#### **Measuring Guidelines**

SIZE	6"	7"	8"	10"	12"
Α	6"	7''	8"	10"	12"
В	8"	9"	10"	12 1/16"	14 1/16"
С	10"	11"	12"	14"	18"








# **DURATECH CEILING & ROOF SUPPORTS**

These DuraTech Flat & Round Ceiling Support Boxes are designed to provide a positive connection between the support box and DuraTech chimney pipe with a built-in twist-lock feature. Both of these support boxes have the capacity to support up to 60' of chimney pipe. The Flat Ceiling Support Box is unpainted, sits 4" high, and includes a 2" wide trim collar. The Round Ceiling Support Box is painted black, sits 6" high, and requires trim collar purchase.

The Flat Ceiling Support Box may be painted with our Stove Bright, High-Temperature, Stove Paint (406304).



# Measuring Guidelines



ı	FL	AT CEILING	G SUPPORT	ВОХ
~		6"	7"	8"
	Α	7 1/4"	8 1/4"	9 1/4"
	В	9''	11"	11"
	С	12"	13"	14 1/4"



# **Measuring Guidelines**

	ROUND CEILING SUPPORT BOX				
	6"	7"	8"	10"	12"
Α	6 1/4"	7 1/4"	8 1/4"	10 5/6"	12 5/6"
В	9''	11"	11"	14''	16''
С	12"	13"	14"	16"	18"



# Flat Ceiling Support Box

6" dia.	7" dia.	8" dia.
\$122.97	\$237.69	\$127.50
284606	284607	284608

2" Trim Collar included, supports 60'



# **Round Ceiling Support Box**

6" dia.	7" dia.	8" dia.	10" dia.	12" dia.
20.000			\$564.22	
284206	284207	284208	284210	284212

Trim Collar sold separately, supports 60'

# **DURATECH COLLARS**

Finishing Collars with Adapters fit into the female end of DuraTech chimney pipe to provide a decorative black finish. These finishing collars are ideal when used on chimney pipe that is suspended with a roof support system, or on pipe that is passing through a wall thimble.

These Trim Collars for Round Support Boxes conceal the gap between the Round Ceiling Support Box and the ceiling cutout for DuraTech chimney pipe. These collars have either round or square options, and come painted black.







# Trim Collar for Round Support Box

	5" - 6"	/" - 8"	IU" ala.	12" ala.
Round	\$57.34 284216	\$59.17 284217	- -	-
Square	\$54.62 284226	\$55.55 284227	\$56.72 284310	\$61.21 284312










# **DURATECH ADJUSTABLE ROOF SUPPORTS**

The Adjustable Roof Support can adjust to multiple roof pitches, and is designed to support DuraTech chimney pipe when it passes through a roof and extends down from the ceiling. This is the ideal roof support when dealing with cathedral style ceilings, and free-standing appliance installations. It supports up to 45' of chimney pipe above, and as much as 20' of chimney pipe below the support. Trim for this roof support must be ordered separately.

5" & 7"	6" & 8"
\$88.21	\$88.21
281605	281609

# DURATECH TRIM COLLARS FOR ROOF SUPPORTS

These Trim Collars for Roof Supports conceal the gap between the DuraTech chimney pipe and ceiling cut-out when a roof support is being utilized. These trim collars are made with galvalume, and come painted black. Although they adjust slightly for different roof pitches, be sure to choose the Trim Collar for Roof Support that correctly matches your ceiling slope.

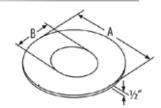


	o did.	, aid.	o aia.
0/12 to 3/12	\$71.91	\$72.86	\$73.76
	280206	280207	280208
4/12 to 6/12	\$71.91	\$72.86	\$73.76
	280306	280307	280308
7/12 to 9/12	\$71.91	\$72.86	\$73.76
	280406	280407	280408
10/12 to 12/12	\$71.91	\$73.76	\$73.76
	280506	280507	280508

6" dia.

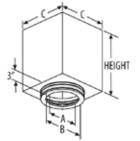
7" dia.

8" dia.



#### **Measuring Guidelines**

	6"	7"	8"
0/12 - 3/12			
Α	18"	20"	20"
В	8 1/4"	9 1/4"	10 1/4"
4/12 - 6/12			
Α	18"	20"	20"
В	8 5/16"	10 1/16"	11 1/8"
7/12 - 9/12			
Α	18"	20"	20"
В	10"	11 1/4"	12 ½"
10/12 - 12/12			
Α	18''	20''	20"
В	11 5/6"	12 ¾"	14 1/8"



# CATHEDRAL SUPPORT BOX

	6"	7"	8"
Α	6 1/4"	7 1/4"	8 1/4"
В	9"	11"	11"
С	12"	13"	14 1/4"

# **DURATECH CATHEDRAL SUPPORT BOXES**

This DuraTech Cathedral Support Box is designed to provide a positive connection between the support box and DuraTech chimney pipe with a built-in twist-lock feature. This support box is compatible with both flat, and cathedral style ceilings, as well as short attic spaces (see instructions). The Cathedral Support Box is painted black, includes a 2" wide trim collar, and supports up to 60' of DuraTech chimney pipe.



	6" dia.	7" dia.	8" dia.
<b>11"</b> high	\$181.24	\$271.38	\$198.53
	284106	284107	284108
<b>24"</b> high	\$201.31	\$305.31	\$221.31
	284306	284307	284308
<b>36"</b> high	\$222.24	\$406.67	\$245.91
	284406	284407	284408



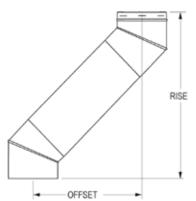


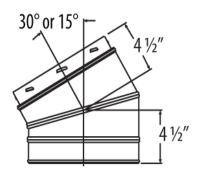


# **DURATECH OFFSET ELBOW KITS**

These Offset Elbow Kits for DuraTech chimney pipe are ideal when navigating pipe around obstructions such as rafters, ridgepoles, or joists. These kits provide you with a 16" L x 2" W elbow strap, and two elbows: one for the offset, and one for the return to vertical. These elbows also feature a 360° swivel base

used to line up your chimney pipe directionally (angles not adjustable). These Offset Elbow Kits are available in either stainless steel or galvanized, and not available for 10" pipe and above. For 10" - 12" DuraTech chimney pipe and above, elbows and elbow straps will need to be purchased individually.





\*Note: A few more options are available for 6", 7" & 8". Feel free to call us or check out our website at www.lindemannsupply.com

S	IZE	6", 7"	& 8" *	SIZE	10" 8	. 12"
Elbow Angle From Vertical	Chimney Length Between Elbows	Offset Inches	Rise Inches	Chimney Length Between Elbows	Offset Inches	Rise Inches
15°	0''	2"	16 ½"	0''	2 1/4"	21 ¼"
15°	6"	3 1/4"	21 1/4"	6"	4 1/4"	27 1/4"
15°	9"	4"	24 1/8"	9''	5"	30 1/4"
15°	12"	4 3/4"	27"	12"	5 3/4"	33 1/4"
15°	18"	6 1/4"	32 ¾"	18"	7 1/4"	39"
15°	24"	8"	38 ½"	24"	9"	44 3/4"
15°	36"	11"	50 1/4"	36"	12"	56 1/4"
15°	48"	14 1/4"	61 ¾"	24" + 24"	14 ¾"	66 3/4"
30°	0"	4"	15 ¾"	0''	6 1/4"	23 ¾"
30°	6"	6 1/4"	20"	6"	8 3/4"	27 ¾"
30°	9"	7 3/4"	22 %"	9''	10 1/4"	30 1/4"
30°	12"	9 1/4"	25 1/4"	12"	11 ¾"	33"
30°	18"	12 1/4"	30 1/4"	18"	14 ¾"	38 1/4"
30°	24"	15 1/4"	35 ½"	24"	17 ¾"	43 1/4"
30°	36"	21 ¼"	46"	36"	23 ¾"	53 ¾"
30°	48"	27 1/4"	56 1/4"	24" + 24"	29"	63"

# Offset Elbow Kit

Galvanized

	6" dia.	7" dia.	8" dia.
15 degree	\$352.97	\$431.00	\$444.02
	281516	281517	281518
<b>30</b> degree	\$419.05	\$472.57	\$506.52
	283016	283017	283018

Stainless Steel

# **Offset Elbow**

281506	281507	281508		10" dia.	12" dia.	
\$576.62 283006	\$647.79 283007	\$962.52 283008	<b>30</b> degree	\$763.26 283010	\$932.88 283012	

# Offset Elbow Kit Stainless Steel

6" dia. 7" dia. 8" dia. \$432.50 \$513.40 \$78∩ 10 15 degree \$3 2 30 degree





# **DURATECH FLASHINGS & STORM COLLARS**

This Roof Flashing is made with galvalume, and used to weather-proof DuraTech chimney pipe that extends through the roof. Select the appropriate roof flashing based on the roof pitch, and purchase a required Storm Collar when installing. The Storm Collar seals along the inner edge to the chimney pipe using high-temperature sealant. We also offer Dead Soft Aluminum (DSA) Roof Flashing designed for metal or tile roofs.









Storm Collar	Chase Top Flashing	Snow Splitter
	<b>Roof Flashing</b>	

6" dia. 7" dia. 8" dia. 10" dia. 12" dia.

0/12 to 6/12	\$95.60 287006	\$109.29 287007	\$119.28 287008	\$1 <i>7</i> 0.17 28 <i>7</i> 010	\$173.90 287012
7/12 to 12/12		\$143.02 287107		-	-
13/12 to 18/12		\$179.40 287207	\$240.43 287208	-	- -
19/12 to 24/12		\$284.17 287307	\$420.81 287308	-	-

# **Snow Splitter**

\$140.00 280100

The Chase Top Flashing is made with galvalume, and encloses the top of the chase while providing a ventilation air passage. This product is UL listed, includes spacer clips, and requires a Storm Collar when installing.

This Snow Splitter is constructed with paintable, galvanized material and designed to withstand heavy snow loads, diverting snow around chimney, vent and roof flashing. This product features a bendable attachment flange that allows it to mount on any roof slope, and works with 6" - 10" chimney pipe.

#### **FLASHINGS**

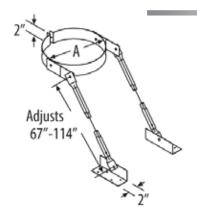
		6"	7"	8"	10"	11"
0/12 - 6/12	Α	8 1/2"	9 1/2"	10 ½"	12 ½"	4 1/2"
	В	20"	21"	22"	32"	34"
	С	27"	28"	29"	30"	32"
7/12 - 12/12	Α	8 1/2"	9 1/2"	10 ½"	N/A	N/A
	В	20"	21"	22"	N/A	N/A
	С	30"	31"	33"	N/A	N/A
13/12 - 18/12	Α	8 1/2"	9 1/2"	10 ½"	N/A	N/A
	В	20"	21"	22"	N/A	N/A
	С	34"	36"	38"	N/A	N/A
19/12 - 24/12	Α	8 1/2"	9 1/2"	10 ½"	N/A	N/A
	В	20"	21"	22"	N/A	N/A
	С	30"	31"	32"	N/A	N/A
CHASE TOP OD		19 ¾"	20 3/4"	21 ¾"	34"	36"

# **DSA Roof Flashing**

<b>6" dia.</b>	<b>6" dia.</b>	<b>8" dia.</b>	<b>8" dia.</b>
0/12 - 6/12	7/12 - 12/12	0/12 - 6/12	7/12 - 12/12
\$133.05	\$212.31	\$162.95	\$237.72
287016	287116	287018	287118

#### Storm Collar

5" - 6" dia.	7" - 8" dia.	10" dia.	12" dia.
\$17.28	\$19.10	\$40.31	\$43.29
288006	288007	288010	288012



# **DURATECH EXTENDED ROOF BRACKETS**

These Extended Roof Brackets are required when the DuraTech chimney pipe extends out of the roof more than 4'. The legs on these roof brackets will extend to handle varying roof slopes, and adjust from 67" - 114" lengths.

5" & 7" dia. (Adjustable)	6" & 8" dia. (Adjustable)	10" dia.	12" dia.
\$127.00	\$127.00	\$204.50	\$204.50
282605	282606	280610	280612











# **DURATECH SHIELDS**

# **Attic Insulation Shield**



The Attic Insulation Shield is required for installations when DuraTech passes through an attic. It prevents insulation from accumulating near the chimney, and fits over a Firestop Radiation Shield. This product includes base and collar.

#### **Measuring Guidelines**

#### ATTIC INSULATION SHIELD

	6"	7"	8"	10"	12"
Α	8"	9"	10''	12"	14"
В	14"	15"	16"	18"	20''

6" dia.	7" dia.	8" dia.
\$93.79	\$118.72	\$125.67
286206	286207	286208

# **Firestop Radiation Shield**



The Firestop Radiation Shield is required for ceiling/floor penetrations when a ceiling support is not used, but is not required for passing through a roof. This shield fits on the ceiling side of the installation and adjusts in height.

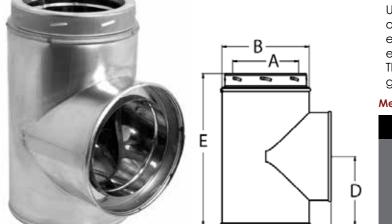
#### **Measuring Guidelines**

# **FIRESTOP RADIATION SHIELD**

	6"	7"	8"	10"	12"
Α	8 1/8"	9 1/8"	10 1/8"	12 1/8"	14 1/8"
В	11 1/8"	12 1/8"	13 %"	15 %"	17 %"
С	14"	15"	16"	18"	20"

6" dia.	7" dia.	8" dia.	10" dia.	12" dia.
\$71.91	\$111.95	\$90.16	\$373.14	\$342.47
287406	287407	287408	287410	287412

# **DURATECH TEE & TEE CAPS**



Use this Tee & Tee Cap for through-the-wall installations of DuraTech chimney pipe. Its one-piece design enhances its drafting capabilities, and includes an easy-to-remove Tee Cap for cleaning and inspection. This product is available in either stainless steel or galvanized outer wall construction.

# **Measuring Guidelines**

SIZE	5"	6"	7"	8"
Α	5"	6"	7"	8"
В	7''	8"	9"	10"
С	5 ½"	6 1/8"	6 ½"	7 1/8"
D	6"	6 ½"	7 ½"	7 3/4"
E	12 %"	13 %"	14 1/4"	15 1/4"

	6" dia.	7" dia.	8" dia.	10" dia.	12" dia.
Stainless Steel	\$308.78 283906	\$405.31 283907	\$458.14 283908	\$1392.66 283910	\$1455.34 283912
Galvanized	\$234.09 283916	\$305.31 283917	\$327.91 283918	-	-









# **DURATECH TEE SUPPORT BRACKETS**

Use these Adjustable Tee Support Brackets for up to 50' without straps, or 70' with straps for DuraTech chimney pipe. These brackets adjust to provide 2" -6" of clearance to the wall. These supports should be used for every 8' of DuraTech chimney pipe.

For 10" and 12" DuraTech chimney pipe, we offer Tee Support Brackets that can support 30' of DuraTech chimney pipe, are non-adjustable, and provide 2" of clearance from the wall. Both of these tee support brackets can be installed above or below the tee, but each require a short section of chimney if installed below.



#### **Measuring Guidelines**

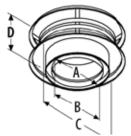
SIZE	5"	6"	7"	8"
Α	7"	8"	9"	10"
В	10"	10"	12"	12"
С	11"	11"	13"	13"
D	11 3/4"	11 3/4"	13 ¾"	13 ¾"

	6" dia.	7" dia.	8" dia.	10" dia.*	12" dia.*
Stainless Steel	\$283.26	-	-	-	-
	284006	-	-	-	-
Galvanized	\$116.57 284016	\$145.74 284017	\$169.40 284018	\$238.83 284010	\$203.49 284012

\*Non-Adjustable







# **DURATECH TERMINATION CAPS**

This Termination Cap easily twist-locks onto the end of DuraTech chimney pipe, allowing for quick removal and easy cleaning. These caps are made with stainless steel, and feature a five-year warranty.

The Spark Arrestor screen is sold separately for 5" - 8" Termination Caps (10"-12" caps include the screen).

# **Measuring Guidelines**

# **TERMINATION CAP**

	6"	7"	8"	10"	12"
A	6"	7"	8"	10''	12"
В	8"	9"	10"	12"	14"
С	11"	15"	15"	22"	22"
D	7 3/4"	7 3/4"	7 3/11	10 ½"	10 ½"

6" dia.	7" dia.	8" dia.	10" dia.*	12" dia.*
\$104.72	\$143.02	\$187.62	\$335.84	\$350.78
289906	289907	289908	289910	289912

\*Includes Spark Arrestor

	5" - 8"
Spark Arrestor	\$20.98
for Termination Cap	280101







# **DURATECH WALL THIMBLES & WALL STRAPS**

# **Wall Thimbles**

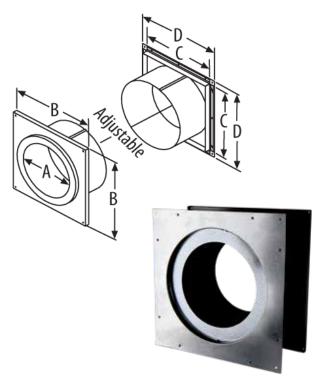
This Wall Thimble for DuraTech chimney pipe can adjust from 4" - 10", depending on width of the combustible wall that the pipe will be passing through. The thimble must be installed horizontally with the chimney pipe extending a minimum of 6" into the room beyond the interior wall.

6" dia.	7" dia.	8" dia.	10" dia.	12" dia.
\$91.97	\$186.57	\$117.47	\$538.31	\$379.14
286306	286307	286308	286310	286312

#### **Measuring Guidelines**

#### **WALL THIMBLE**

	6"	7"	8"	10"	12"
Α	8 1/8"	9 1/8"	10 1/8"	12 1/8"	14 1/8"
В	14"	16"	16"	20"	22"
С	11 1/8"	12 1/8"	13 1/8"	15 1/8"	17 1/8"
D	14"	15"	16"	18"	20"



# **Wall Straps**

Use these Wall Straps for interior or exterior installations to add support for DuraTech pipe runs! These wall straps are designed to provide 2" - 6" clearance to combustible walls, as well as fit multiple diameters of chimney pipe. DuraTech wall straps are required for every 8' of DuraTech pipe, and come available in either stainless steel or galvanized options.

	5" & 7"	6"	8"	10"	12"
Stainless Steel	\$81.14 280515	\$84.69 280806	\$90.16 280808	-	-
Galvanized	\$34.40 280525	\$48.28 280706	\$62.83 280708	\$96.40 280710	\$117.41 280712

Looking for larger sizes? Give us a call today!

# **DURATECH LOCKING BANDS**

The Locking Band is optional, but helps provide extra security for tee connections, elbow connections, and pipe joints.

6" dia.	7" dia.	8" dia.
\$11.83	\$12.74	\$13.66
289106	289107	289108











# **R-CO CHIMNEY SURROUNDS**

These Decorative Chimney Surrounds add value to any home by concealing unsightly, class "A" chimney pipe - making it virtually impossible to tell from the ground that it's not a real chimney. These surrounds are made of 22 gauge steel, with a special, rust-resistant coating, and are pre-cut to a 4/12 pitch. For other pitches, simply modify the cut and then attach the surround with mounting brackets (included). These chimney surrounds come in either square or rectangle designs.

# **Decorative Chimney Surround Outside Measurements:**

Square: 23 ½" x 23 ½" x 4' H Rectangle: 23 1/2" x 18 3/4" x 4' H

The Square and Rectangle Cap & Trim Kits include a top crown, and a brick row that steps out just like a corbel for ultra-dimensional, realchimney appeal. These do not replace installation of an actual cap.

Decorative Chimney Surround - Square	\$351.85 611123
Decorative Chimney Surround - Rectangle	\$304.10 611118
Surround Cap & Trim Kit - Square	\$231.65 611102
Surround Cap & Trim Kit - Rectangle	\$182.80




These products will require 1 ½" screws (20+) and  $3\frac{1}{2}$ " - 4" (10) screws. The flashing, rain cap & trim, screws, and lag bolts are not included.

Does not include flashing, cap, trim, screws or lag bolts. Does not qualify for Free Shipping.

# DO YOU NEED A CUSTOM SIZE OR COLOR FOR YOUR CHIMNEY SURROUND? FLEX-E-BRICK HAS YOU COVERED!



**BEFORE** 



**AFTER** 

# BRICK COLORS AVAILABLE:

- FLAMED GREY
- BURNED RED
- FIREHOUSE
- SIERRA
- ALASKAN WHITE

MORTAR COLORS: WHITE • GREY • SAND • BROWN

**CALL US TODAY FOR ORDERING OPTIONS!** 













# **DURAVENT TYPE B GAS VENT PIPE**



DuraVent Type B Gas Vent Pipe features the DuraLock connecting system, and can be used as a connector, or a standalone vent pipe. This pipe is for use with natural gas fireplaces, gas-fired category I furnaces, boilers, water heaters, and wall or space heating appliances. The recessed, inner wall is .012" aluminum while the outer wall is .018" galvanized and adds 5/8" in wall thickness.

DuraVent Type B Gas Vent is UL and ULC listed, with 1" clearance for residential installations and comes with a limited lifetime warranty.

Check out the secure, easy-to-connect, DuraLock connection below.









Additional product information, technical specifications, and more sizes available on our website!

# Type B Gas Vent Pipe

	4" dia.	5" dia.	6" dia.	7" dia.
<b>6"</b> length	\$15.52	\$17.88	\$20.82	\$28.98
	260604	260605	260606	260607
12" length	\$15.02	\$18.26	\$21.38	\$31.66
	261204	261205	261206	261207
18" length	\$18.30	\$21.62	\$24.70	\$39.30
	261804	261805	261806	261807
24" length	\$23.58	\$28.62	\$34.36	\$49.24
	262404	262405	262406	262407
<b>36"</b> length	\$32.42	\$38.54	\$44.64	\$65.16
	263604	263605	263606	263607
48" length	\$41.96	\$49.60	\$57.60	\$82.74
	264804	264805	264806	264807
<b>60"</b> length	\$50.72	\$58.58	\$67.50	\$101.08
	266004	266005	266006	266007

# Type B Gas Vent Adjustable Pipe

	4" dia.	5" dia.	6" dia.	7" dia.
<b>3" - 10"</b> length	\$20.54	\$23.78	\$26.24	\$33.42
	260304	260305	260306	260307





# CHIMNEY LINERS & PIPES \\







# TYPE B GAS VENT UNIVERSAL ADAPTER

These Female and Male Universal Adapters connect DuraVent Type B Gas Vent Pipe to other, listed gas vent pipes manufactured by other companies.

	4" dia.	5" dia.	6" dia.	7" dia.
Female	\$21.88	\$22.38	\$22.88	\$55.72
	265004	265005	265006	265007
Male	\$18.98	\$20.26	\$25.86	\$89.16
	265104	265105	265106	265107

# TYPE B GAS VENT TRIM COLLARS

The Trim Collar for Type B Gas Vent is used in conjunction with a wall thimble as a decorative collar when passing the gas pipe through a masonry wall.

4" dia.	5" dia.	6" dia.
\$5.32	\$5.52	\$6.96
268104	268105	268106





# TYPE B GAS VENT DRAFT HOOD CONNECTORS

This Draft Hood Connector for Type B Gas Vent is used to connect appliance, or single-wall connectors to the vent system.

4" dia.	5" dia.	6" dia.	7" dia.
\$15.20	\$15.44	\$18.40	\$42.86
265204	265205	265206	265207

# TYPE B GAS VENT ELBOWS

Adjustable Elbows for Type B Gas Vent provide offsets for wall obstructions, and adjust to varying degrees. The 90° elbow adjusts from 0° - 90°, and the 45°/60° elbow adjusts from 45° - 60°.

	4" dia.	5" dia.	6" dia.	7" dia.
<b>45/60</b> degree	\$24.72	\$28.40	\$34.36	\$70.58
<b>43/60</b> degree	264504	264505	264506	264507
00 -/	\$41.90	\$51.88	\$59.92	\$91.56
<b>90</b> degree	269004	269005	269006	269007





**Measuring Guidelines** 

# 90 DEGREE ELBOW

SIZE	Α	В
4"	6"	5½"
5"	61/2"	61/2"
6"	63/4"	63/4"
7"	73/4"	71/2"

45/60 DEGREE ELBOW

SIZE	Α	В
4"	41/2"	41/2"
5"	41/2"	41/2"
6"	5"	5"
7"	61/2"	61/4"



🚹 800.722.7230 | ONLINE ORDERING LINDEMANNSUPPLY.COM 📵





# TYPE B GAS VENT ROOF FLASHINGS & STORM COLLARS

# **Measuring Guidelines**

**STANDARD** 

	Α	В
4"	45/8"	18%"
5"	55%"	20''
6"	63/4"	21½"
7"	73/4"	221/2"

#### STEEP ROOF

	Α	В
4"	43/4"	1 <i>7</i> "
5"	5¾"	18"
6"	63/4"	19½"
7"	73/4"	20½"

These Roof Flashings for Type B Gas Vent are made with galvalume, and used to weather proof the vent pipe that reaches past the roof. Available in either adjustable or steep designs, the Adjustable Roof Flashing has a range from 0/12 to 6/12, while the Steep Roof Flashing has a range from 7/12 to 12/12. Storm Collars are used to maintain a tight, weather resistant seal, and are required when installing these roof flashings.

# **Roof Flashing**



	4" dia.	5" dia.	6" dia.	7" dia.
Adjustable	\$15.42	\$24.50	\$33.80	\$42.00
	267104	267105	267106	267107
Steep	\$39.98	\$44.48	\$57.36	\$69.28
	267204	267205	267206	267207

# **Storm Collar**



4" dia.	5" dia.	6" dia.	7" dia.
\$4.18	\$8.40	\$8.80	\$10.34
268004	268005	268006	268007

# TYPE B GAS VENT CAPS



**High-Wind** 

The High-Wind Cap is for vertical terminations of Type B Gas Vent only, and is designed to deter downdrafts, and improve ventilation in high wind conditions. Made with Aluminum.



The DuraCap is for vertical terminations of Type B Gas Vent only, and is designed to provide excellent rain protection, while still allowing for optimum ventilation. Made with Aluminum.

	4" dia.	5" dia.	6" dia.	7" dia.
High-Wind	\$23.16	\$30.90	\$40.06	\$63.16
	269804	269805	269806	269807
DuraCap	\$20.46	\$27.90	\$34.88	\$41.92
	269904	269905	269906	269907









# TYPE B GAS VENT FIRESTOP **SPACER & SQUARE SUPPORT**

A Firestop Spacer or Square Firestop Support are required for Type B Gas Vent Pipe when passing through a ceiling.

The Square Firestop Support includes 16" long straps, and support clamp that prevents pipe section from slipping downwards.

	4" dia.	5" dia.	6" dia.	7" dia.
Firestop Spacer	\$9.06	\$9.06	\$9.06	\$32.16
	266104	266105	266106	266107
Square Firestop Support	\$21.98	\$24.59	\$25.14	\$37.93
	266404	266405	266406	266407

# TYPE B GAS VENT TEE & TEE COVER

This Standard Tee for Type B Gas Vent features a swivel branch for alignment, and can be used for a 90° offset or to combine connectors from two or more appliances into a common vent. The Tee Cap is used to terminate the Standard Tee, allowing for quick cleaning with its easy-to-remove design.

	4" dia.	5" dia.	6" dia.	7" dia.
Standard Tee	\$51.72	\$57.62	\$63.36	\$83.78
	263904	263905	263906	263907
Tee Cap	\$4.22	\$5.22	\$5.80	\$11.50
	263104	263105	263106	263107



# DuraVent



WALL THIMBLE					
Α	4 3/4"	5 3/4"	6 3/4"	7 3/4"	
В	8 1/2"	9 1/2"	10 ½"	11 ½"	

# TYPE B GAS VENT WALL THIMBLE & STRAPS

This Wall Thimble for Type B Gas Vent is used when passing pipe through a combustible wall, and can adjust from 3 1/2" - 6" depending on wall thickness. Trim Collars (page 48) can be used in conjunction with the wall thimble as a decorative collar.

Wall Straps are used to provide support for offsets and for horizontal, Type B Gas Vent Pipe runs. The legs on these straps can be rotated 360° to conceal the screw. This product should be used every 4' to support vertical ventilation.

	4 ala.	o ala.	o ala.	/ ala.
Wall Thimble	\$24.18	\$26.90	\$40.86	\$36.68
	266304	266305	266306	266307
Wall Strap	\$22.98	\$25.73	\$16.77	\$19.60
Use every 4'	260404	260405	260406	260407







# **DIRECTVENT PRO PIPE**

DuraVent DirectVent Pro sets the standard for direct vent, ags appliance venting, and features an innovative design with tight, inner connections. There are no extra gaskets or sealants required, unless specified by the appliance manufacturer. DirectVent Pro features a laser welded outer wall with low profile locks, avoiding unsightly beads and hems. This presents a smooth, sleek pipe that's elegant enough for any home decor. DirectVent Pro pipe has two functions: the aluminum inner wall heats up quickly to exhaust flue gases, and the space between the inner/ outer walls provides a conduit for outside air to be drawn in and used as combustion air.

DirectVent Pro is available in 4" x 6 5%" (inner/outer dia.) or 5" x 8" (inner/outer dia.) with a galvanized or black painted outer wall. This product is UL listed with the appliance as part of the system, and clearances must be specified by the appliance manufacturer.

Pipe Extensions and Adjustable Pipe are used to add length to a straight, DirectVent Pro pipe. Pipe Extensions adjust 3'' - 7'' or  $3'' - 14 \frac{1}{2}$ , and come in galvanized or black painted, outer walls. Adjustable Pipe telescopes from 11" -17" or 17" - 24", and comes in galvanized or black painted,

# **DirectVent Pro Pipe**

		6" length	12" length	24" length	36" length	48" length
Black	4" x 6 5/8"	\$53.70 279061A	\$58.89 279061	\$76.31 279041	\$93.20 279031	\$111.39 279021
Galvanized	4" x 6 5/8"	\$30.31 279066	\$39.93 279060	\$54.52 279040	\$66.57 279030	\$79.57 279020
Galvanized	5" x 8"	-	\$46.97 279360	\$64.13 279340	\$78.31 279336	\$93.61 279320

# **DirectVent Pro Pipe Extension**

(Like a slip connector)

		3" - 7" length	3" - 14 ½" length
Black	4" x 6 %"	\$45.57 279118	\$51.90 279126
Galvanized	4" x 6	\$29.67 279108	\$35.20 279116
Galvanized	5" x 8"	\$34.95 279181	\$43.98 279168

# **DirectVent Pro Adjustable Pipe**

		11" -  17" length	17" - 24" length
Black	4" x 6 5/8"	\$100.51 279111	\$107.69 279171
Galvanized	4" x 6 5/8"	\$54.38 279110	\$62.52 279017
Galvanized	5" x 8"	\$66.59 279178	\$70.00 279124





Additional product information, technical specifications, and more sizes available on our website!





# CHIMNEY LINERS & PIPES





STANDARD CO-AXIAL TO CO-LINEAR CONNECTOR

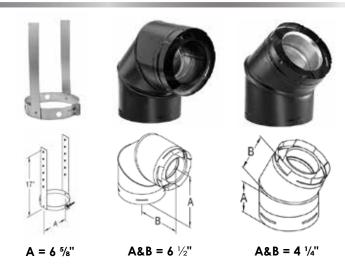
Α	В	С	D
10 ½"	3"	7 ½"	7 1/8"

# DIRECTVENT PRO STANDARD CO-AXIAL TO CO-LINEAR ADAPTER

This Co-Axial to Co-Linear Adapter for DirectVent Pro converts the 4" x 6 %" direct vent pipe to two, 3" liners. One liner exhausts the flue gases while the other liner provides combustion air. These adapters do not include the required 3" aluminum liners, chimney liner termination kit, or termination cap. Always check with the appliance manufacturer for specifications and recommendations.

# DirectVent Pro Termination Kits are also available!

Co-Axial to Co-Linear Adapter	\$172.74 279233
DirectVent Pro Termination Kit	\$186.41 279231



# **Elbow** Black Outer Wall

	45 degree	90 degree
4" x 6 5/8"	\$70.44 279451	\$82.30 279901

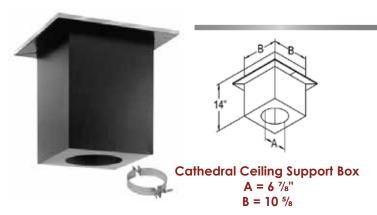
# **DIRECTVENT PRO ELBOWS** & ELBOW STRAPS

DirectVent Pro Elbows feature twist-lock construction and swivel bases - allowing the lock to remain fully engaged while aligning to the desired directions. The elbows are available in either black or galvanized outer walls, and are fixed at 45° or 90°. The Elbow Straps are 17" long designed for even the most challenging installations.

	4" x 6 %"
Elbow Strap	\$17.28 279890

#### Elbow Galvanized Outer Wall

	45 degree	90 degree
4" x 6 5/8"	\$53.84 279450	\$62.98 279903
5" x 8"	\$65.70 279345	\$76.64 279390



# DIRECTVENT PRO CATHEDRAL CEILING SUPPORT BOX


This Cathedral Ceiling Support Box is used when passing DirectVent Pro pipe through vaulted or flat ceilings. This support box is painted black, and includes a support clamp and trim.

4" x 6 %"	5" x 8"
\$108.03	\$135.03
279410	279411



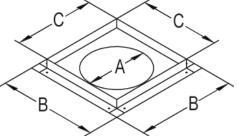






# DIRECTVENT PRO CEILING FIRESTOP

This Ceiling Firestop is required for multi-story, vertical installations at the second floor and any subsequent floors.



CEILING FIRESTOP			
Α	В	С	
63/4"	11"	9''	
4" x 6 5/8"		5" x 8"	
\$13.13 279630		\$16.43 279635	

# **DIRECTVENT PRO ROOF FLASHINGS**

These Roof Flashings for DirectVent Pro are made with galvalume, and used to weatherproof the vent pipe that reaches past the roof. Available in either adjustable or steep designs, the Adjustable Roof Flashing has a range from 0/12 to 6/12, while the Steep Roof Flashing has a range from 7/12 to 12/12.

	4" x 6 %"	5" x 8"
Adjustable - 0/12 to 6/12	\$38.30 279430	\$70.70 279435
Steep - 7/12 to 12/12	\$72.66 279431	\$125.38 279436



Steep Roof Flashing



Adjustable Roof Flashing

# **DIRECTVENT PRO STORM COLLARS**



Storm Collars are used to maintain a tight, weather resistant seal, and are required when installing these roof flashings. They feature a raised beveled collar, effective at shedding rain away from the flashing. The outside dimension is 10 5%".

	4" x 6 5/8"	5" x 8"
Storm Collar	\$11.13	\$18.21
Siorni Collai	279530	279535





# **DIRECTVENT PRO TERMINATION CAPS**

# **Low-Profile Termination Cap**

These Low-Profile Termination Caps made with aluminum are for vertical terminations of DirectVent Pro pipe

only. They provide protection from rain and debris while still providing excellent ventilation.

4" x 6 5/8"	5" x 8"
\$106.23	\$121.46
279800	279805



# **High-Wind Termination Cap**

The High-Wind Termination Cap for DirectVent Pro provides improved draft performance in high wind conditions. It prevents downdraft, and stops rain and debris from entering the pipe. This cap

is for vertical terminations only. Also available with 3" intake and 3" exhaust for any appliance requiring a dual linking air system.


4" x 6 %"	5" x 8"	Intake 3" / Exhaust 3"
\$89.66	\$106.51	\$195.88
279910	279915	279238

# **Square Horizontal Termination Cap**

The Square Horizontal Termination Cap is for use with standard and high-wind, through-the-wall terminations of DirectVent Propipe. Be sure to check the appliance

manufacturer's instructions for minimum clearances from windows, doors, etc. This cap is for horizontal terminations only.





#### **HORIZONTAL RAIN CAP**

Α	В	С	D
13 ½"	6 %"	12 ½"	6 %"

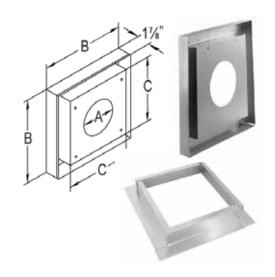
# **DIRECTVENT PRO VINYL SIDING STANDOFF**

Use this Vinyl Siding Standoff as a heat shield for DirectVent Pro on structures with vinyl siding, or other heat sensitive material to prevent warping and/or melting of the material. This product should only be used with horizontal terminations, and on any irregular surfaced siding.

# **VINYL SIDING STANDOFF**

Α	В	С
6 3/4"	17 ½"	13 ½"

	4" x 6 5/8"	5" x 8"
Standard	\$72.02 279500	\$111.69 279505







VINYL SIDING STANDOFF KIT В 10 %"

12 %"







# **DIRECTVENT CO-LINEAR KIT & FLEX**

Use these Co-Linear Kits & Flex when installing a DirectVent, colinear insert into a masonry chimney.

These kits include: choice of either High-Wind Termination Cap or Prairie Termination Cap, and two pieces of aluminum flex lengths one red (exhaust) and one green (air intake).

# Flex Lengths:

- (279235) Flex Kit & High-Wind Cap includes: 2, 3" x 35' flex lengths
- (279236) Flex Kit & Prairie Cap includes: 2, 3" x 35' flex lengths
- (279234) Flex Kit & Prairie Cap includes: 1, 3" x 35' flex length and 1, 4" x 35' flex length

High-Wind	Prairie	Prairie
3" x 35' (2)	3" x 35' (2)	3" x 35' (1) & 4" x 35' (1)
\$378.90	\$418.10	\$418.10
279235	279236	279234

# DIRECTVENT PRO WALL THIMBLES

# **Wall Thimble**

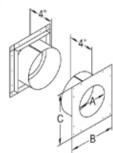
This Wall Thimble for DirectVent Pro provides a complete wall-pass-through and firestop, when used with the Square Horizontal Cap. When installing, refer to the appliance manufacturer's installation instructions.


WALL	THIMBLE	

Α	В	С
6 3/4"	11"	12" Standard
6 3/4"	9"	9" Smaller

4" x 6 5/8"	5" x 8"
\$54.52	\$74.02
279420	279425







# **Ceiling Support/Wall Thimble Cover**

The Ceiling Support/Wall Thimble Cover for DirectVent Pro is used as a decorative cover for horizontal wall thimble or flat ceiling installations. This support/cover fits over the wall thimble face plate, and comes with an insulation ring to reduce air infiltration where the pipe slips through the thimble.

CEILING SUPPORT/W	ALL THIMBLE COVER
A = 67/8"	B & C = 13"

4" x 6 %"	5" x 8"
\$69.46	\$79.82
279400	279405

# **Wall Strap**

This Wall Strap is used to support DirectVent Pro pipe, and is recommended for use on every 4' of vertical pipe run. This strap provides a 1" clearance after proper installation.

4" x 6 5/ε"	5" x 8"
\$23.70	\$27.00
279880	279885













# **PELLETVENT PRO PIPES**

PelletVent Pro is the leading pipe for venting wood pellets, and oil fuel. It is also built to vent biofuel such as corn, switch grass, pellets, cherry pits, soy beans, coffee husks, sunflower shells, and walnut hulls. PelletVent Pro's laser-welded, metal-tometal sealed inner and outer walls prevent against any form of leakage. The inner wall is constructed with .012" stainless steel, and the outer wall features .018" galvalume construction. Furthermore, a high-temperature, silicone "o-ring" is encapsulated between these welded inner and outer walls at the joints, providing a superior, secondary seal.

This double-wall, air-insulated vent pipe partners with factory sealed, solid-seam constructed elbows, tees and fittings. PelletVent Pro is c-ULus listed to UL 641, ULC listed to ULC \$609, and ULC/ORD C441, while providing 1" clearance to combustibles in the USA and Canada. PelletVent Pro pipe and components are available in either galvanized or black outer wall, and feature a limited lifetime warranty.

Additional product information, technical specifications, and more sizes available on our website!

# **PelletVent Pro Pipe**

Galvanized Outer

	6" length	12" length*	12" length	18" length*	24" length	36" length	60" length
3" diameter	\$29.17	\$56.79	\$41.79	\$87.24	\$55.22	\$75.72	\$108.24
	170603	170303	171203	170403	172403	173603	176003
4" diameter	\$31.22	\$62.79	\$44.64	\$96.55	\$69.72	\$90.55	\$122.74
	170604	170304	171204	170404	172404	173604	176004
		*(3" - 10") Adjustable Size		*(3" - 16") Adjustable Size			

# PelletVent Pro Pipe

Black Outer

	6" length	12" length*	12" length	18" length*	24" length	36" length	60" length
3" diameter	\$41.00	\$67.83	\$54.90	\$104.28	\$68.62	\$85.67	\$128.28
	170613	170313	171213	170413	172413	173613	176013
<b>4"</b> diameter	\$50.97	\$89.14	\$70.52	\$137.10	\$95.14	\$111.55	\$147.83
	170614	170314	171214	170414	172414	173614	176014
		*(3" - 10") Adjustable Size		*(3" - 16") Adjustable Size			









# PELLETVENT PRO ADAPTERS & INCREASERS





**Appliance Adapter** 

Flex Adapter





**Appliance Adapter** Increaser

Increaser

**Appliance Adapter:** used to easily attach an appliance outlet to PelletVent Pro vent pipe, and is available in either galvanized or black, outer aalvalume.

Flex Adapter: used to connect PelletVent Pro to BioFlex when relining a masonry chimney.

Appliance Adapter Increasers: attach to the appliance adapter (not directly to the unit), allowing 4" PelletVent Pro pipe to easily connect with a 3" appliance outlet. This product is available in either galvanized or black, outer galvalume.

Increaser: is used to transition from a 3" pipe to a 4" pipe, and does not act as a decreaser or stove adapter.

**Chimney Adapter:** used to transition existing chimney such as DuraTech, DuraPlus or DuraPlus HTC to PelletVent Pro vent pipe.

# **Galvanized Outer**

	3" dia.	4" dia.
Appliance Adapter	\$22.71 175203	\$24.60 175204

	3" - 4" dia.
Appliance Adapter Increaser	\$82.98 173403
Increaser	\$71.62 173503

# **Black Outer**

	3" dia.	4" dia.
Appliance Adapter	\$34.07 175313	\$64.45 175314
Flex Adapter	\$28.64 172503	\$23.66 172504

	3" - 4" dia
Appliance Adapter Increaser	\$108.07 173413

	3" - 6" dia.	3" - 8" dia.	4" - 6" dia.	4" - 8" dia.
Chimney Adapter	\$100.66	\$124.33	\$105.71	\$127.97
	170301	170302	170305	170306

# Harman Black Stove Adapter



The Harman Adapter is used to provide a secure, tight fit between the exhaust outlet on any Harman Pellet Stove and PelletVent Pro vent pipe.

3" dia.

Harman Adapter	\$34.36
naiman Adapiei	175206



The Harman Adapter Increaser is used to increase the vent diameters of Harman Pellet Stoves from 3" exhaust to 4" PelletVent Pro pipe.

3" - 4" dia.

\$108.57 Harman Adapter Increaser 175207










# PELLETVENT PRO CEILING & ROOF SUPPORTS







Ceiling Support Firestop Spacer - 1"



**Cathedral Ceiling Support Box** 

Ceiling Support Firestop Spacers are required where PelletVent Pro vent pipe passes through a ceiling (1" clearance or 3" clearance). The Cathedral Ceiling Support Box is used to support PelletVent Pro vent pipe while providing a protective passageway through the ceiling, and includes a support clamp and 2" trim collar.

# **Ceiling Support Firestop Spacer**

# **Cathedral Ceiling Support Box**

	3" dia.	4" dia.
1" clearance	\$60.43 176103	\$70.52 176104
3" clearance	\$36.04 176203	\$42.25 176204

\$125.31 \$125.31 174203 174204	3" dia.	4" dia.
	•	' ' ' ' ' ' ' ' ' ' ' ' ' ' ' ' ' ' '

# PELLETVENT PRO CEILING SUPPORT/WALL THIMBLE COVER & REDUCTION COLLAR

The Ceiling Support/Wall Thimble Cover is used to provide a decorative finish to ceiling support boxes and wall thimbles. This cover should be used with the Reduction Collar, which reduces the hole diameter in the Ceiling Support/Wall Thimble Cover to fit either a 3" or 4" PelletVent Pro vent pipe. The Reduction Collar can also be used as a trim collar when penetrating a masonry chimney.



# **Ceiling Support/Wall Thimble Cover**

3" - 4" dia.

\$64.84 176703

# **Reduction Collar**

3" dia.	4" dia.
\$25.05	\$25.05
176603	176604



🖪 800.722.7230 | ONLINE ORDERING LINDEMANNSUPPLY.COM 📵







# PELLETVENT PRO ELBOWS

Both the 45° and 90° Elbows include a 360° swivel base; allowing you to rotate and align with PelletVent Pro vent pipe to offset obstructions as needed (angles are non-adjustable). These elbows come in either galvanized or black galvalume outer walls.

# **Galvanized Outer**

	3" dia.	4" dia.
<b>45</b> degree	\$73.83 174503	\$83.62 174504
<b>90</b> degree	\$92.29 179003	\$116.14 179004

# **Black Outer**

	3" dia.	4" dia.
<b>45</b> degree	\$82.34 174513	\$103.98 174514
<b>90</b> degree	\$103.98 179013	\$135.36 179014

# PELLETVENT PRO FLASHINGS & STORM COLLARS

This Adjustable Flashing is used to weather proof the penetration of PelletVent Pro vent pipe through the roof, and adjusts from 0/12 - 6/12 pitches. The Storm Collar is used to maintain the tight, weather resistant seal between the vent pipe and flashing, and is required when installing the Adjustable Flashing.

# Adjustable Flashings - 0/12 to 6/12

3" dia.	4" dia.
\$23.66	\$26.34
177103	177104



# **Storm Collar**

3" dia.	4" dia.
\$6.78	\$7.88
178003	178004









# PELLETVENT PRO CAPS



# **Vertical Cap**

Use the Vertical Cap for vertical terminations of PelletVent Pro when the vent pipe reaches above the roof line.

3" dia.	4" dia.
\$68.62	\$73.21
179903	179904

# **Horizontal Cap**

The round, Horizontal Cap features a swivel collar to adjust exhaust direction. This cap is made of laser-welded, stainless steel inner/outer walls, to resist corrosion from biofuels.

3" dia.	4" dia.
\$51.97	\$58.74
179913	179914

# **Square Horizontal Cap**

The Square Horizontal Cap is used for horizontal terminations of PelletVent Pro vent pipe only, and features a swivel collar to adjust exhaust direction.

3" dia.	4" dia.
\$60.74	\$66.45
179103	179104



# **House Shield**

The House Shield is used to protect the exterior of the structure from blower discharge in horizontal venting applications, and must be used in installations with 3" clearance wall thimbles.

3" dia.	4" dia.
\$31.53	\$46.55
176803	176804



# Attic Insulation Shield

The Attic Insulation Shield is required for installations passing through an attic to prevent insulation and debris from accumulating near the vent pipe. This shield provides a 1" clearance to combustibles.

3" dia.	4" dia.	
\$63.59	\$63.59	
174003	174004	



# 🖪 800.722.7230 | ONLINE ORDERING LINDEMANNSUPPLY.COM 📵

PELLETVENT PRO SHIELDS







# PELLETVENT PRO TEES & TEE CAPS



The Single Tee & Cleanout Tee Cap is used for 90° offsets, and swivels for alignment of PelletVent Pro vent pipe. This tee includes a removable, twist-lock Cleanout Tee Cap.

Cleanout Tee Caps are tight fitting by design, can be removed with a strap wrench or rubber gloves, and can be purchased as a replacement.

This Adapter Tee & Cleanout Tee Cap is used for 90° offsets, and attaches directly to an appliance as an adapter.

#### **Black Outer**

	3" dia.	4" dia.
Single Tee &	\$134.43	\$143.26
Cleanout Tee Cap	173913	173914
Adapter Tee &	\$134.43	\$168.28
Cleanout Tee Cap	174113	174353

# **Galvanized Outer**

	3" dia.	4" dia.
Single Tee &	\$123.71	\$129.38
Cleanout Tee Cap	173903	173904
Adapter Tee &	\$123.71	\$129.40
Cleanout Tee Cap	174103	174343

Use the Double Tee & Cleanout Tee Cap for 90° offsets, and cleanout access for horizontal or vertical terminations. They swivel for easy alignment of PelletVent Pro vent pipe and incorporate a removable, twist-lock Cleanout Tee Cap.

	Galvanized Outer	Black Outer
Double Tee &	\$241.50	\$241.50
Cleanout Tee Cap - 3"	174303	174313
Double Tee & Cleanout	-	\$258.67
Tee Cap - 4"	-	173814





The Increaser Adapter Tee & Cleanout Tee Cap attaches directly to an appliance as an adapter, converting 3" appliance exhausts to 4" PelletVent Pro vent pipe. They are used for 90° offsets, and incorporate a removable, twist-lock Cleanout Tee Cap.


	Galvanized Outer	Black Outer
Increaser Adapter Tee	\$131.84	\$142.91
& Cleanout Tee Cap	170295	170298











# PELLETVENT PRO WALL THIMBLE & WALL STRAP

The PelletVent Pro Wall Thimble is used for through-thewall installations, and fits between standard wall studs. These thimbles come with an insulation ring to reduce air infiltration where the pipe slips through the thimble.

The Adjustable Wall Strap is used to support the vent pipe or tee sections and adjusts to provide a 1" - 3" clearance.

# **Adjustable Wall Strap**

3" dia.	4" dia.
\$30.76	\$33.28
176903	176904

#### **Wall Thimble**

	3" dia.	4" dia.
1" clearance	\$78.88 176303	\$84.72 176304

# **DURAVENT B-VENT WALL STRAP**

# **B-Vent Wall Straps**

6" dia. \$00.00 6" clearance 260406





LINDEMANN U EVENTS PROVIDE AN INTIMATE AND HIGH POWERED OPPORTUNITY FOR DYNAMIC, GROWTH MINDED, BUSINESS OWNERS. DEDICATE SOME OFF-SITE TIME WITH US TO FOCUS ON BRINGING YOUR BUSINESS TO THE NEXT LEVEL!

**CONTACT US TODAY FOR MORE INFORMATION!** 

🚹 800.722.7230 | ONLINE ORDERING LINDEMANNSUPPLY.COM 📵









Additional product information, technical specifications, and more sizes available on our website!

#### **DVL DOUBLE-WALL STOVEPIPES**

DuraVent DVL is a double-wall, black stovepipe for connecting wood stoves to manufactured chimneys. This pipe is constructed with .016" stainless steel inner wall, and .018" painted black, galvanized outer wall. Featuring an air-insulated, double-wall design which reduces clearances to combustibles from 18" - 6", DVL improves stove performance by maintaining high flue gas temperatures for a strong, steady draft. The inner wall is constructed with stainless steel, allowing the flue to heat up faster and stay hot longer - minimizing creosote build-up. DVL Double-Wall Stovepipe is c-UL-us

listed to ULC S641 and comes with a limited lifetime warranty.

The DVL Telescoping Length makes adjusting for odd runs quick and easy for stove to ceiling support boxes, or finishing collars. The telescoping lengths come in either 46" (adjusts 29" - 46") or 68" (adjusts 40" - 68").

A smaller, DVL Adjustable Pipe adds length to standard DVL pipe and fills in for those short, final connections. The adjustable pipe comes in 12" lengths and adjusts to add 2" - 11" of length.

#### **DVL Black Stovepipe**

	6" dia.	8" dia.
<b>6"</b> Length	\$57.74 290606	\$81.81 290608
12" Length	\$61.72 291206	\$93.21 291208
18" Length	\$73.38 291806	\$120.62 291808
24" Length	\$101.66 292406	\$130.16 292408
48" Length	\$156.29 294806	\$210.69 294808

#### **DVL Telescoping Pipe**

	6 aia.	8 aia.
<b>48"</b> Length (adjusts 29" - 46")	\$185.21 294206	\$243.31 294208
<b>68"</b> Length (adjusts 40" - 68")	\$245.72 296806	-

#### **DVL Adjustable Pipe**

	6" dia.	8" dia.
<b>12"</b> Length (adjusts 2" - 11")	\$76.66 290306	\$108.03 290308

#### **DVL STOVE ADAPTERS**

This DVL Stove Adapter connects DVL vent pipe to an appliance flue outlet, and has an installed height of 5". This product comes available with or without a damper section.

#### **Stove Adapter**

	s" dia.	8" dia.
	\$54.62 295206	\$84.41 295208
:	Stove Adapter & Built-In Do	ımper
6	5" dia.	8" dia.
	\$74.71	\$115.55













#### **DVL ADAPTERS**

#### **DVL Chimney Adapter with Trim**

This Chimney Adapter & Trim is used to properly install a through-the-wall or ceiling support from doublewall, DVL vent pipe to: DuraTech, DuraPlus, DuraPlus HTC, and DuraLiner - providing a strong, mechanical connection. Painted black, this adapter will work with all 6" - 8" DuraPlus, 6" - 8" DuraPlus HTC, and 7" -8" DuraTech installations.

6" dia.	8" dia.
\$64.78	\$73.88
296006	296008



#### **Oval-to-Round Adapter**

Oval-To-Round Adapters are used to convert ovalized flue collars on appliances to round, DVL vent pipe. Available in either 8" oval - 6" round, or 8" oval - 8" round. These adapters have an inside flue outlet dimension of 6 %" x 9 1/2" with an installed height of 14 1/2".

8" oval - 6" round	8" oval - 8" round
\$129.79	\$129.79
295406	295408



#### **DVL ADJUSTABLE ELBOWS**

These 45° and 90° DVL Elbows are used for offsetting obstructions as needed, and feature adjustable angles. These elbows are not recommended for rear-exit appliances.

	6" dia.	8" dia.
<b>45</b> Degree	\$80.48 294506	\$114.40 294508
<b>90</b> Degree	\$120.59 299006	\$163.40 299008



#### **DVL INCREASERS**

The DVL Increasers are used to increase ventilation from a smaller appliance flue outlet to a larger diameter DVL stovepipe. A stove adapter is still required to start the DVL stovepipe and appliance connection.

6" - 8"	7" - 8"
\$99.93	\$140.19
299806	299807













#### **DVL TEE & CLEANOUT CAP**

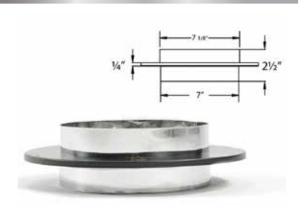
This DVL Tee & Cleanout Cap is painted black, and can be used with rear exit appliances, and appliances that require a barometric damper.

6" dia.	8" dia.
\$104.21	\$175.97
293906	293908

#### **DURABLACK CHIMNEY ADAPTERS & TRIM**

The stainless steel Chimney Adapters & Trim are used to properly install a through-the-wall or ceiling support for DVL and/or DuraBlack stovepipe connections to: DuraTech, DuraPlus, DuraPlus HTC, and DuraLiner.

6" dia.	8" dia.
\$35.34	\$43.09
295006	295008



# CROWN SAFE **Clear Elastic Sealant** ONE STEP PROCESS! NO PRIMERS OR PRE-COATS REQUIRED FIBERED FOR STRENGTH TO RESIST CRACKING & PEELING SUPERIOR ADHESION & CLEAR FINISH APPLIES IN EXTREME WEATHER CONDITIONS & **TEMPERATURES** REPAIRS SMALL CRACKS & ADHERES TO MANY **DIFFERENT SURFACES**





## CHIMNEY LINERS & PIPES \\





	6" dia.	7" dia.	8" dia.	10" dia.
12" length	\$27.17	\$30.97	\$28.03	\$67.84
	195006	195007	195008	195010
24" length	\$30.41	\$39.53	\$35.50	\$81.33
	195206	195207	195208	195210
48" length	\$51.28 195406	\$57.22 195407	\$57.86 195408	-

#### **DuraBlack Oval-To-Round Adapter**

This Oval-To-Round Adapter connects DuraBlack stovepipe to an oval, appliance flue collar. These adapters are 12" tall, 1/16" smaller than the given diameter size, and must be field ovalized to fit.

6" dia.	7" dia.	8" dia.
\$28.95	\$61.05	\$34.47
195506	195507	195508



#### **DuraBlack Double-Skirted Stovetop Adapter**

The Double-Skirted Stovetop Adapter is used to connect DuraBlack stovepipe to appliance flue outlets, when the outer wall covers the flue outlet.

6" dia.	7" dia.	8" dia.	10" dia.
\$35.62	\$74.62	\$36.48	\$52.43
195806	195807	195808	195810

#### **DURABLACK STOVEPIPE & COMPONENTS**

DuraVent's DuraBlack is an economical, single-wall stovepipe for connecting wood stoves to manufactured chimneys. This stovepipe is constructed with 24 gauge steel, painted black, features die formed end fittings. and has welded, drip free seams for leak proof operation. DuraBlack Stovepipe is available in a variety of sizes, including adjustable lengths, and comes with wide range of elbows, adapters, and components. DuraBlack requires an 18" clearance and features a fiveyear warranty.

Additional product information, technical specifications, and more sizes available on our website!

#### **DuraBlack Stovepipe - Adjustable** (Telescopes from 44" - 68")

6" di	a.
\$106	
1944	06



#### DuraBlack Stovetop Adapter

Use the Stovetop Adapter to connect DuraBlack stovepipe to an appliance flue outlet.

6" dia.	7" dia.	8" dia.
\$24.28	\$50.88	\$33.64
196106	196107	196108



This Snap-Lock Adapter & Trim connects to a ceiling support box, or finishing collar. It extends down to fit into a stovepipe for a drip-free, strong, mechanical connection. This adapter will connect to DuraBlack stovepipe as well as DuraTech, DuraPlus, DuraPlus HTC, or DuraLiner.

6" dia.	7" dia.	8" dia.	
\$61.74	\$92.03	\$75.71	
289006	289007	289008	



🖪 800.722.7230 | ONLINE ORDERING LINDEMANNSUPPLY.COM 📵







#### **DURABLACK COMPONENTS**

This DuraBlack Trim Collar is used as a decorative collar for stovepipe connections to the chimney. The Slip Connector & Trim is used to connect DuraBlack stovepipe to 6" - 8" ceiling support boxes, including: DuraTech, DuraPlus, and DuraPlus HTC. This slip connector adjusts from 3" - 13", and provides a strong, mechanical connection.

	6" dia.	7" dia.	8" dia.	10" dia.
Trim Collar	\$15.98	\$40.71	\$25.45	\$42.41
	196206	196207	196208	196210
	6" x 14"	7" x 14"	8" x 14"	10" x 14"
Slip Connector & Trim (adjust 3" - 13")	\$40.60	\$57.67	\$48.98	\$62.19
	195606	195607	195608	195610

#### **DuraBlack Damper Section**

This Damper Section is 5" long and has the damper preinstalled. It comes with a crimped inner wall which slides into the stove collar ensuring a drip-free connection.

This component should be installed at, or close to, the stove outlet in-line.

6" dia.	7" dia.	8" dia.
\$44.71	\$61.74	\$57.22
195306	195307	195308





#### **DURABLACK STOVEPIPE ADJUSTABLE ELBOWS**

DuraBlack Elbows offset obstructions as needed and come in either 45° or 90° anales. These elbows are adjustable, and manufactured drip-free so creosote travels back to the stove as intended. Not recommended for rear-exit appliances.

	6" dia.	7" dia.	8" dia.	10" dia.
<b>45</b> Degree	\$27.38	\$54.28	\$32.74	\$81.33
	195906	195907	195908	195910
<b>90</b> Degree	\$34.40	\$64.45	\$44.97	\$108.55
	195706	195707	195708	195710













#### **DURABLACK STOVEPIPE INCREASERS**

The Slip Increaser & Trim is used to connect liner at the ceiling support box or finishing collar. It connects 6" DuraBlack to 8" liners, including: DuraTech, DuraPlus, DuraPlus HTC or DuraLiner. This increaser adjusts in length from 5" - 15".

These Increasers are used to adapt a smaller, appliance flue outlet to a larger diameter, DuraBlack stovepipe.

#### **DuraBlack Slip Increaser & Trim\***

\$53.10 289986

\*Connects from 6" DuraBlack to 8" Liner

#### **DuraBlack Increaser**

(male to female dimensions)

5" - 6"	6" - 7"	7" - 8"	8" - 10"
\$34.74	\$38.22	\$57.67	\$84.81
196306	196307	196308	195310



#### **DURABLACK STOVEPIPE TEES**

Use the DuraBlack Tee & Cleanout Cap for rear exit appliances, and appliances that require a barometric damper.

#### **Tee & Cleanout Cap**

6" dia.	7" dia.	8" dia.	10" dia.
\$80.12	\$186.57	\$111.62	\$211.90
196006	196007	196008	196010











# **Mheatfab**

HeatFab Saf-T Pipe is constructed with 22 gauge steel, and is 25% thicker than standard stovepipe, allowing it to last longer. This stovepipe has laser-welded seams to maximize its strength, features a matte black finish, and comes in adjustable and slip connector options. HeatFab's stovepipe is individually wrapped to protect the finish during shipping, and comes with a five-year warranty.



#### HeatFab Saf-T Pipe

	6" dia.	8" dia.
12" length	\$33.26 345006	\$35.37 345008
18" length	\$39.15 345106	\$45.37 345108
24" length	\$44.42 345206	\$54.11 345208
<b>36"</b> length	\$65.62 345306	\$75.49 345308
48" length	\$86.29 345406	\$102.76 345408

#### Saf-T Pipe Tee (crimped snout)

6" dia.	8" dia.
\$86.08	\$101.33
346006	346008

#### Tee Cap

6" dia.	8" dia.
\$45.39	\$60.45
346106	346108

# of available components!

**Commonly used for Potbelly** 

Stoves! Call for complete list

#### **HeatFab Telescoping** Saf-T Pipe

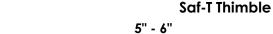
(Telescopes from 38" - 70")

6" dia.	8" dia.
\$130.11	\$165.84
345506	345508

#### **HeatFab Slip Connector**

(2" - 16" usable length)

6" dia.	8" dia.
\$39.64	\$45.37
345606	345608



7" - 8" \$449.18 \$421.62 345005 345007

Trim Collar							
6" / 12"	8" / 14"						
\$30.25 346206	\$27.34 346207	\$33.00 346208					

#### **Fixed Elbows** Black

	6" dia.	8" dia.
<b>45</b> Degree	\$44.17 345906	\$46.29 345908
<b>90</b> Degree Fixed	\$51.04 345806	\$55.07 345808
<b>90</b> Degree Adjustable	\$73.71 345706	\$82.17 345708









Stovepipe

#### Black Stovepipe



#### **SNAP-LOCK STOVEPIPE**

#### **Snap-Lock Stovepipe**

Black, 24" lengths

This 26 gauge steel, Snap-Lock stovepipe is used for solid-fuel appliances only, and is the perfect option for those budget conscious customers, yet is still heavier, and more durable than stovepipe sold at a discount chain store. When installing, simply snap-lock the seams together and squeeze the top and bottom ends of the seams to secure. This Snap-Lock stovepipe requires an 18" clearance to combustibles.

5" dia.	6" dia.	7" dia.	8" dia.
\$24.71	\$27.63	\$33.41	\$35.14
350705	350706	350707	350708

#### **Snap-Lock Stovepipe**

Galvanized 26 gauge, 24" length

These Snap-Lock galvanized stovepipes are great for use with gas or oil applications when recommended, and feature snap-lock seams.

3" dia.	4" dia.	5" dia.	6" dia.	7" dia.	8" dia.	
\$15.70	\$16.35	\$15.73	\$17.67	\$15.87	\$26.24	ı
350103	350104	350105	350106	350107	350108	ı

#### **SNAP-LOCK ADAPTERS**

The Drip-Free Adapters (slip connectors) provide height adjustments from 2" - 10" without cutting, and are painted black, galvanized steel. The Snap-Lock Adapters are constructed with galvanized steel, and have two female ends.

#### **Snap-Lock Drip-Free Adapter**

(slip connector)

6" dia.	7" dia.	8" dia.
\$64.54	\$72.03	\$77.53
351106	351107	351108

#### Snap-Lock Adapter

(Two female ends)

3" - 4" dia.	3" - 5" dia.	3" - 6" dia.	3" - 7" dia.	4" - 5" dia.	4" - 6" dia.	4" - 7" dia.	4" - 8" dia.
\$23.00 350303	\$19.61 350335	\$19.59 350336	\$22.73 350337	\$24.65 350304	\$17.80 350346	\$29.54 350347	\$23.25 350348
330303	330333	330336	330337	330304	330340	33034/	330346
5" - 6" dia.	5" - 7" dia.	5" - 8" dia.	6" - 7" dia.	6" - 8" dia.	7" - 8" dia.	7" - 9" dia.	8" - 9" dia.
\$24.59	\$22.26	\$22.42	\$23.80	\$24.90	\$20.53	\$27.59	\$27.62
350305	350357	350358	350304	350368	350307	350370	350308









#### **SNAP-LOCK ADAPTERS & CONNECTORS**



#### **Snap-Lock Male Connector**

This black, Snap-Lock Male Connector includes two crimped male ends, and is used in thimble and tee connections.

6" dia.	7" dia.	8" dia.
\$16.27	\$21.73	\$26.46
351206	351207	351208



#### **Snap-Lock Draw Band**

This Snap-Lock Draw Band provides extra pipe joint support and can draw together two slightly different diameter pipes.

6" dia.	7" dia.	8" dia.
\$22.19	\$36.06	\$37.96
351406	351407	351408

#### SNAP-LOCK ADJUSTABLE ELBOW

Snap-Lock Adjustable Elbows: offset obstructions as needed, adjust from 0° - 90°, and come in black or galvanized steel options.

#### **Snap-Lock Adjustable Elbow** Black

5" dia.	6" dia.	7" dia.	8" dia.
\$32.99	\$27.10	\$30.77	\$34.79
350805	350806	350807	350808



#### **Snap-Lock Adjustable Elbow** Galvanized

3" dia.	4" dia.	5" dia.	6" dia.	7" dia.	8" dia.
\$9.44	\$10.23	\$13.65	\$15.54	\$20.25	\$32.36
350203	350204	350205	350206	350207	350208



#### **SNAP-LOCK INCREASER/REDUCER**

These Increaser/Reducers have two female ends, are painted black, and designed to connect two Snap-Lock stovepipes with different diameters. For these components, crimp the ends for drip-free connections.

5"	- 6"	6" - 7"	6" - 8"	7" - 8"
T	9.63	\$33.30	\$33.70	\$37.09
	1306	351307	351368	351308



800.722.7230 | ONLINE ORDERING LINDEMANNSUPPLY.COM



## CHIMNEY LINERS & PIPES \\\





**Snap-Lock Tee** 

## Galvanized

4" dia.	5" dia.	6" dia.	7" dia.	8" dia.
\$41.35	\$46.41	\$49.70	\$55.60	\$60.76
350504	350505	350506	350507	350508

#### **Snap-Lock Tee Cap**

Black

5" dia.	6" dia.	7" dia.	8" dia.
\$22.69	\$22.70	\$25.85	\$26.23
351005	351006	351007	351008



Snap-Lock Tees and WYEs are used for connecting: multiple stovepipe lines, 90° offsets, or appliances that require a barometric damper. Tees are available in either black or galvanized steel. WYEs are available only in galvanized steel. Tee Caps are sold separately.

#### **Snap-Lock Tee** Black

5" dia.	6" dia.	7" dia.	8" dia.
\$49.85	\$51.74	\$54.47	\$69.95
350905	350906	350907	350908



**Snap-Lock Tee Cap** 



#### **Snap-Lock WYEs**

Galvanized

5" x 4" x 4"	5" x 5" x 4"	6" x 4" x 4"	6" x 5" x 4"	6" x 6" x 4"
\$39.53	\$39.53	\$38.47	\$38.47	\$38.47
350512	350513	350509	350511	350510

#### **SNAP-LOCK VENT SADDLES**

Snap-Lock Vent Saddles are constructed of 26 gauge galvanized steel, and provide a 45° "Y" type fitting.

	3" dia.	4" dia.	5" dia.	6" dia.
<b>45</b> Degree	\$22.51	\$26.59	\$33.73	\$32.47
	350403	350404	350405	350406











#### **THERMIX**

#### Calculating the amount of TherMix needed:

#### $(W \times D \times H) - (L \times H) = Total Volume$

# Divide this number by 1728 to convert from cubic inches back to cubic feet. Divide the final amount by 3.25 to see how many bags of TherMix are needed.

#### In inches:

W = width of inner flue D = depth of inner flue H = height of chimney L = cross-sectional area of liner

FLUE SIZE	3"	4"	5"	5.5"	6"	7"	8"	8"	9"	10"	11"	12"
8" x 8"	3	3	3	3	3	2	N/A	N/A	N/A	N/A	N/A	N/A
8" x 12"	5	5	5	4	4	3	3	2	2	N/A	N/A	N/A
10" x 10"	5	5	5	4	4	3	3	2	2	N/A	N/A	N/A
13" x 13"	9	9	8	8	8	7	7	6	6	5	4	3
13" x 17"	12	12	11	11	11	10	10	9	9	8	7	6
17" x 17"	15	15	15	15	14	14	13	12	12	12	11	10

#### L = Cross Sectional Area of Line

L	AREA OF LINER
3" DIA.	= 7.1"
4" DIA.	= 12.6"
5" DIA.	= 19.6"
5.5" DIA.	= 23.8"
6" DIA.	= 23.3"
7" DIA.	= 38.5"
8" DIA.	= 50.5"
9" DIA.	= 62.5"
10" DIA.	= 78.5"
11" DIA.	= 95"
12" DIA.	= 114.3"

Chart, left, provides the number of TherMix bags based on the inside flue dimension of a 25' chimney.



TherMix is one of the most widely used insulation components in the industry today, providing superior structural strength and stability to masonry chimneys. This product is UL listed with the SmartFlex and Ventinox family of liners, DuraPro and many other liner brands.



When properly applied, TherMix effectively insulates the liner, maintaining consistent liner temperatures. As a result, it reduces condensation, increases drafting efficiency, and aids in a quick ignition - helping establish draft and greatly reducing spillage.



TherMix comes in bags (or boxes) as a dry insulation mix. When mixed with water, it should have the consistency of a damp potting soil.

Each bag of TherMix weighs 40 lbs., and yields 2 cubic feet. This product contains vermiculite.

TherMix bags are shipped on a pallet via freight line - fees may apply.

TherMix boxes are shipped via small parcel service.

	<b>Purchase Quantity</b>		
	1 - 39	40+	
TherMix - 40 lb. bag	\$48.00 390142	\$36.00 390142	
TherMix - 40 lb. box		\$68.53 390143	







#### LINER INSULATION ACCESSORIES

#### Superwool Plus Insulation Blanket



Superwool Plus Insulation Blanket is a nonceramic, foil-faced, insulation wrap with thick, 3 mil. aluminum facing. It's used as an insulator for stainless steel liners in masonry and wood burning chimneys usually taking two wraps of 1/4" or one wrap of  $\frac{1}{2}$ ". This product has no UL Listing.

When installing, be sure to order the Stainless Steel Mesh and Wire, Aluminum Foil Tape, Spray Adhesive, and the

Make-A-Clamp Kit to easily complete installations. The Superwool Plus Insulation Blanket comes available in 24" (up to 6" dia. liner) and 48" (up to 12" dia. liner) wide options - measuring 25' or 35' long and rated for 2100° F. The Stainless Steel Mesh is great for holding the blankets down on the liner when installing!

	24" x 25'	24" x 35"	48" x 25'
1/4" THICK	\$129.99	-	\$235.99
74 IIIICK	393024	-	393048
1/" THICK	\$185.99	\$235.99	\$337.99
1/2" THICK	393124	393135	393148

#### Superwool Plus Un-Faced Insulation Blanket

The Superwool Plus Un-Faced Insulation Blanket has many uses including: stuffing in holes, replacing stove baffle blankets, insulating a gas liner, smoke chamber parging preparation, and more. This

insulation blanket has an 8 lb. density, and carries UL723 listing.

Stainless Steel Mesh is great for holding the blankets down on the liner when installing, and works well with TherMix!

	24" x 25'	48" x 25'
1/2" THICK	\$130.99 393025	\$238.99 393049
1" THICK	\$157.99 393026	- -





#### Stainless Steel Mesh - 25' Rolls

Stainless Steel Mesh protects and permanently holds insulation blankets when installing liner. The mesh, along with a Make-A-Clamp Kit and Stainless Steel Wire, holds the insulation tightly to the liner - minimizing snagging and tearing of the insulation during liner installation. Stainless Steel Mesh is

constructed with 100% stainless steel and includes a self-tightening feature.

Small Roll fits: 3" - 6" dia. liners Large Roll fits: 7" - 9" dia. liners X-Large Roll fits: 10" - 12" dia. liners

Small	Large	X-Large
\$49.60	\$65.50	\$88.51
391101	391102	391103











#### LINER INSULATION ACCESSORIES



This Stainless Steel Wire is sold in a 1 lb. tub, made with 20 gauge, stainless steel and contains approximately 365 feet. This wire is used to keep mesh down when wrapped around liner during installation.

The Universal Rubber Boot Flashing Kit is used on through-the-roof gas pipe installations on corrugated roofs with 0/12 - 12/12 pitch. This kit includes: rubber boot (23.8" x 21.5"), spacer kit, special storm collar, and mounting screws.

Stainless Steel Wire 11b. tub

\$30.79 391009

**Universal Rubber Boot Flashing Kit** 

\$365.50 200101



The Make-A-Clamp kit comes in either Mini or Large options. The Mini Kit contains: 8 ½' band, three adjustable fasteners, and one band splice. The Large Kit contains: 50' band, 10 adjustable fasteners, and five band splices.

If required, add an extra box of 10 fasteners, for more clamps.

#### Make-A-Clamp Kit

Mini Kit	Large Kit	Extra Fasteners*
\$30.29 391001	\$80.75 391002	\$27.29 391003

\*Box of 10



Don't forget to order some Aluminum Foil Tape! It's used to hold the seams and ends of the insulation, and is great for securing an insulation blanket around a liner.

However, never rely solely on the tape always use the Stainless Steel Mesh Clamps as well. Tape comes in a roll, 3" x 150' roll.

\$29.15 **Aluminum Tape** 391200 Spray Adhesive is only used to start the application of insulation to the liner. temporarily holding it in place so you can apply the mesh, wire, etc.

\$33.40 **Super 77** Spray adhesive 604301













#### **GAS LINE PIPE - GASTITE**

FlashShield™ CSST gas tubing from Gastite supplies natural gas, or liquefied petroleum gas, to appliances with safety and flexibility. FlashShield™ meets strict criteria of both LC1024 and LC1027, and is the only metallically shielded gas piping on the market - providing the highest lightning resistant tubing available. Simple hand tools such as tube cutters, wrenches and utility knives are all that are needed to install FlashShield™, and its components.



#### Must be Gastite Certified to install this product, contact us today to learn more!

- Metallically shielded system dissipates electricity and heat
- Withstands up to nearly 95% of direct lightning strikes
- Two semi-conductive polymer jackets surround a layer of metal mesh for extra protection
- XR3 fittings provide continuity with metal mes
- No additional manufacturer bonding require

	1/2"	3/4"
FlashShield™ Gas Tubing	\$4.00	\$5.82
(Per foot pricing)	380125FS	380225FS



The Jacket Stripper is for cutting and removal of FlashShield™ jacket - allowing for a clean and proper fitting connection.

	1/2"	3/4"
FlashShield™ Jacket Stripper	\$11.81 382012	\$11.83 382034

This Tube Cutter features a stainless steel cutting wheel for a long-lasting, sharp cut. We also stock replacement cutting blades - sold in packs of five.

FlashShield™ Tube Cutter - Small	\$63.85 381104
FlashShield™ Tube Cutter Replacement Blades (packs of 5)	\$21.92 381102





Male Straight Fittings connect FlashShield™ gas tubing to: the gas supply, distribution manifolds, or gas appliances.

	1/2"	3/4"
FlashShield™ Straight Fitting	\$14.80	\$23.67
Male	380312XR	380225XR

Female Straight Fitting connects FlashShield™ gas tubing to: standard, threaded pipes, or fittings.

	1/2"	3/4"
FlashShield™ Straight Fitting Female	\$16.45 382125XR	\$21.93 382225XR











#### **GAS LINE PIPE - GASTITE**

Use this Ball Valve as a shut-off at the appliance when using Flashhield. This valve requires a mechanical fitting to connect with the gas tubing.

	1/2"	3/4"
FlashShield™ Ball Valve	\$29.00 381312	\$43.53 381334





FlashShield™ Termination Fittings are made with cast-iron and galvanized steel, and are able to mount to a floor or wall. They connect and terminate FlashShield™ gas tubing to standard threaded pipes or fittings.

	'/ <sub>2</sub> ''	3/4''
FlashShield™ Termination Fitting	\$20.00 380412XR	\$25.10 380434XR

#### **DRYER DUCTING**

DryerFlex<sup>TM</sup>, a safe and effective airflow-efficient dryer transition duct, combines the ease of use and flexibility of wire bound foil flex hose with semi-rigid aluminum flex. It simplifies dryer connections and protects against dangerous kinks and bends. Other ducts bend and kink, restricting the airflow and allowing lint to accumulate in the dryer exhaust system to become a fire hazard.

	4'	8'	25'
DryerFlex	\$8.45	\$16.80	\$52.07
	DFLX4	DFLX8	DFLX25





These 100% stainless steel clamps come with a multi-driver screw head (flat, phillips and hex) making the Dryer Clamps easy to install, delivering a more durable and solid dryer connection.

Stainless Steel Hose Clamps - 4 1/2"	\$25.14
Packs of 20	DC420

The Defender Access+ opens to provide easy access for cleaning and maintenance. There's no need to unscrew and remove the Defender Access+ from the wall. The access gate is held in place by a drop-notch connection, making it easy to access the ductwork with brushes and cleaning tools.

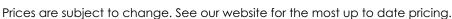
The Defender Access+ with vertical bars protects against pests entering the dryer exhaust system. Available in two sizes, 6.5" wide and 8" wide. Installation is easy!

	Brown	Tan	White
The Defender Vent Guard – 6.5"	\$32.40	\$32.40	\$32.40
	DFRP6B	DFRP6T	DFRP6W
The Defender Vent Cover – 8"	\$35.00	\$35.00	\$35.00
	DFR8B	DFR8T	DFR8W









## CHIMNEY LINERS & PIPES



White

#### DRYER DUCTING

Engineered for a quick, perfect fit in any exterior wall, this stylish, well-built vent exceeds all requirements for safe venting. Galvanized steel and powder coated, available in white, tan and brown with intrusion resistant damper and magnets.



**Brown** 

#### Dryer Wall Vent, Flush Mount - 4"

\$32.08 \$30.24 \$30.24 DWV4B DWV4T DWV4W



The LintAlert enhances home safety plans and generates return business by monitoring for dryer exhaust system problems. As lint naturally builds up over time, LED indicators show changes in dryer performance which can be monitored via smart phone.

LintAlert - Pro Plus	\$81.00 ALRT-PRO
LintAlert Leak Sensor	\$27.95 LS6



Tan

This Wide Mouth Vent Hood has a removable screen for easy cleaning, and includes a flapper mechanism that helps seal out cold air as well as insects.

Wide Mouth Vent Hood - 4"	\$8.63
Wide Mouiti Verii nood - 4	560003



The Universal Bird Guard keeps birds and pests out of the dryer vent. When installed, it covers 3" - 4" wall mounted dryer vent hoods.

Universal Bird Guard	\$9.59
Universal Bila Guala	560005



The Louvered Vent Hood is a low-profile, dryer vent cover - designed to seal out animals, insects, and rain. The flaps open when the dryer is running, and close when shut-off.

Lauvarad	Vent Hood - 4"	\$6.95
Louveled	veni nood - 4	560004







# DAMPERS, CAPS & FANS

80 - 113

# FEATURED: CUSTOM METAL SHOP

Our team of experts are ready to provide a wide range of custom products and solutions including caps, chase tops, and parts of all shapes and sizes! We're proud to offer high-quality metal goods while delivering the exceptional customer service that you deserve, and have come to expect from Lindemann Chimney!

92

83

THE ENERGY TOP



90

SANDKUHL POT TOPPERS



95

SMARTSTACK CAPS

The Energy Top is virtually invisible from the ground when installed and is excellent at sealing out rain, snow, sleet, and debris!

Sandkuhl Pot Toppers are hand-crafted in the U.S.A., and are available in a wide range of styles and finishing glosses to bring style to any home! Made with stainless steel and available in convenient, stackable, packs of four. The ideal cap for busy technicians! Don't go to work without them.



#### **TOP SEALING DAMPERS**

# U.S. FIREPLACE PRODUCTS

U.S. Fireplace Products Top Sealing Dampers

Lindemann Chimney Supply is proud to offer the industry's premier line of top sealing dampers from U.S. Fireplace Products! These high-quality dampers are designed by professional chimney sweeps and guaranteed to provide an energy efficient, and costeffective option when sealing the top of your chimney. These five different damper options provide a wide range of sizes and available accessories, which allows you to find the perfect fit!

The NFPA 211 requires that a rain or chimney cap be installed by a qualified chimney professional on chimneys to prevent moisture from rain and snow to be absorbed into the inner flue tile, outer bricks, and mortar. When this trapped moisture goes through a freeze/thaw cycle the integrity of the chimney's structure becomes compromised, creating a safety hazard. Home heating and cooling costs can escalate when a proper damper is not installed, allowing air to escape through the chimney flue. At the same time, wildlife, insects, and debris can create further hazards inside an uncovered chimney flue. Damper displays are available for showrooms and home shows.

#### Energy Efficient Top Sealing Dampers Save You Money!



Size of Home	& Estimated Ye	arly Cost to He	at and Cool (di	irectly below)
1000 Sq. Ft.	2000 Sq. Ft.	3000 Sq. Ft.	4000 Sq. Ft.	5000 Sq. Ft.
\$986	\$1450	\$1700	\$2200	\$3200





Yearly Savings Af	ter Installing	g an Efficier	nt Top Mou	nt Chimney	Damper
10% Damper Leakage	\$99	\$145	\$170	\$400	\$500
20% Damper Leakage	\$197	\$290	\$340	\$800	\$1000
30% Damper Leakage	\$296	\$435	\$510	\$1200	\$1500



These numbers are strictly to illustrate an example of the energy-saving potential. Total cost savings will depend on the home size, fuel costs, climate, and method of heating.







Product Sales Brochures, and Damper Displays available! Call for more details!

800.722.7230 | ONLINE ORDERING LINDEMANNSUPPLY.COM 📵









#### THE TOP DAMPER





The Top Damper seals out rain, snow, and sleet while sealing in "paid" heat and air conditioning. In its closed position, it is virtually invisible from the ground. The stainless steel and lightweight aluminum design ensures that it won't rust or stain your chimney. The Top Damper doesn't require a chimney fire safety device, cutting costs and saving time! The Top Damper's lightweight aluminum lid allows the damper to open higher and close easier, as well as decrease stress on the springs.

#### THE TOP DAMPER SIZING

	FLUE TILE DIMENSIONS
8" X 8" FITS	6" X 6" - 9" X 9"
8" X 17" FITS	6" X 14" - 9" X 17½"
9" X 13" FITS	6" X 9" - 9½" X 9½"
13" X 13" FITS	9" X 9" - 12½" X 12½"
13" X 18" FITS	9" X 14" - 12½" X 17½"
18" X 18" FITS	14" X 14" - 17½" X 17½"



#### Stainless Steel & Aluminum Construction

- No Fusible Link / Quick & Easy Install
- Energy Efficient / Tight Seal
- High Opening / Better Drafting
- All Seasons Protection
- **Economical Pricing**
- Easily Accessible Handle
- Lifetime Warranty
- Sales Brochures Available

The RS Adapter (sold separately) can be used to convert The Top Damper to fit a round liner or solidpack, class "A" chimney pipe. This damper comes with installation kit, 29' stock cable and handle. The Top Damper carries a limited lifetime warranty, and has available accessories. The Top Damper cannot be used with gas logs.

#### Case Quantity for Top Dampers - 5

#### **Purchase Quantity**

	1 - 4	5 - 9	10+
8" x 8"	\$163.03	\$152.12	\$144.50
	102688	102688	102688
8" x 17"	\$220.50	\$205.06	\$194.82
	102687	102687	102687
9" x 13"	\$174.56	\$160.59	\$154.19
	102693	102693	102693
13" x 13"	\$180.07	\$163.86	\$158.95
	102633	102633	102633
13" x 18"	\$229.69	\$211.31	\$204.97
	102638	102638	102638
18" x 18"	\$266.43	\$250.45	\$237.92
	102618	102618	102618

Top Damper Install Kit - No Cable*	\$26.00 102801
Top Damper Hardware Kit - 50' Cable*	\$60.00 102800
<b>50' Cable</b> Fits all sizes	\$26.00 102504
Damper Cable Shield - 4'	\$22.68 120600

\*Pull chain assembly, keyhole bracket, two nail anchors, allen wrench, and installation instructions. Top Damper Hardware Kits come with conduit tube and cotter pin.









#### THE TOP DAMPER PLUS



- Stainless Steel & Aluminum Construction
- No Fusible Link / Quick & Easy Install
- Energy Efficient / Tight Seal
- High Opening / Better Drafting
- All Seasons Protection
- **Economical Pricing**
- Easily Accessible Handle
- Lifetime Warranty
- Sales Brochures Available

The Top Damper Plus combines the efficiency of The Top Damper with the added protection of a stainless steel cap. This damper seals out rain, snow, and sleet while sealing in "paid" heat and air conditioning, but also provides added animal and debris control. The Top Damper Plus does not require a fire safety device, is made of the same material as The Top Damper allowing for easy operation, and comes completely assembled and ready to install.

Available with %" California Mesh Add "CA" to desired part number when ordering!

#### THE TOP DAMPER PLUS SIZING

	FLUE TILE DIMENSIONS
8" X 8" FITS	6" X 6" - 9" X 9"
8" X 17" FITS	6" X 14" - 9" X 17½"
9" X 13" FITS	6" X 9" - 9½" X 9½"
13" X 13" FITS	9" X 9" - 12½" X 12½"
13" X 18" FITS	9" X 14" - 12½" X 17½"
18" X 18" FITS	14" X 14" - 17½" X 17½"





The RS Adapter (sold separately) can be used to convert The Top Damper Plus to fit a round liner or solid-pack, class "A" chimney pipe. This damper comes with installation kit, 29' stock cable and handle. The Top Damper Plus carries a limited lifetime warranty, and has available accessories. The Top Damper Plus cannot be used with gas logs.

	Purchase Quantity	
	1-9	10+
8" x 8"	\$240.39 102788	\$204.33 102788
8" x 17"	\$294.10 102787	\$249.99 102787
9" x 13"	\$243.98 102793	\$207.38 102793
13" x 13"	\$261.36 102733	\$222.16 102733
13" x 18"	\$310.47 102738	\$263.90 102738
18" x 18"	\$388.73 102718	\$330.42 102718

Top Damper Install Kit - No Cable*	\$20.52 102801
Top Damper Hardware Kit - 50' Cable*	\$38.92 102800
<b>50' Cable</b> Fits all sizes	\$20.66 102504
Damper Cable Shield - 4'	\$22.68 120600

\*Pull chain assembly, keyhole bracket, two nail anchors, allen wrench, and installation instructions. Top Damper Hardware Kits come with conduit tube and cotter pin.













#### **ENERGY TOP DAMPER**





The Energy Top damper is an energy saving, easy-toinstall, top sealing damper that saves on home heating and cooling costs. This damper is so effective, the cost is recouped within 1-3 years! What makes the Energy Top Damper so unique is the soft, pliable, rubber gasket seal attached to the frame that compresses and conforms to the lid when closed. This strong, flexible barrier protects against all elements! Designed with a lightweight aluminum lid and stronger spring, this damper is easier to open and close while still creating an air-tight seal at the top of the chimney.

#### **ENERGY TOP DAMPER SIZING**

	FLUE TILE DIMENSIONS
8" X 8" FITS	7" X 7" - 10" X 10"
8" X 17" FITS	7" X 15" - 10" X 18"
9" X 13" FITS	7" X 10" - 10" X 13"
13" X 13" FITS	10" X 10" - 13" X 13"
13" X 18" FITS	10" X 15" - 13" X 18"
18" X 18" FITS	15" X 15" - 18" X 18"



#### **Preferred By Chimney Professionals**

- Stainless Steel & Aluminum Construction
- No Fusible Link / Quick & Easy Install
- 100% Seal / Energy Efficient
- High Opening / Better Drafting
- All Seasons Protection
- Easily Accessible Handle
- Lifetime Warranty
- Sales Brochures Available

The RS Adapter (sold separately) can be used to convert the Energy Top Damper to fit a round liner or solid-pack, class "A" chimney pipe. This damper comes with installation kit, 29' stock cable and handle. The Energy Top carries a limited lifetime warranty, and has available accessories. The Energy Top cannot be used with gas logs.

#### Case Quantity for Energy Top Dampers - 5

#### **Purchase Quantity**

	1-4	5-9	10+
8" x 8"	\$171.30	\$154.17	\$145.61
	102288	102288	102288
8" x 17"	\$214.13	\$192.72	\$182.01
	102287	102287	102287
9" x 13"	\$186.92	\$168.23	\$158.88
	102293	102293	102293
13" x 13"	\$193.98	\$174.59	\$164.89
	102233	102233	102233
13" x 18"	\$234.80	\$211.32	\$199.58
	102238	102238	102238
18" x 18"	\$263.52	\$237.16	\$223.99
	102277	102277	102277

Energy Top Install Kit - No Cable*	\$24.00 102900
Energy Top Hardware Kit - 50' Cable*	\$48.00 102902
<b>50' Cable</b> Fits All Sizes	\$18.54 102504
Damper Cable Shield - 4'	\$22.68 120600

\*Pull chain assembly, keyhole bracket, silicone, two nail anchors, allen wrench, and installation instructions.











#### **ENERGY TOP PLUS DAMPER**





The Energy Top Plus damper combines the efficiency of the Energy Top with the added protection of a stainless steel cap. This damper seals out rain, snow, and sleet while sealing in "paid" heat and air conditioning, but also provides added animal and debris control. The Energy Top Plus does not require a fire safety device, is made of the same material as the Energy Top allowing for easy operation, and comes completely assembled and ready

#### Available with 5/8" California Mesh Add "CA" to desired part number when ordering!

#### **ENERGY TOP PLUS DAMPER SIZING**

	FLUE TILE DIMENSIONS
8" X 8" FITS	7" X 7" - 10" X 10"
8" X 17" FITS	7" X 15" - 10" X 18"
9" X 13" FITS	7" X 10" - 10" X 13"
13" X 13" FITS	10" X 10" - 13" X 13"
13" X 18" FITS	10" X 15" - 13" X 18"
18" X 18" FITS	15" X 15" - 18" X 18"



#### **Preferred By Chimney Professionals**

- Stainless Steel & Aluminum Construction
- No Fusible Link / Quick & Easy Install
- 100% Seal / Energy Efficient
- High Opening / Better Drafting
- All Seasons Protection
- Easily Accessible Handle
- Lifetime Warranty
- Sales Brochures Available

The RS Adapter (sold separately) can be used to convert the Energy Top Plus to fit a round liner or solid-pack, class "A" pipe. This damper comes with installation kit, 29' stock cable and handle. The Energy Top Plus carries a limited lifetime warranty, and has available accessories. The Energy Top Plus cannot be used with gas logs.

	Purchase Quantity		
	1-9	10+	
8" x 8"	\$287.56 102388	\$244.42 102388	
8" x 17"	\$382.71 102387	\$325.30 102387	
9" x 13"	\$318.39 102393	\$270.63 102393	
13" x 13"	\$339.65 102333	\$288.71 102333	
13" x 18"	\$379.52 102338	\$322.59 102338	
18" x 18"	\$494.34 102377	\$420.19 102377	

Energy Top Install Kit - No Cable*	\$20.52 102900
Energy Top Hardware Kit - 50' Cable*	\$36.32 102902
<b>50' Cable</b> Fits All Sizes	\$20.66 102504
Damper Cable Shield - 4'	\$22.68 120600

<sup>\*</sup>Pull chain assembly, keyhole bracket, silicone, two nail anchors, allen wrench, and installation instructions.













#### **SEAL TIGHT DAMPER**





The Seal Tight damper is a low-profile, top mounted damper constructed of rustproof stainless steel and lightweight aluminum. Designed with a two part, hightech gasket system, this damper provides an extremely effective, air tight seal. It features a liquid gasket, which hardens to form an efficient seal. The primary gasket sits in a channel inside the damper frame, while the secondary, liquid gasket, sits underneath the front portion of the damper lid. These two gaskets provide the most efficient seal possible!

- Energy Efficient / Tight Seal
- Designed with Two Gaskets
- All Seasons Protection
- **Economical Pricing**
- Defaults to Open Position
- Easily Accessible Handle
- Lifetime Warranty
- Sales Brochures Available

This damper comes with installation kit, 29' stock cable and handle. The Seal Tight carries a limited lifetime warranty, and has available accessories. The Seal Tight cannot be used with gas logs.

#### **SEAL TIGHT DAMPER SIZING**

		FLUE TILE	DIMENSIONS
8" X 8" FITS	Fits inside flue from:	6¾" X 6¾"	- 9" X 9"
8" X 17" FITS	Fits inside flue from:	61/4" X 141/2"	- 8¾" X 16¾"
9" X 13" FITS	Fits inside flue from:	6½" X 10½"	- 9" X 12¾"
12" X 16" FITS	Fits inside flue from:	91/4" X 13"	- 11¾" X 15½"
13" X 13" FITS	Fits inside flue from:	101/8" X 101/8"	- 12¾" X 12¾"
13" X 18" FITS	Fits inside flue from:	95/8" X 15"	- 12¾" X 17½"
18" X 18" FITS	Fits inside flue from:	15" X 15"	- 17¾" X 17¾"

	Purchase Quantity					
	1-4	5-9	10+			
8" x 8"	\$155.72	\$147.93	\$140.15			
	102088	102088	102088			
8" x 17"	\$173.70	\$165.02	\$156.33			
	102087	102087	102087			
9" x 13"	\$156.28	\$148.47	\$140.66			
	102093	102093	102093			
12" x 16"	\$204.08	\$193.87	\$183.67			
	102026	102026	102026			
13" x 13"	\$163.59	\$155.41	\$147.23			
	102033	102033	102033			
13" x 18"	\$224.33	\$208.07	\$191.43			
	102038	102038	102038			
18" x 18"	\$254.12	\$241.41	\$228.70			
	102077	102077	102077			



Seal Tight Damper - (8" x 8") Cable	\$24.00 102505
Sealtight Damper (8" x 17" & 18" x 18") Cable	\$24.00 102506
Sealtight Damper Cable All Other Sizes	\$24.00 102502
Seal Tight Install-Kit - No Cable*	\$24.00 102503
Damper Cable Shield - 4'	\$22.68 120600

\*Pull chain assembly, keyhole bracket, silicone, two nail anchors, allen wrench, and installation instructions.









#### **ACCESS PLATES & RS ADAPTERS**

The Top Damper, The Top Damper Plus, Energy Top, Energy Top Plus



These Access Plates and RS Adapters are designed to work with the Energy Top, Energy Top Plus, The Top Damper and The Top Damper Plus. The Access Plates make removing these dampers quick and easy for cleaning and maintenance. Holes are pre-drilled in the Access Plates - the bases of the Energy Top Dampers or Top Dampers will need to be drilled when attaching.

The RS Adapter converts these top sealing dampers to cover round flue tiles and are made of stainless steel.

#### **Access Plates**

8" :	x 8"	9" x 13"	8" x 17"	13" x 13"	13" x 18"	18" x 18"
	).78	\$54.52	\$59.52	\$55.11	\$55.11	\$59.52
	! <mark>488</mark>	102483	102487	102433	102438	102477

#### **RS Adapters**

8" x 8" - 6"	8" x 8" - 7"	8" x 8" - 8"	13" x 13" - 9"	13" x 13" - 10"	13" x 13" - 11"	13" x 13" - 12"
\$60.84	\$95.15	\$67.42	\$79.00	\$84.50	\$85.46	\$97.35
120306	120307	120308	120309	120310	120311	120312

#### **ACCESS PLATES & CABLES**

Seal Tight

These Access Plates, 30' Cables, and 50' Cables are designed to work with the Seal Tight Damper. The Access Plates make removing the Seal Tight Damper quick and easy for cleaning and maintenance. Access Plates and Seal Tights have pre-drilled holes. The pre-drilled holes on the Seal Tights are slightly larger than the tapped holes in Access Plates for easy fitting!



	8" x 8"	8" x 17"	9" x 13"	12" x 16"	13" x 13"	13" x 18"	18" x 18"
30' Cable	\$18.34	\$14.12	\$16.98	\$16.98	\$16.98	\$16.98	\$14.12
	102305	102306	102302	102302	102302	102302	102306
50' Cable	\$22.02	\$17.23	\$21.22	\$21.22	\$21.22	\$21.22	\$17.23
	102505	102506	102502	102502	102502	102502	102506
Access Plate	\$35.27	\$38.58	\$35.27	\$38.58	\$39.50	\$38.58	\$47.40
	102188	102187	102193	102126	102133	102138	102177









#### THE PREMIER DAMPER CAP



Available with 5/8" California Mesh

The Premier Damper Cap is made of 304 stainless steel, has a removable lid for easy access when cleaning, and features an insulated damper cap! The lid provides protection from the elements, limiting ice and snow build-up.

The insulated damper cap is constructed with  $\frac{1}{2}$ " thick insulation, inserted between two pieces of 24 gauge, 304 stainless steel. This fortified insulation prevents home heating

#### THE PREMIER DAMPER CAP SIZING

		FLUE TILE OUTER D	IMENSIONS
9" X 9"	Damper fits	8" X 8" - 10	O" x 10"
9" X 13"	Damper fits	8" X 12" - 10	O" x 14"
12" X 12"	Damper fits	11" X 11" - 1:	2" X 12"
12" X 16"	Damper fits	11" X 15" - 13	3" X 17"
13" X 13"	Damper fits	13" X 13" - 1	4" X 14"
13" X 18"	Damper fits	12" X 17" - 1	4" X 19"
16" X 16"	Damper fits	15" X 15" 1	7" X 1 <i>7</i> "
18" X 18"S	Damper fits	17" X 17" - 19	9" X 19"

and cooling costs from escalating by keeping air from escaping through the chimney flue. The damper cap is sealed tightly with a gasket and bonded with silicone, both of which are made to withstand temperatures ranging from -85° to 450° F. The Premier Damper Cap includes a 50' cable, and is made standard with 3/4" expanded mesh screening, with available California 5/8" mesh screening. This product comes with a lifetime guarantee.

9" x 9"	9" x 13"	12" x 12"	12" x 16"	13" x 13"	13" x 18"	16" x 16"	18" x 18"
\$229.50	\$234.53	\$245.33	\$280.20	\$270.88	\$280.20	\$296.70	\$296.70
PDC99	PDC913	PDC1212	PDC1216	PDC1313	PDC1318	PDC1616	PDC1818

#### **DROP-IN DAMPER**

These Drop-In Dampers are made of 304 stainless steel, and can be used on round, square or rectangle flue tiles. These dampers can also be used with flexible or rigid stainless steel liner, factory built chimneys, and solid pack chimney liner. They are ideal for installations where a standard top mounting damper is not suitable, and can be used with rain caps, top kits, and other accessories. These Drop-In Dampers are recessed 6", include a 50' cable, and come with a lifetime warranty.

6" dia.	7" dia.	8" dia.	8" x 13"	9" dia.	10" dia.
\$159.56 PDD6	\$156.66 PDD7	\$169.48 PDD8	\$142.39 PDD813	\$191.01 PDD9	\$181.82 PDD10
11" dia.	12" dia.	12" x 12"	13" x 13"	14" dia.	16" dia.









#### FIREPLACE THROAT DAMPERS

#### **VESTAL FIREPLACE DAMPER**



ITEM #	THROAT DIMENSIONS	OVERALL DIMENSIONS
850324	24" F X 18" B X 10" D	28" F X 21" B X 13.5" D X 6" H
850330	30" F X 23" B X 10" D	34" F X 25.75" B X 13.5" D X 6" H
850333	33" F X 26" B X 10" D	37" F X 29.75" B X 13.5" D X 6" H
850336	36" F X 29" B X 10" D	40" F X 32.75" B X 13.5" D X 6" H
850342	42" F X 35" B X 10" D	46" F X 38.75" B X 13.5" D X 6" H

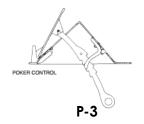
24"	30"	33"	36"	42"
\$111.53	\$130.00	\$134.79	\$147.46	\$177.58
850324	850330	850333	850336	850342

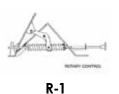
F = front width

B = back width

D = depthH = height

> More damper sizes are available. call us today!





C-5 Chain Control Damper Handle	\$21.44 850305
P-3 Damper Control - Poker Style	\$27.83 850303
R-1 Damper Control - Rotary Style	\$72.07 850304

#### Replacement Cast-Iron Damper Valve Plate

28.5" x 7"	34.5" x 7"	40.5" x 7"
\$68.79	\$71.65	\$82.60
850436	850442	850448

#### Replacement Steel Damper Valve Plate

28.5" x 7"	34.5" x 7"	40.5" x 7"
\$61.32	\$70.92	\$70.84
850436\$	850442S	850448\$

#### SPIN & BAROMETRIC DAMPERS



Spin Dampers have a removable handle that spins the damper open or closed. To install, you will first need to drill holes for the damper handle. To remove the handle, simply turn it to unlock and slide the handle out. Tier pricing is available, contact us for details.

6"	8"
\$10.25	\$12.88
351506	351508

These Barometric Dampers allow air to mix with the heated gas produced from your furnace or boiler. As a result, this alleviates the difference in pressure between the interior room and the inside of your appliance, creating a more stabilized and safe combustion of fuel. These dampers are constructed with galvanized steel, must be installed in a tee snout, and provide settings from .02" - .08".

	4"	5"	6"	7"	8"
T -	54.99	\$53.79	\$57.69	\$70.95	\$101.25
	0304	400305	400306	400307	400308













#### Can only be used with Universal Chimney Caps (Below)

#### UNIVERSAL DAMPER KITS

The Universal Damper Kit is an adjustable, high-temperature damper plate which includes: high-temperature fiberglass gasket, damper plate with spring assembly, steel cable, and ball chain with weighted handle. This Universal Damper Kit was designed for easy operation, built in the USA, and comes with a lifetime guarantee.

13" x 13"	13" x 20 ½"
\$195.99	\$212.99
150837	150838



Multi packs are available in most sizes. 13" x 13" caps are available in 5 packs, 13" x 20" caps are available in 4 packs. All caps have a removable lid!

- **Anchors for Windy Conditions**
- Made in the USA
- Inside Anchor Needs No Tools to Install
- Raised Flue Liner Not Required

#### UNIVERSAL CHIMNEY CAP

The Universal Chimney Cap combines durability and function with its unique, inside anchoring system, making it the ideal choice for windy conditions. This chimney cap can also be used on chimneys with or without an exposed flue tile. The Universal Cap is constructed with durable, 16 gauge, 3/4" expanded metal-diamond mesh and a 24 gauge, stamped steel lid. This cap is available in stainless steel or galvanized black finishes, multi-packs, and %" California mesh screening. The Universal Chimney Cap fits both oval and rectangular flues. When built with stainless steel, this product comes with a lifetime warranty, while galvanized black comes with a seven-year warranty.

#### **UNIVERSAL CHIMNEY CAP**

ADJUSTABLE SIZING			
13" x 13" damper fits:	8" x 8" - 13" x 13"		
13" x 20" damper fits:	8" x 15" - 13" x 20"		

	13" x 13"	13" x 20"
Galvanized - ¾" Mesh	\$67.99 150834	\$123.99 150836
Galvanized - 5%" California Mesh	\$71.99 150834CA	\$140.99 150836CA
Stainless Steel - 3/4" Mesh	\$179.99 150833	\$191.99 150835
Stainless Steel - 5/8" California Mesh	\$186.99 150833CA	\$174.99 150835CA
Galvanized Multi Pack - ¾" Mesh	\$291.99 150834-5	-
Galvanized Multi Pack - 5/8" California Mesh	\$328.99 150834CA-5	\$396.99 150836CA-4
Stainless Steel Multi Pack - 3/4" Mesh	\$802.99 150833-5	- -
Stainless Steel Multi Pack - 5/8" California Mesh	\$807.99 150833CA-5	\$655.99 150835CA-4























# **CUSTOM METAL SHOP**







#### Whatever the job demands

you can trust in Lindemann Chimney to deliver custom metal products built with precision and care!

We pride ourselves on our ability to craft metal products in any shape, style, and color to meet your individual needs. We aim to exceed your expectations on every order, and guarantee our superior craftsmanship.







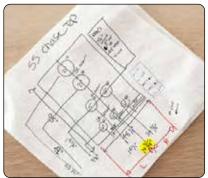






Lindemann Chimney has a full custom metal shop that can build caps, chase tops, or custom parts to fit your job. We fabricate to your specifications in Stainless Steel, Galvanized or Copper. If you can dream it, we can build it!









TO REALITY

#### ORDERING CUSTOM CAPS





Galvanized



Copper





Hip & Ridge






Flat



Copper




**Top Mount** 



**Outside Mount** 





Available Heights: 8", 10", or 12"

14" & 16" Upcharge

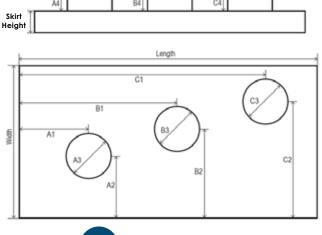


#### **ORDERING CHASE TOPS**

Galvanized



MATERIAL



**MEASUREMENTS** 





#### **CUSTOM ORDER HY-C CAPS**

#### HY-C Band-Around Brick Caps Available in Custom Sizes & Styles!

The HY-C Band-Around Brick Caps are only available in stainless steel or aluminum and up to 38" wide and 86" long. The lid overhangs approximately three inches and the cover attaches securely to the chimney with a  $2\,1/4$ " draw band. This cap comes with four adjustable corner clamps which provide ample flexibility for proper fit.

#### What is needed to create your custom cap?

- Width of Crown
- · Length of Crown
- Tile Height
- Material: Stainless Steel or Aluminum



Custom Caps Do Not Qualify for Free Shipping.

#### SHELTERPRO CHIMNEY CAPS



The ShelterPro Chimney Cap is constructed with 100% 304 stainless steel, and built to withstand any weather conditions. This cap is ideal for oil, coal, or wood burning fireplaces and features a stainless steel, 24 gauge lid, with scalloped corners, and roll-formed edges. This cap also has 18 gauge, 3/4" expanded stainless steel mesh and a 16 gauge, stainless steel base. The slotted, hex-head bolts work with the unique, corner mounting attachments designed to provide the securest possible fit to a masonry flue tile. The ShelterPro Chimney Cap requires no assembly, is available in 5/8" California mesh screening, and has a lifetime limited warranty.

- Made in the USA
- 100% 304 stainless steel
- 7" high screen
- Unique corner mounting attachment provides securest fit to a masonry flue tile
- Lifetime limited warranty

#### SHELTERPRO CHIMNEY CAP SIZING

# (FLUE TILE OUTER DIMENSIONS) 9" x 9" cap fits OD liner: 7½" x 7½" - 9½" x 9½" 9" x 13" cap fits OD liner: 7½" x 11½" - 9½" x 13½" 9" x 18" cap fits OD liner: 7½" x 16½" - 9¼" x 18¼" 13" x 13" cap fits OD liner: 11½" x 11½" - 13½" x 13½" 13" x 18" cap fits OD liner: 11½" x 16½" - 13¼" x 18¼" 18" x 18" cap fits OD liner: 16½" x 16½" - 18¼" x 18¼"

#### Available with 5/8" California Mesh

9" x 9"	9" x 13"	9" x 18"	13" x 13"	13" x 18"	18" x 18"
\$113.59	\$126.19	\$140.19	\$155.79	\$171.39	\$188.49
150499	150493	150498	150433	150438	150488

Shelter Pro Slip in Leg Kit - Stainless Steel

\$18.99 150400









#### **SMARTSTACK MULTI-PACK, SINGLE FLUE CAPS**





- Designed for all season protection
- Made in the USA
- 100% 304 stainless steel
- Multi-pack design allows for easy truck storage
- Easy assembly, lid attaches in seconds with wing nuts
- 16 gauge, stainless steel base for extra strength
- Limited lifetime warranty

SmartStack Lea Kits Available! Call for More Details!

#### **SMARTSTACK CAP SIZING**

(FLUE TILE OUTER DIMENSIONS)				
9" x 9" cap fits:	7½" x 7½" - 9½" x 9½"			
9" x 13" cap fits::	7½" x 11½" - 9½" x 13½"			
9" x 18" cap fits:	7½" x 16½" - 9¼" x 18¼"			
12" x 12" cap fits:	10½" x 10½" - 12½" x 12½"			
13" x 13" cap fits::	11½" x 11½" - 13½" x 13½"			
13" x 18" cap fits:	11½" x 16½" - 13¼" x 18¼"			
18" x 18" cap fits::	16½" x 16½" - 18¼" x 18¼"			

Our best selling SmartStack Chimney Caps are multipack, single flue caps built with 100%, 304 stainless steel, and designed to withstand the toughest weather conditions! The multi-pack configuration allows these caps to be stacked with nested bases, which reduces storage costs. They are designed for oil, coal, or wood burning fireplaces.

#### These high-quality caps come in packs of four and feature:

- 24 gauge, stainless steel lid with scalloped corners and roll-formed edges
- 18 gauge, 3/4" expanded metal stainless steel mesh
- 16 gauge, stainless steel base for added durability

Included with this product are pointed, stainless steel, slotted hex-head bolts used with the side mounting attachment which provides a secure fit to masonry flue tiles. These SmartStack Chimney Caps come with a limited lifetime warranty.

#### SmartStack Multi-Pack, Four Caps

9" x 9"	9" x 13"	9" x 18"	12" x 12"	13" x 13"	13" x 18"	18" x 18"
\$268.13	\$343.89	\$486.79	\$375.77	\$425.83	\$484.68	\$503.63
720909	720913	720918	721212	721313	721318	721818

SmartStack Hardware Pack	\$35.99 721506
--------------------------	-------------------







#### HY-C SINGLE FLUE CAPS

#### Stainless Steel, Single Flue Chimney Caps:

constructed of 100% 304 stainless steel, and designed to withstand the toughest of weather conditions.

Galvanized, Single Flue Chimney Caps: powder coated black, making them scratch resistant and increasingly more rust resistant than painted caps.

Copper, Single Flue Chimney Caps: copper finish, which will age to a patina, blending with other copper features of the house, such as gutters or trim.

These chimney caps are ideal for oil, coal, or wood burning fireplaces. The Stainless Steel and Copper Caps come with a lifetime warranty, the Galvanized Steel Caps come with a seven-year warranty.

#### These chimney caps' high-quality design includes:

- 24 gauge lids with scalloped corners and rollformed edges
- 18 gauge, 3/4", expanded mesh screenings, turned inward for extra protection
- 16 gauge bases for extra durability

What makes these chimney caps unique are the mounting attachments that use slotted, hex-head bolts to provide a secure and reliable fit. A clampon, stainless steel cap is also offered! These caps are made in the USA, and deliver a durable, costeffective chimney cap solution.

Don't see the size you're looking for? Call us today for custom orders and additional sizing options!

#### Round, Stainless Steel Single Flue Caps



#### **ROUND. STAINLESS STEEL SINGLE FLUE CAPS - SIZING**

(FLUE TILE	OUTER DIMEN	isions)		
10" cap fits:	91/2	" - 10½"		
12" cap fits::	11½" - 12½"			
14" cap fits:	131/2	2" - 14½"		
10"	12"	14"		
\$177.99 151010	\$194.79 151012	\$211.59 151014		

#### Round, Stainless Steel Single Flue Caps - Leas

#### **ROUND. STAINLESS STEEL SINGLE FLUE CAPS - LEGS SIZING**

(FLUE TILE OUTER DIMENSIONS)					
10" cap fits:	9½" - 10½"				
12" cap fits::	11½" - 12½"				
14" cap fits:	13½" - 14½"				

10"	12"	14"
\$198.99	\$217.69	\$236.39
150110	150112	150114














#### **HY-C SINGLE FLUE CAPS**

#### Round, Stainless Steel Single Flue Caps - Clamp-On



#### **ROUND, STAINLESS STEEL SINGLE FLUE CAPS** - CLAMP-ON SIZING

(FLUE TILE OUTER DIMENSIONS)					
4" cap fits OD liners:	3½" - 4½"				
5" cap fits OD liners:	4½" - 5½"				
6" cap fits OD liners:	51/2" - 61/2"				
7" cap fits OD liners:	61/2" - 71/2"				
8" cap fits OD liners:	7½" - 8½"				
9" cap fits OD liners:	8½" - 9½"				
10" cap fits OD liners:	9½" - 10½"				
12" cap fits OD liners:	11½" - 12½"				
14" cap fits OD liners:	13½" - 14½"				

4"	5"	6"	7"	8"	9"	10"	12"	14"	
\$88.99	\$89.99	\$91.99	\$93.99	\$95.99	\$113.99	\$114.99	\$133.99	\$152.99	
150504	150505	150506	150507	150508	150509	150510	150512	150514	

#### Square, Stainless Steel Single Flue Caps

#### **SQUARE, STAINLESS STEEL** SINGLE FILLE CAP SIZING

SINGLE FLUE CAP SIZING				
(FLUE TILE OUTER DIMENSIONS)				
9" x 9" cap fits	7½" x 7½"- 9½" x 9½"			
9" x 13" cap fits	7½" x 11½"- 9½" x 13½"			
9" x 18" cap fits	7½" x 16½"- 9¼" x 9¼"			
11" x 11" cap fits	9¾" x 9¾"- 12" x 12"			
12" x 16" cap fits	10" x 14"- 12½" x 16¼"			
13" x 13" cap fits	11½" x 11½"- 13½" x 13½"			
13" x 18" cap fits	11½" x 16½"- 13¼" x 18¼"			
15" x 15" cap fits	13¾" x 13¾"- 16" x 16"			
18" x 18" cap fits	16½" x 16½"- 18" x 18"			



Available with 5%" California Mesh

9" x 9"	9" x 13"	9" x 18"	11" x 11"	12" x 16"	13" x 13"	13" x 18"	15" x 15"	18" x 18"
\$127.39	\$146.89	\$185.99	\$166.49	\$224.29	\$205.59	\$264.39	\$244.79	\$283.99
150199	150193	150198	150111	150126	150133	150138	150155	150188







#### GALVANIZED SINGLE FLUE CAPS



#### Round, Galvanized Single Flue Caps

#### **ROUND, GALVANIZED** SINGLE FLUE CAP SIZING

(FLUE TILE OUTER DIMENSIONS)					
8" cap fits OD liners	7½" - 8½"				
10" cap fits OD liners	9½" - 10½"				
12" cap fits OD liners	11½" - 12½"				
14" cap fits OD liners	13½" - 14½"				
16" cap fits OD liners	15½" - 16½"				
18" cap fits OD liners	17½" - 18½"				

	10"	12"	14"	16"	18"
3/4" Mesh	\$102.59 151110	\$110.99 151112	\$119.29 151114	-	-
%" California Mesh	\$116.09 CBC10CA	\$121.89 CBC12CA	\$127.49 CBC14CA	\$133.19 CBC16CA	\$138.89 CBC18CA

#### **EXPANDED METAL SCREENING**

This stainless steel Expanded Metal Screening can be used for many different applications, such as screening decorative chimneys, and holes in eaves, soffits, or other

**Expanded Metal Screening** 

areas of the roof. It comes in rolls of 12" x 96" and can be attached with silicone sealant, nails or screws. It's made of heavy, 18 gauge, stainless steel, and features a 3/4" opening.

> 12" x 96" \$98.25 101296



#### **HY-C LEG KITS**



Leg Kits are made with heavy, 11 gauge, 304 stainless steel. They are designed to grip the interior of a chimney flue, holding a cap in place with a unique corner mount attachment. These Leg Kits come

in sets of four, and are specifically made to work with the Single Flue, Stainless Steel Caps from HY-C. These lea kits are not designed to work with SmartStack multi-pack caps.

Set of 4

\$21.99 Leg Kit - Stainless Steel 150601









#### **HY-C SINGLE FLUE CAPS**

#### SQUARE, GALVANIZED SINGLE FLUE CAP SIZING

(FLUE TII	(FLUE TILE OUTER DIMENSIONS)							
8" x 17" cap fits	6½" x 15½" - 8½" x 17½"							
8" x 20" cap fits	6½" x 18½" - 8½" x 20½"							
9" x 9" cap fits	7½" x 7½" - 9½" x 9½"							
9" x 13" cap fits	7½" x 11½" - 9½" x 13½"							
9" x 18" cap fits	7½" x 16½" - 9¼" x 18¼"							
9" x 21" cap fits	7¾" x 19¾" - 9" x 20"							
10" x 17" cap fits	8" x 15" - 10¼" x 17½"							
11" x 11" cap fits	9¾" x 9¾" - 12" x 12"							
12" x 16" cap fits	10" x 14" - 12½" x 16¼"							
13" x 13" cap fits	11½" x 11½" - 13½" x 13½"							
13" x 17" cap fits	11½" x 15½" - 13½" x 17½"							
13" x 18" cap fits	11½" x 16½" - 13¼" x 18¼"							
13" x 21" cap fits	11½" x 19½" - 13¼" x 21¼"							
15" x 15" cap fits	13¾" x 13¾" - 16" x 16"							
17" x 21" cap fits	15¾" x 19¾" - 17" x 21"							
18" x 18" cap fits	16½" x 16½" - 18" x 18"							
20" x 20" cap fits	18" x 18" - 20" x 20"							



Square, Galvanized **Single Flue Caps** 



	8" x 17"	8" x 20"	9" x 9"	9" x 13"	9" x 18"	9" x 21"
<sup>3</sup> / <sub>4</sub> " Mesh	-	-	\$80.99 150299	\$83.69 150293	\$89.09 150298	-
%" California Mesh	\$102.59 CBC817CA	\$105.29 CBC820CA	\$95.39 CBC99CA	-	-	\$112.09 CBC921CA
	10" x 17"	11" x 11"	12" x 16"	13" x 13"	13" x 17"	13" x 18"
3/4" Mesh	<del>-</del> -	\$86.39 150222	\$98.99 150226	\$90.89 150233	- -	\$115.19 150238
%" California Mesh	\$109.59 CBC1017CA	- -	- -	\$107.09 CBC1313CA	\$117.19 CBC1317CA	- -
		13" x 21"	15" x 15"	17" x 21"	18" x 18"	20" x 20"
³/₄" Mesh		-	\$107.09 150255	-	\$123.29 150288	\$131.39 150202
5%" California Mesh		\$122.29 CBC1321CA	-	\$127.29 CBC1721CA	\$124.79 CBC1818CA	\$129.89 CBC2020CA







#### **CAP ADHESIVE**

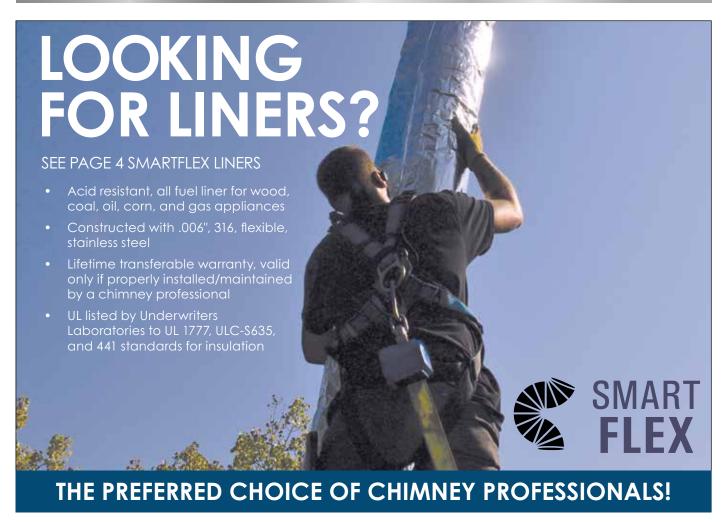


This Tube of Adhesive (10.6 oz.) is perfect for minor repairs. It can withstand extreme temperatures and is resistant to gasoline, kerosene and most solvents.

- Caulking Cartridge of Adhesive, 10.6 oz.
- Used for all Available Caps

Cap Adhesive - 10.6 oz.

\$10.95 100888













#### WEATHERSHIELD WSA

More sizes and options online!



The WeatherShield WSA Chimney Cap is a universal, solid pack, factory-built chimney cap used for round, single wall, Class "A", and Type B gas vent chimney pipe. This cap is constructed of 26 gauge, 304 stainless steel and fits into pipe easily. Simply squeeze the base of the cap, slide it into the pipe, and the cap will grip firmly as it expands outwards. The WeatherShield WSA Chimney Cap can also be used for masonry chimneys when paired with a masonry adapter (sold

separately). These caps have a removable 13" lid (10" cap has 16" lid) and come standard with 1" cloaresistant mesh screens. Caps are also available in ½" California mesh. The WeatherShield WSA Chimney Cap is made in the USA, and features a limited lifetime warranty.

WeatherShield Chimney Caps are primarily used to keep rain, snow, animals, leaves, and other debris from entering the chimney!

#### Removable Lid & Available with 1/2" California Mesh!

3"	4"	6"	7''	8"	9"	10"
\$72.78	\$72.78	\$72.78	\$72.78	\$72.78	\$98.79	\$98.79 141110
141103	141104	141106	141107	141108	141109	14

#### WEATHERSHIELD TDW

More sizes and options online!

The WeatherShield TDW Chimney Cap is a universal, stainless steel cap for air cooled, factory-built chimneys and is the ideal chimney cap for double or triple wall round, and air-cooled chimneys. This cap is constructed of 26 gauge, 304 stainless steel and fits into pipe easily. Simply squeeze the base of the cap, slide it into the pipe, and the cap will grip firmly as it expands outwards. The WeatherShield TDW Chimney Cap features two collars that prevent moisture entry while still allowing the

pipe to cool, making it the perfect protection from animals, debris, and wet conditions. This cap comes standard with removable lid and 1", clog-resistant mesh screen, but is available with a 1/2" mesh screen. The WeatherShield TDW Chimney Cap is made in the USA, and features a limited lifetime warranty.

WeatherShield Chimney Caps are primarily used to keep rain, snow, animals, leaves, and other debris from entering the chimney!



#### Removable Lid & Available with 1/2" California Mesh!

	6"	7"	8"	9"	10"
16" Lid	\$142.25	\$142.25	\$142.25	\$142.70	\$165.74
	141206	141207	141208	141209	141210
19" Lid	\$189.53	\$189.53	\$194.95	\$189.53	\$196.76
	141206O\$	141207OS	141208OS	141209OS	141210OS







#### **VACU-STACK VSS**

#### More sizes and options online!



The Vacu-Stack VSS Chimney Cap is a universal, solid pack, factory-built chimney cap used for round, single wall, Class "A", and Type B gas vent chimney pipe. This cap is constructed of 26 gauge, 304 stainless steel and fits into pipe easily. Simply squeeze the base of the cap, slide it into the pipe, and the cap will grip firmly as it expands outwards. The Vacu-Stack VSS Chimney Cap can also be used for masonry chimneys when

paired with a masonry adapter (sold separately). This cap is available with either a 1" or 1/2" mesh screen, is made in the USA, and features a limited lifetime warranty.

Vacu-Stack Chimney Caps are primarily used for solving common wind-related chimney draft problems caused by conditions such as hills & mountains, tall trees, or tall buildings nearby.

#### Available with 1" Standard or 1/2" California Mesh Screens!

3"	4"	5"	6"	7"	8"	9"	10"
\$82.63	\$84.75	\$89.82	\$101.04	\$105.99	\$122.49	\$174.67	\$181.12
140103	140104	140105	140106	140107	140108	140109	140110

#### VACU-STACK TDW

#### More sizes and options online!

The Vacu-Stack TDW Chimney Cap is a universal, stainless steel cap for air cooled, factory-built chimneys and is the ideal chimney cap for double or triple wall round, and air-cooled chimneys. This cap is constructed of 26 gauge, 304 stainless steel and fits into pipe easily. Simply squeeze the base of the cap, slide it into the pipe, and the cap will grip firmly as it expands outwards. The Vacu-Stack TDW Chimney Cap features two collars that prevent moisture entry while still allowing the pipe to cool,

making it the perfect protection from animals, debris, and wet conditions. This cap is available with either a 1" or ½" mesh screen, is made in the USA, and features a limited lifetime warranty.

Vacu-Stack Chimney Caps are primarily used for solving common wind-related chimney draft problems caused by conditions such as hills & mountains, tall trees, or tall buildings nearby.



#### Available with 1" Standard or ½" California Mesh Screens!

	6"	7"	8"	9"	10"
16" Lid	\$169.19	\$169.14	\$188.15	\$240.22	\$255.79
	140206	140207	140208	140209	140210
19" Lid	\$182.31	\$184.58	\$201.88	\$244.60	\$259.75
	140206OS	140207OS	140208OS	140209OS	140210OS









#### STORMSHIELD STS

#### More sizes and options online!

The StormShield STS Chimney Cap is a universal, solid pack, factory-built chimney cap used for round, single wall, Class "A", and Type B gas vent chimney pipe. This cap is constructed of 26 gauge, 304 stainless steel and fits into pipe easily. Simply squeeze the base of the cap, slide it into the pipe, and the cap will grip firmly as it expands outwards. The StormShield STS Chimney Cap can also be used for masonry chimneys when paired with a masonry adapter (sold separately). These caps come

standard with 17" lids (10" cap has 20" lid) and 1" clog-resistant mesh screens. Caps are also available with 1/2" California Mesh. The StormShield STS Chimney Cap is made in the USA, and features a limited lifetime warranty.

StormShield Chimney Caps are primarily used to prevent chimney drafting issues in coastal areas where high winds, and heavy rain are common! A conversion kit is available to convert WeatherShield caps into StormShield caps!



#### Available with 1/2" California Mesh!

3"	4"	5"	6"	7"	8"	9"	10"
\$111.59	\$111.59	\$112.25	\$112.25	\$112.25	\$112.25	\$143.05	\$143.05
142203	142204	142205	142206	142207	142208	142209	142210

#### STORMSHIELD TDW

#### More sizes and options online!



The StormShield TDW Chimney Cap is a universal, stainless steel cap for air cooled, factory-built chimneys and is the ideal chimney cap for double or triple wall round, and air-cooled chimneys. This cap is constructed of 26 aguae, 304 stainless steel and fits into pipe easily. Simply squeeze the base of the cap, slide it into the pipe, and the cap will grip firmly as it expands outwards. The StormShield TDW Chimney Cap features two collars that prevent moisture entry while still allowing the pipe to cool, making it the perfect protection from animals, debris, and wet conditions.

These caps come standard with 17" lids (10" cap has 20" lid) and 1" clogresistant mesh screens. Caps are also available with 1/2" California Mesh. The StormShield TDW Chimney Cap is made in the USA, and features a limited lifetime warranty.

StormShield Chimney Caps are primarily used to prevent chimney drafting issues in coastal areas where high winds, and heavy rain are common! A conversion kit is available to convert WeatherShield caps into StormShield caps!

#### Available with 1/2" California Mesh!

6"	7"	8"	9"	10"
\$230.41	\$230.41	\$230.41	\$220.82	\$229.90
142306	142307	142308	142309	142310









#### WEATHERSHIELD MARK B



Removable Lid & Available with 1/2" California Mesh!

The WeatherShield Mark B is constructed with 304 stainless steel, converts from an air-cooled cap to a solid pack cap, and can also be used with flexible or single wall rigid liner (may void UL Listing). For air-cooled pipe, the adjustable stabilizing support screen keeps out animals and eliminates liner "float". This cap comes with positioning bolts, which ensure required spacing for air-cooled chimneys, and has a 13" lid and bottom collar. This cap is designed with the "spring fit" system which ensures a secure flue connection, carries a lifetime warranty, and is made in the USA.

6"	8"
\$127.07	\$127.06
141306B	141308B

#### **VACU-STACK ACCESSORIES**

Vacu-Stack, Oval

#### **Vacu-Stack Screens**

8" x 12"	6" or 7"	8" or 8" x 12"	9" or 10"	
\$167.05 140182	\$22.14 140567	\$24.30 140581	\$28.73 140591	

Available with 1/2" California Mesh!















#### WEATHERSHIELD TALLBOY

#### More sizes and options online!

The WeatherShield Tallboy is made for air-cooled chimney pipe, and has a slip collar that extends 15" below the bottom of the lid assembly. Tie down straps (3) are included to secure the cap and eliminate liner "float". The WeatherShield Tallboy is made with 100% 304 stainless steel to ensure a long life, and comes with a lifetime warranty!

#### Removable Lid & Available with 1/2" California Mesh

	8"	9"	10"	11"	12"
16" Lid	\$179.57 141008	\$179.57 141009	\$181.50 141010	-	-
19" Lid	\$263.50 141008O\$	\$219.49 141009OS	\$219.49 141010OS	\$245.08 141011	\$270.60 141012

#### VACU-STACK TALLBOY

#### More sizes and options online!

The Vacu-Stack Tallboy is made for air-cooled chimney pipe, and has a slip collar that extends 15" below the bottom of the lid assembly. Tie down straps (3) are included to secure the cap and eliminate liner "float". The Vacu-Stack Tallboy is made with 100% 304 stainless steel to ensure a long life, and comes with a lifetime warranty!

#### Available with 1" Standard or $\frac{1}{2}$ " California Mesh Screens!

	8"	9''	10"	11"	12"
16" Lid	\$218.53 140008	\$266.87 140009	\$295.53 140010	-	-
19" Lid	\$173.79 140008OS	\$238.83 140009OS	\$313.28 140010OS	\$418.40 140011	\$462.32 140012







#### STORMSHIELD TALLBOY



#### More sizes and options available online!

The StormShield Tallboy is made for air-cooled chimney pipe, and has a slip collar that extends 15" below the bottom of the lid assembly. Tie down straps (3) are included to secure the cap and eliminate liner "float". The StormShield Tallboy is made with 100% 304 stainless steel to ensure a long life, and comes with a lifetime warranty!

#### Available with 1/2" California Mesh!

	8"	9"	10"	11"	12"
16" Lid	\$252.37 142008	\$336.00 142009	\$258.16 142010	-	- -
19" Lid	\$270.95 142008OS	\$267.61 142009OS	\$267.59 142010OS	\$296.35 142011	\$342.05 142012

#### **ICP MASONRY ADAPTERS**



These ICP Masonry Adapters are used when installing the StormShield, Vacu-Stack, or WeatherShield Chimney Caps on a masonry flue. The adapter slides into the flue and secures with a tightening bar in the corners - seal the plate to the flue tile with high-temperature silicone sealant.

Choose the diameter of the chimney pipe, and the size of the adapter plate that is required for the top of the tile. Please see our website for additional size options.

6" Round / 10 x 10"	\$38.87 140688
6" Round / 10" x 14"	\$44.09 140683
7" Round / 10" x 10"	\$38.87 140788
7" Round / 10" x 14"	\$48.85 140783
8" Round / 14" x 14"	\$44.75 140833
10" Round / 14" x 14"	\$44.75 141033
12" Round / 18" x 18"	\$51.83 140912









#### PREMIER TOP MOUNT MULTI-FLUE CAPS



The Premier Top Mount Multi-Flue Cap, made with 304 stainless steel, has a top mount design that is easily attached to the top of the chimney crown or brick with chimney top adhesive and tapcons (included). All Premier Top Mount Multi-Flue Caps have a hinged mounting system (piano hinge), that gives extra space for a tight fit. These caps are great at keeping out animals and debris!

## ORDERING YOUR PREMIER TOP MOUNT MULTI-FLUE CAPS:

- Determine the outside dimensions (Width x Length)
- 2 Determine the Height
- Add PT to the front of your dimension and height measurements to get your item number

PT				
	Width	Lenath	Heiaht	

Example:

A cap with 9" width, 13" length, and 10" height - PT91310

Visit our website for ordering options and pricing

For ease of ordering, the most common outside dimensions and pricing are listed on the following page.

Available with \( \frac{5}{8} \)" California Mesh! Larger Size Caps May Not Qualify for Free Shipping.



#### PREMIER TOP MOUNT MULTI-FLUE CAPS

**AVAILABLE HEIGHTS OF CAPS** 8" 10" 12" 16"

Premier Top Installation Package

\$24.27 PTINSTALLPKG



Remember to add PT to the front of your dimension and height measurements to get your item number.

Width Height Length

**Example:** 

A cap with 9" width, 13" length, and 10" height - PT91310

LENGTHS OF THE MULTI-FLUE CAP



#### WIDTHS OF THE MULTI-FLUE CAP











Mutl-Flue Cap Assembled

	9"	13"	17"	21"	25"	29"	33"
9"	\$68.99						
13"	\$80.10	\$89.15					
17"	\$98.01	\$106.87	\$98.87				
21"	\$118.22	\$120.25	\$114.67	\$146.73			
25"	\$133.18	\$124.67	\$147.05	\$159.65	\$172.33		
29"		\$147.17	\$134.58	\$171.11	\$187.39	\$199.75	
33"		\$158.80	\$140.37	\$183.50	\$200.77	\$214.69	\$278.58
37"		\$144.43	\$207.55	\$195.05	\$214.02	\$228.12	\$291.99
41"		\$150.67	\$159.40	\$194.49	\$224.99	\$241.46	\$305.36
45"		\$176.82	\$187.55	\$251.53	\$239.95	\$284.90	\$318.75
49"		\$187.37	\$186.99	\$235.49	\$253.05	\$268.25	\$332.12
53"		\$200.78	\$197.55	\$254.13	\$266.45	\$281.62	\$345.52
57"		\$205.32	\$207.55	\$301.17	\$279.69	\$295.00	\$358.91
61"		\$254.10	\$267.50	\$280.89	\$292.95	\$308.39	\$372.31
65"		\$260.99	\$280.97	\$294.21	\$306.21	\$321.78	\$385.69
69"		\$274.05	\$295.50	\$307.69	\$319.49	\$351.93	\$399.07









#### HY-C BIGTOP MULTI-FLUE, GALVANIZED CAPS

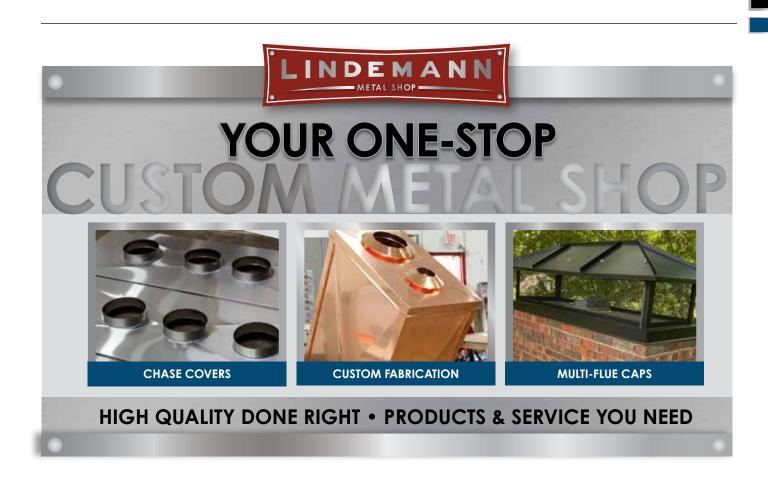


The HY-C BigTop Multi-Flue, Galvanized Caps feature a removable, 24 gauge lid which includes weld nuts that won't strip when tightened. This cap is available as either a standard multi-flue cap or knock-down cap, depending on the size. The scalloped corners and roll formed edges on the lid add to the appearance, as well as making handling safer and easier. The base flange on this cap is 24 gauge, which provides additional strength, includes tapcon masonry screws, 10.6 oz. tube of adhesive, and stands 8" high after assembly.. HY-C assembles every BigTop before shipping, assuring that the cap doesn't have missing parts or defects, and offers a seven-year warranty.

Larger Size Caps May Not Qualify for Free Shipping.

#### BigTop Multi-Flue Cap - Galvanized, Knock-Down

14" x 21"	14" x 26"	14" x 30"	14" x 34"	15" x 37"	17" x 29"	17" x 41"	17" x 53"
\$175.29	\$185.79	\$195.29	\$205.79	\$225.69	\$215.19	\$245.69	\$265.59
150241	150246	150240	150245	150257	150279	150271	150273









#### **HY-C ANIMAL SCREENS & VENTGUARDS**





These stainless steel or black galvanized Roof VentGuards are constructed with heavy-duty, 18 gauge, 12" high, expanded mesh screening to prevent wildlife from entering your home through roof vents. These VentGuards come in single or three packs, and a variety of sizes. They are easy to install, and provide a clean looking animal protection option.

Additional Shipping Charges May Apply. Three Packs Available, Call For Details.



	16" x 16"	25" x 25"	30" x 30"
Stainless Steel	\$144.89	\$272.19	\$348.79
	RVG1616	RVG2525	RVG3030
Galvanized	\$43.99	\$109.19	\$106.99
	RVG1616G	RVG2525G	RVG3030G

These Animal Screens are constructed with heavy-duty, 16 gauge, %" galvanized steel mesh, and are painted black. These Raccoon Screens are constructed with 100% 304 stainless steel and feature 18 gauge, 6" high, 5%" mesh screening with 14 gauge base. This unit features a tamper-proof, bolt-on attachment, and comes available in black, galvanized metal.





1	
417.25.50	Welse Langue

	9" x 9"	9" x 13"	13" x 13"
Animal Screens	\$35.99	\$45.99	\$54.99
	150399	150393	150333
Raccoon Screens	\$141.19	\$161.99	\$188.29
	151099	151093D	151033D
	10" dia.	12" dia.	1 <b>4</b> " dia.
Round Animal Screens	\$41.99	\$48.49	\$53.99
	150310	150312	150314











#### **ENERVEX CHIMNEY FAN SYSTEMS**

ENERVEX Chimney Fans are exhaust fans specifically designed for applications where efficient operation, low noise level, low energy consumption, variable speed and compact design are of utmost importance. They should be installed at the termination point of a solid fuel chimney or stack system and can be mounted on masonry or metal chimneys. Although they are typically mounted vertically, sidewall venting may be an option as well. These chimney fans assure a negative pressure is maintained in the entire chimney or stack system during operation as these fans discharge at a high velocity. ENERVEX fans are compact, and barely visible from the ground but may also be hidden behind chimney top enclosures such as chimney caps, shrouds, cupolas, etc.

These fans are hinged and the top can be opened for easy service and access to the chimney flue and fan blades. The housing is made of 3/16" thick stainless steel and finished with one coat of black paint for added corrosion resistance. The fan blades are stainless steel, dynamically and statically balanced to assure low noise level and operate vibration-free.

The motor is a split capacitor, totally enclosed, Class "H" insulated and in the IP54 Protection Class. The motor also features sealed ball bearings, variable speed control and thermal overload protection.

#### STANDARD EQUIPMENT:

- 2" x 2" or 4" x 4" Junction Box, Cover & Conduit
- Fiber Mat & Mounting Brackets
- Bird Screen
- 5-Amp Fan Speed Control

#### Visit the Enervex website for sizing information www.enervex.com

- Quiet operation
- Easy, no-mess installation
- Compact design, barely visible from ground level
- Available in four sizes
- UL 378 Standard for Draft Equipment
- CSA-CAN3-B255-M81 Standard for Mechanical Flue Gas Exhausters

Two-year factory warranty; ten-year corrosion perforation warranty



The RSHT Chimney Fan is for use with wood, pellet, or coal applications where flue gas temperatures do not exceed 1400° F for intermittent operation, and 1000° F for continuous operations.

	RSHT-9	RSHT-12	RSHT-14	RSHT-16
	12" x 12"	14" x 14"	16" x 16"	19" x 19"
Enervex Chimney Fan - RSHT	\$2,427.99 130109HT	\$2,864.99 130112HT	\$3,079.99 130114HT	\$4,472.99 130116HT

**RS Model** 



RS-9 **RS-12** RS-14 **RS-16** 12" x 12" 14" x 14" 16" x 16" 19" x 19" \$2,070.99 \$2,443.99 \$2,626.99 \$3,815.99 130109 130112 130114 130116

The RS Chimney Fan is for use with gas and oil appliances where flue gas temperatures do not exceed 575° F for intermittent operation and 482° F for continuous operation.




800.722.7230 | ONLINE ORDERING LINDEMANNSUPPLY.COM





#### **ENERVEX ADAPTERS FOR RS & RSHT**



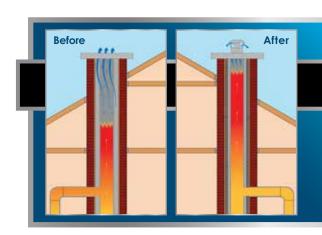
These ENERVEX SCA and ASCA Steel Chimney Adapters are used to provide support for the installation of an RS model or RSHT model chimney fan on a round steel chimney pipe (SCA), or a round, aircooled steel chimney pipe (ASCA). These adapters are mounted at the chimney termination point, consist of a square mounting plate to support the fan, and a round collar that can slide into the chimney for a tight fit. The outer diameter of the collar is 1/8" smaller than the inner diameter of the chimney. The ASCA Adapters have a 5" collar that eliminates the need to secure the adapter externally.

#### **SCA Chimney Fan Adapters**

	5"	6"	8"	10"	12"	14"	16"
RS/RSHT-9 Adapter	\$362.99 130905	\$362.99 130906	\$362.99 130908	\$344.99 130910	- -	-	- -
RS/RSHT-12 Adapter	-	\$362.99 131206	\$362.99 131208	\$344.99 131210	\$439.99 131212	\$439.99 131214	-
RS/RSHT-14 Adapter	-	\$362.99 131206	\$362.99 131208	\$344.99 131210	\$439.99 131212	\$439.99 131214	-
RS/RSHT-16 Adapter	-	-	-	\$439.99 131610	\$439.99 131612	\$439.99 131614	\$439.99 131616

#### **ASCA Chimney Fan Adapters**

	5"	6"	8"	10"	12"	14"	16"
RS/RSHT-9 Adapter	\$448.99 151905	\$448.99 151906	\$448.99 151908	-	- -	-	-
RS/RSHT-12 Adapter	-	\$448.99 151906	\$448.99 151908	-	-	-	-
RS/RSHT-14 Adapter	- -	\$300.46 151406	\$523.41 151408	\$471.99 151410	- -	\$471.99 151414	-
RS/RSHT-16 Adapter	-	-	-	\$471.99 151610	\$471.99 151612	\$300.46 151614	\$471.99 151616



## **HEALTHY HEARTH**

Providing your customers with a wide range of options for liners and caps will improve home safety and fireplace drafting.













This damper is designed to work equally well without an ENERVEX Chimney Fan and used as a replacement for zero clearance fireplace dampers.

#### **ENERVEX FIREPLACE DAMPERS FOR RS & RSHT**

The Mechanical Fireplace Damper (MFD, automated) for the RS model chimney fan is used for gas-fired applications. It is used as a component in a combined fan and damper system, whose actuator can be interlocked to a control (ADC100 or ADC150) so operation occurs only when the fireplace is in use.

The Manual Fireplace Damper (MFD-S, manual) for the RSHT model chimney fan is used for solid fuel applications. This damper is designed for chimney top installations, and manually operated as a gravity actuated fireplace damper for round chimneys. The MFD-S damper is operated with a pull chain and handle (included), which is mounted in the fireplace.

	8"	10"	12"	14"	16"
Mechanical Fireplace Damper	\$1,722.99	\$1,806.99	\$1,928.99	-	-
RS-9 & RS-12	132808	132810	132812		-
Mechanical Fireplace Damper	\$1,792.99	\$1,928.99	\$2,061.99	\$2,130.99	\$2,461.99
RS-14 & RS-16	132908	132910	132912	132920	132930
Manual Fireplace Damper	\$866.99	\$943.99	\$1,016.99	-	-
RSHT-9 & RSHT-12	ENE3808	ENE3810	ENE3812		-
Manual Fireplace Damper RSHT-14 & RSHT-16	\$972.99 ENE3908	\$1,050.99 ENE3910	\$1,128.99 ENE3912	\$1,205.99 ENE3914	-

#### **ENERVEX FAN SYSTEM CONTROLS FOR RS & RSHT**

The ADC100 Fan & Damper Control is used with the RS model to control draft in a gas fireplace where modulation is not required.

The ADC150 Modulating Fan & Damper Control monitors the draft in a chimney system by modulating the fan speed.

\$799.99 **ADC100 Control** 130111 \$1,680.99 ADC150 Control 130117



EFC 211 - Motor \$923.99 **Speed Control &** 130104 Alarm

The EFC 211 Fan Control used with RSHT models. monitors and maintains proper draft in solid-fuel appliances by monitoring the speed of a chimney fan, and features an audible/visual alarm.

The Fan Speed Control can also be purchased as a replacement if needed, or in lieu of the EFC 211 when building the EcoDamper Draft & Damper System for solid fuel appliances.

\$65.99 Fan Speed Control\* 130101



\*Included with RS and RSHT Chimney Fans



**Proven Draft** \$227.99 Switch 130110









# CHIMNEY SWEEP EQUIPMENT

FEATURED: SMARTSCAN EQUIPMENT 15 your Android/Apple phone and tablet. Designed for our professional sweeps, and

Now available with custom designed scanning app!









**VIPER SYSTEMS** 

**BUTTONLOK SPIN HANDLES** 

**ACS CREOSOTE REMOVAL** 

Viper systems are the perfect chimneys, ducts, and pipe works with their modular

the user with a safer handle when power sweeping or

agent that turns dangerous





#### **SMARTSCAN**



The SmartScan System is a revolution in chimney inspection equipment. This system provides the ability to easily scan a chimney flue for safety concerns and present these issues professionally, and in real time, to your customers. This system is compatible with most smartphones, including Apple and Android systems, with the ability to pair with a tablet via WiFi technology by using a router. The case measures 5 ½" (width) by 7 ½" (height) by 1 ½" (depth) and can hold the iPhone 6 and smaller. The Larry Lights (2) are a must add for providing quality, illuminated pictures for your customer!



New and improved app available! Contact us about the SmartScan system and how to get started scanning chimneys!

SmartScan System	\$190.00 110006
Replacement Cover - SmartScan System	\$20.95 110005
Larry Light	\$12.80 110002
Repair Kit - SmartScan System	\$34.28 110003

The Flash-Corder Video Recording Flashlight from A.W. Perkins is designed with a rugged, splash and dust resistant aluminum

body built for daily use by chimney professionals for scanning and video documentation! The device includes an encased USB 2.0 connector, can be used at temperatures between 10° and 120° F, and features a compact and lightweight design (8" long x 2 ¼" diameter, 9 ounces). The flashlight has three light settings (Spot, Floodlight, Emergency Flash) and is the ideal inspection tool for every job! The Flash-Corder Holder has a Female ButtonLok connection, and allows the user to attach their video recording flashlight to ButtonLok rods when scanning! Additional accessories available, call for more details!

#### **Video Recording Features:**

- Date & Time Stamp Videos
- Store MP4 Files (30 Minutes Max)
- Capture Audio
- Auto Focus to 1"
- 4GB Card Sealed For Protection

Flash-Corder Video Recording Flashlight	\$282.62 562011
Flash-Corder Holder	\$93.98
Female ButtonLok	562012









#### **BUTTONLOK VIDEO INSPECTION SYSTEM**



This new inspection system comes with two cameras, a ButtonLok centering device, and a 5" portable color monitor/mini DVR for live feed and recording. It will allow the operator to easily view areas of the chimney that mirrors, and similar devices will not reach! The wired camera comes with 100' cable, offers 90° field of view with 520 TVL resolution, and white light LED's to easily illuminate the chimney interior during inspections. The DVR monitor captures both video and still images, accepts micro SD cards (not included), and has a 3200 mAh lithium ion battery for long run times over two hours!

ButtonLok Video Inspection System Includes:

- Wired & Wireless Cameras
- 5" Portable Color Monitor / Mini
- 100' Cable for Wired Camera
- AC Power Supplies, USB Charger, Car Charger
- Lithium Ion Batteries
- Two Carrying Cases
- **ButtonLok Centering Device**

**ButtonLok Video Inspection System** 

\$1,138.77 569681

WÖHLER VIDEO INSPECTION SYSTEMS





The Wöhler VIS 700 offers exactly what professionals have been waiting for: razor sharp high definition images, a focus function for precise inspection, and wireless locating. The Wöhler VIS 700 is the ideal inspection camera for waste water pipes, flue gas and ventilation lines as well as chimneys! Featuring the latest in digital, highresolution sensors assures amazing sharp images for you and your customer. The Wöhler VIS 700 offers chimney professionals the ability to plan their maintenance services based on clearly visible facts. The display level indication ensures you keep orientation in the pipe or chimney while the camera display shows the camera head position and angle for ease of navigation.

High definition images are displayed for you on the brilliant, touch screen high-resolution monitor. The Wöhler VIS 700 is designed to transmit live video data to smart devices via Wireless LAN allowing you to conduct an inspection and have the option to stream live images and videos to a smartphone or tablet. You can also save all footage to an SD card for review later.

The focus function via touch screen or joystick makes it possible to control focus depth allowing you to easily target issues in the pipe or flue. The precisely calibrated joystick ensures an accurate, crystal clear image on the screen. Additional settings and extras, such as the touch screen keyboard, are accessible by tapping the touchscreen monitor.

Wöhler VIS 700 - Inspection Camera

\$8,048.30 501500











#### WÖHLER VIDEO INSPECTION SYSTEMS

The VIS 500 Inspection Camera is the perfect camera system for horizontal or vertical inspections. The new technology allows you to proceed even more purposefully during operation. The VIS 500 exchangeable camera heads allow you full control of pan & tilt via the key pad. In addition, you can take and save still photos at the press of a button! The precise distance and position of the camera head is displayed on screen at all times, allowing you to make an accurate assessment of where the damage is present.

This camera includes a color TFT monitor 4GB internal memory and USB stick option. The camera's WLAN interface makes it possible to view images and videos in the large camera display simultaneously

with your smart phone or tablet. Modular in design, the VIS 500 allows 360 degree pan and 180 degree tilt, electronic position and angle indication, and light-intensive function with 1.5" flexibility. for inspecting tubes 2.7". High brightness and flexible mini camera, manual LED control and electronic distance countina are included along with a lithium ion battery with up to 6 hours of charge.

- Perfect for either vertical or horizontal inspections
- Adjustable LED lighting
- Modular system choose individual components to upgrade your system
- Waterproof rotate, pan tilt camera head
- Intuitive handling with uniform operating concept as part of the VIS series

Wöhler VIS 500 - Inspection Camera	\$5,310.25 501450
	001100

#### Wöhler VIS 500 Accessories

Glass Dome & Protection Sleeve - 1.5" dia.	\$186.73 501321
Supplementary Light - 1.5" camera head	\$525.80 501322
Replacement Dome - Polycarbonate Pack of 10	\$113.62 501320
Replacement Camera Holder Arm Set of 4	\$17.97 501311
Camera Roller	\$309.04 501319
Camera Holder	\$529.56 501317

The GS 300 Gas Sniffer from Wöhler is a highly sensitive, and quick responding, gas detection product for leakage detection of gas lines carrying combustible gases. This product features an acoustic signal

and vibration alarm to display even the smallest of leaks! Able to detect concentrations from 0 to 1200 ppm, this device is the perfect safety tool when working with natural or liquefied gas installations.

GS 300 Gas Sniffer	\$196.61
G3 300 Gas shiller	501210












#### WÖHLER VIDEO INSPECTION SYSTEMS

These Wöhler Video Endoscopes are the ideal tools for inspecting inaccessible cavities such as roof insulation, exhaust pipes, sinks, and fireplaces. The VE 200 is able to inspect openings from 20 mm in diameter and up, while the VE 300 is made for 5.5 mm to 8.5 mm openings.

#### **VE 200 Video Endoscope**

- Transmits images and video data via WiFi
- Snapshot function
- Video recording
- Works with compatible devices (such as netbooks, smartphone, tablet)
- 40" gooseneck cable
- Variable light intensity of the flashlight for Illumination of cavities





VE 200 connects to all your WiFi enabled devices!



#### **VE 400 Video Endoscope**

- Large 5" HD Color Display
- LED's for illumination of the inspection surrounding
- Picture & Video Recording on SD card
- 3.9 mm probe & 5.5 mm side view probe

Wöhler VE 200 - Video Endoscope	\$162.20 501401
Wöhler VE 400 - Video Endoscope	\$394.21 501405
Wöhler VE Accessories	

Probe, VE 200 - 2 meters	\$84.96 501403
--------------------------	-------------------









#### **INSPECTION MIRRORS**

This Inspection Mirror from Wöhler is 4" x 6" with a 3" x 6" mirror surface. It features heavy-duty construction with a handle that telescopes from 14" - 40", and a leatherette cover that protects the mirror. Also available is the Wöhler Replacement Mirror with Rounded Edges with same dimensions as the inspection mirror.

Wöhler Inspection Mirror - 4" x 6", Telescopes 14" - 40"	\$153.14 501204
Wöhler Replacement Mirror - Rounded Edges	\$64.22 501202





These inspection mirrors, available in either glass or stainless steel, enable inspection of inaccessible work spaces, such as chimneys, and are used by professional chimney sweeps. The handle telescopes from 11" -  $15\frac{1}{2}"$  on the glass model and 11" - 42" on the stainless steel model.

Ma-Line Inspection Mirror - Glass	\$11.39 602701
Ma-Line Inspection Mirror - Stainless Steel	\$22.29 602702



#### **INSPECTION LIGHTING**

These Redline flashlights are the brightest ever created by NEBO Tools. The BLAST features 1,400 lumens and the BIG DADDY features 2,000 lumens of high intensity light! These are must-have flashlights for any professional. Crafted with anodized, aircraft-grade aluminum, these flashlights are completely waterproof, impact resistant, and ready for the toughest work conditions! Both flashlights are designed with 4X zoom functionality, and feature five light modes: high, medium, low, strobe, and flashing beacon.

#### Features:

- On/Off Button: Glow-In-The-Dark, Rear-Positioned & Soft Touch
- Convex Lens & Tactical Edge
- 4X Adjustable Zoom
- Anodized, Aircraft-Grade Aluminum
- Waterproof & Impact Resistant
- Lanyard & Batteries Included:
   Big Daddy 9 Batteries; BLAST 6
   Batteries
- Five Light Modes: High, Medium, Low, Strobe & Flashing Beacon



Redline BIG DADDY Flashlight - 2,000 lumens	\$44.00 110012
Redline BLAST Flashlight - 1,400 lumens	\$38.00 110010







#### INSPECTION LIGHTING



The Stubby Work Light features a high-intensity, 13-watt fluorescent bulb that packs the equivalent light output of a 75-watt bulb It is 10 1/8" long, 10 times more impact resistant than a standard flashlight, and includes a 25' cord with switch and in-line ballast. The Mag Mounts (sold separately) clamp around the Stubby Light and magnetically hold it to a damper frame or metal surface. This product is also available with tool tap option, and replacement bulbs.

Stubby - Work Light	\$98.51 603009
Stubby Replacement Bulb - 13 Watts	\$11.31 603213

The Stubby II features a high-intensity, 13-watt fluorescent bulb that's equal to a 75-watt bulb, and is designed with an open end allowing for direct beam function, like a standard flashlight. It includes a tool tap outlet, 25' power cord, switch, and ballast in the head. Replacement bulbs are available and are sold separately.

Stubby II - Work Light

\$115.18 603020







The Stubby II LED with X-Treme Shield uses only 9 watts versus a standard 13-watt fluorescent light. The Stubby II is far superior to the 5mm LEDs currently on the market due to it's incorporation of eight side LEDs that are similar to the light output of a fluorescent light. Also, Stubby II LED doesn't contain mercury, and features an X-Treme Shield casing - making it impact, scratch, and chemical resistant. It has an open end so it can be used as a standard flashlight, featuring a smooth, snag-free, on/off switch and a 25' power cord.

The Stubby II LED has a 1-watt end LED (to use as a flashlight), eight ½-watt LEDs on the side (equal to a fluorescent), switch in handle, polycarbonate outer tube, and twin steel hook. Stubby II LED is available with either a 1-watt end LED or open end.

Stubby II - LED Work Light, 1 Watt LED End	\$172.74 603030
Stubby II - LED Work Light, Open End	\$134.41

These Mag Mounts are designed to hold any style of Stubby Light where a magnetic surface is available. Easily mount your Stubby Light in a convenient, hands-free location while working! This product is sold individually.

\$10.79 **Mag Mount** 603100













The Wöhler Viper System is a uniquely designed line of various sized equipment for professional use when cleaning chimneys, ventilation systems, duct work or stoves. The lightweight Wöhler Viper is perfect for cleaning large chimneys, ducts, and pipe works utilizing it's stable, sturdy cable to help tackle most jobs in the field. The Viper Replacement Rods are used with the Wöhler Vipers for chimney cleaning, and come with two, stainless steel M10 female end pieces, protected by a PA (Polyamid) coating.

#### Viper's Feature:

- Integrated holder for up to 3 star brushes
- Adjustable brake and safety lock for transport
- Used standing upright or in a horizontal position
- GRP Rod 0.35" dia. with Resistant Coat & Length Marking
- Available in 50' and 65' lengths (9mm dia.)
- Viper Repair Kits Available Includes 7mm rod, Allen Nut & Key

#### The Wöhler Viper also comes with a variety of adapter options!

- M10 Viper to 3/8" Adapter converts M10 threads to 3/8" threads and allows you to use Wöhler parts with the Viper System
- M10 Viper to ProFlex and ButtonLok adapters provide flexibility when selecting rods to accompany this Viper system



Wöhler brushes are available for purchase, and do not come included with the Viper Systems.

Viper - 50'	\$505.81 501101
Viper - 65'	\$523.28 501102

#### **Viper Accessories**

Viper Replacement Rod - 50'	\$326.04 501101R
Viper Replacement Rod - 65'	\$364.57 501160
Viper Repair Kit	\$67.18 501111
M10 Viper / 3/8" NPT Adapter	\$43.16 501113
M10 Viper / Universal Thread Adapter	\$53.35 501114
M10 Viper / ButtonLok Male Adapter	\$37.99 561026
Brush Holder Assembly	\$44.46 501115

These products make us look like professionals. I would definitely recommend them to others in my field. The ease of use, quick set up, and professional look make them very valuable tools. They are an invaluable part of the selling process.

Dave Bancroft - Sweepnman Chimney, Massachusetts









#### **VIPER SYSTEMS**

The Wöhler Handy Viper cleans flue gas systems, chimneys up to 10" dia., as well as ducts and pipework. It's very lightweight and has a belt clip to use while sweeping and carrying. The GRP rod with resistant coat and length marking makes the handy viper extremely durable. Available in 50' and 65' lengths (7mm dia.), the

Handy Viper Replacement Rods are used with the Wöhler Handy Vipers for chimney cleaning. The rods come with 2 stainless steel M10 female end pieces, and are protected by a PA (Polyamid) coating. The Wöhler Handy Viper Repair Kit includes a 7mm rod end with tiny allen nut and key.

Handy Viper - 50'	\$435.92 501104
Handy Viper - 65'	\$444.66 501106

#### **Handy Viper Accessories**

Handy Viper Replacement Rod - 50'	\$296.40 501161
Handy Viper Replacement Rod - 65'	\$340.86 501162
Handy Viper Repair Kit	\$64.22 501110

The Mini Viper is well suited for tight bends and offsets making it great for cleaning dryer vents, pellet vents, gas flue pipes, and ventilation ducts. It features a hand brake and folding handle, and can be clipped to a belt.

The rod is 4.5 mm dia., 50' long, and weighs just 2.5 lbs. We also stock the Mini Viper Repair Kit, replacement rods, and brushes. The Mini Viper includes a stainle steel end piece, set screw, and an allen wrench.

Mini Vinor FO'	\$435.92
Mini Viper - 50'	501105

#### **Mini Viper Accessories**

Mini Viper Repair Kit	\$64.22 501112
Mini Viper Flexible Spiral Tip	\$56.31 501150

Looking to stock up on Viper brushes? Check out our Wöhler Brush Kits on page 125.











#### VIPER BRUSHES, THREADED

Threaded Viper Brushes have 2-3 layers of bristles, and can be reversed in the flue for scrubbing. They rely on a flexible spiral guide (not shown) for severe offsets. Round Viper Brushes may be used in rectangle flues by sizing your brush 1" - 2" larger than the inside dimension of the flue. These threaded brushes are available in stainless steel flat wire or perlon.

The Threaded Viper Stainless Steel Flat Wire Brush is constructed of premium flatwire for cleaning harder deposits in masonry/tile chimneys.

	8" dia.	10" dia.	12" dia.
Threaded Flat Wire Brush - Stainless Steel		\$39.52 501141	•

These Threaded Viper Perlon Brushes are made of a heat tolerant (122° F), black plastic fiber for light sweeping in stainless steel chimneys. They come available in a variety of sizes and either round or square styles.

	6" dia.	8" dia.	10" dia.	12" dia.
Threaded Perlon Brush - Round	1	\$39.52 501137	\$40.50 501138	\$42.48 501139

	8" x 8"	8" x 13"	13" x 13"
Threaded Perlon Brush - Square	\$55.32	\$64.22	\$73.11
	501088	501083	501033





## VIPER BRUSHES, NON-THREADED



The Viper Star Brushes are designed to be "sandwiched" between the Viper Rod base and the attachment knob. Star Brushes are available in a variety of bristles for every sweeping situation.

The Perlon Star Brush is made of a heat-tolerant (122° F), black plastic fiber for light sweeping in stainless steel chimneys.

	6" dia.	8" dia.	10" dia.	12" dia.	16" dia.
Perlon Star Brush	\$25.68 501120		\$34.27 501122	T	\$38.74 501124

This Stainless Wire Bristle Brush is made of thin stainless steel that has been corrugated. It cleans soft to medium soot in all chimneys.

	6" dia.	8" dia.	10" dia.	12" dia.
Wire Bristle Brush - Stainless Steel	1	T	\$37.54 501127	\$48.41 501128











#### **VIPER BRUSHES, NON-THREADED**

This Viper Flat Wire Star Brush is constructed of premium, stainless steel, flat wire for cleaning harder deposits in masonry/tile chimneys.

	8" dia.	10" dia.	12" dia.
Flat Wire Star Brush - Stainless Steel	\$33.28	\$34.27	\$37.54
	501129	501130	501131



This PEK Brush features high-tech fiber for light sweeping in stainless steel chimneys, ducts, pellet stoves, etc. The bristles are heat tolerant to about 300° F.

	6" dia.	8" dia.	10" dia.	12" dia.
PEK Brush	\$38.70	\$40.60	\$48.71	\$66.19
	501132	501133	501134	501135

#### MINI VIPER STAR & THREADED BRUSHES

The Threaded PEK Brushes and PEK Star Brushes for Mini Viper are made of high-tech fiber for light condition sweeping in stainless steel chimneys, ducts, pellet stoves, etc. The bristles are heat tolerant to about 300° F.



#### Mini Viper PEK Brush

2.5" dia.	4" dia.	6" dia.
\$38.83	\$46.43	\$48.71
501143	501148	501149



#### Mini Viper Star Brush

2.5" dia.	4" dia.	6" dia.	8" dia.
\$28.65	\$32.11	\$37.54	\$39.82
501147	501144	501145	501146









## WÖHLER BRUSH KITS

Perlon Brushes are black plastic fiber for light condition sweeping in stainless steel chimneys, and are heat-tolerant to 122° F. The Wöhler Perlon Brush Kit - Set of Four comes with: (1) 8" M10 Thread Brush, (1) 10" M10 Thread Brush, (1) 12" M10 Thread Brush, (1) 14" M10 Thread Brush.

#### Wöhler Perlon Brush Kit - Set of Four

\$142.27 501170





Stainless Steel Flat Wire brushes are premium, stainless steel, flat wire for harder deposits in masonry/tile chimneys. The Wöhler Stainless Steel Flat Wire Brush Kit-Set of Ten comes with: (2) 8" Star Brushes, (4) 10" Star Brushes, (4) 12" Star Brushes.

Wöhler Stainless Steel Flat Wire Brush Kit - Set of Ten

\$285.53 501171

PEK Star brushes are heat-tolerant to 300° F, and made with high-tech synthetic fiber for light condition sweeping in stainless steel chimneys, ducts, and pellet stoves. The Wöhler PEK Star Brush Kit - Set of Eight comes with: (2) 6" Star Brushes, (4) 8" Star Brushes, (2) 10" Star Brushes.

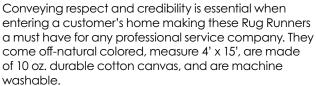
Wöhler PEK Star Brush Kit - Set of Eight

\$295.41 501172









	Purchase Quantity		
	1 - 3	4+	
Rug Runner	\$22.95	\$17.95	
4' x 15', Natural	600545	600545	



Keep your customer's home clean with these natural or black colored Drop Cloths designed with double stitched seams and hems for added strength and durability. These machine washable, 10 oz., durable cotton canvas cloths are available in 6' x 9' or 9' x 12'.

		6' X 9'	9' x 12'
Drop Cloth	Natural	\$20.77 600569	\$36.10 600592
	Black	\$46.95 600469	\$75.45 600492







#### **ROVAC 3-MOTOR VACUUM**

The RoVac 3-Motor Vacuum with HEPA filter is for chimney and dryer vent cleaning, has three powerful motors, operates at 405 cfms, and has a 70" water column lift. The motor head includes an outlet for drop lights and tools, featuring a male plug to power the third motor. When it's hooked to a heavy drop cord, you can plug it into a separate outlet to prevent an electrical overload (cord not included). The three stage filtering system filters 99.97% of debris particles down to 0.3 microns. The Vacuum includes filters, non-marking casters, a 4" x 10' hose, 3" x 12' hose, 1/2" x 8' hose, and accessories including a tool adapter, brush, crevice tool, and floor tools. It also includes a Dacron Filter Bag which

repels soot and makes clean-up easier. Replacement HEPA filters and MicroBag filters (a gray cylinder) are available. If you work with black, oily soot from oil or coal applications, this vacuum is a must-have!

The Inlet Dust Seal Cap and the Plastic Tool Caddy are for fixed Drum RoVac only. The motor brushes should be checked once a year. If power is diminished, even with clean filters, replace the brushes which average a life of 500 - 1000 hours. The RoVac 3-Motor Vacuum includes a 90-day warranty, and the motors include a oneyear warranty.











#### \$2,487.76 **RoVac 3-Motor Vacuum** 561001

#### **RoVac 3-Motor Vacuum Accessories**

HEPA Filter, 3-Motor	\$75.58 561003
MicroBag Filter, 3-Motor Blue Bag	\$63.73 561002
SootStop Dacron Filter Bag, 3-Motor	\$43.23 561027
Chimney Cleaning Hose - 4" x 10'	\$172.12 561021
Gray Hose - 3" dia. x 12.5'	\$175.36 561036
Black Hose - 1.5" x 8'	\$43.95 561115
Tool Adapter for Black Hose - 1.5"	\$11.46 561130
Round Brush for Black Hose - 1.5"	\$16.68 561129
On/Off Switch	\$16.91 561023
Power Cord	\$74.28 561028
Replacement Front Wheels - Pair	\$65.19 561105
Replacement Motor Brushes (Ametek) - Pair	\$24.94 561029





#### **ROVAC 1-MOTOR VACUUM**

The RoVac 1-Motor Vacuum with HEPA filter has a two-stage motor that is powerful, yet lightweight at less than 20 lbs. Primarily used for dryer vent cleaning and dust control, it includes a 3" x 12" hose as well as 1, 1/2" hose and accessories. It's great for branch runs, and operates at 105 cfm with a powerful 112"

water column suction, using both the microbag (blue filter) and HEPA filter (both included) to stop dust. The HEPA filtration removes 99.97% of dust to 0.3 micron particle size. The SootStop Dacron filter (red label with slick surface) repels soot and makes clean up of your RoVac much easier. When servicing oil burners

or coal stoves this vacuum is a must have! It is easy to carry or roll with non-marking casters, and operates quietly at only 78-decibels. We also offer replacement Dacron filter bags, HEPA filters, and MicroBag filters (a gray cylinder). If you work with black, oily soot from oil or coal applications, this vacuum is a must-have!





#### **RoVac 1-Motor Vacuum Accessories**

HEPA Filter, 1-Motor	\$75.95 561103
MicroBag Filter, 1-Motor - Blue	\$63.64 561102
SootStop Dacron Filter Bag, 1-Motor	\$26.45 561104
Black Hose - 1.5" x 8'	\$45.43 561115
Gray Hose - 3" dia. x 12.5'	\$160.44 561036

#### \$938.48 **RoVac 1-Motor Vacuum** 561101

### **SAFETY GEAR - SHOE COVERS**

The only shoe cover that our professional chimney sweeps will use! Made with durable, long-lasting material that won't rip or tear.

- 50 pairs per pack
- 500 per case (10 packs)

**Purchase Quantity** (Pack of 50) 10+

**Premium Shoe Covers** \$17.65 \$13.60 (Pack of 50) 604516 604516











#### **HEARTH COUNTRY ASH VACUUM**

The Hearth Country Ash Vacuum uses revolutionary technology to truly be a dust free, ash vacuum. Simple activation of the built-in, shake-off, vibrating filter allows build up to be cleared, while the lid remains on!


We also offer replacement Dacron filter bags and HEPA filters.

The Ash Vacuum Accessory Kit for pellet stoves converts the vacuum to clean tight spaces and pockets. This kit includes a: 30" mini hose, crevice tool, brush nozzle, pellet stove hose, adapter, and storage bag.

Hearth Country Ash Vacuum	\$23.60
•	561032

#### **Hearth Country Ash Vacuum Accessories**

ellet Stove Kit	\$24.57
ellel 21046 KII	561032





# IS YOUR TRUCK READY TO TAKE ON ANY JOB?

Make sure to keep stock of all your Truck Essentials! Need help outfitting a new truck? Contact us today.







#### **BUTTONLOK RODS**







#### The essential chimney sweeping rod!

The ButtonLok II Rods are designed with a dual, button system allowing more precise control of tile breaking tools such as the Tile Extractors, and still work with single ButtonLok female ends! Available in 4' lengths, with 3/4" diameter and built with the same copolymer material as the ButtonLok Slick Rods.

<sup>7</sup>/<sub>16</sub>", 3': Clean stovepipes larger than 4" dia. (small ButtonLok)

1/2", 3': Power sweep wood stove/insert flues (large ButtonLok)


½", 5': Thimble cleaning, use as a lead rod only

5%", 3': Power sweep fireplaces or larger diameter ducts (large ButtonLok)

<sup>3</sup>/<sub>4</sub>", 3': Tile breaking and deglazing with ButtonLok Tools (large ButtonLok)

	<sup>7</sup> /۱۵" dia.	⅓" dia.	%" dia.	³¼" dia.
Copolymer Slick Rod - 3' ButtonLok	\$44.15 563503	\$49.52 563500	\$56.02 563501	\$61.05 563502
Copolymer Slick Rod - 4' ButtonLok II	-	-	-	\$54.89 563504
Copolymer Slick Rod - 5' ButtonLok	-	\$66.33 563124	-	-

These ButtonLok Steel Rods are used in rotary applications, and attach to a  $\frac{1}{2}$ " drill. These rods are best when used with ButtonLok Tile Breakers, Chain Whips, and Stinger Whips.



	<b>1/4" x 1'</b>	<b>1/4" x 2</b> 1/2'	<b>1/4" x 5'</b>
	Male Only	Male & Female	Male & Female
Steel Rods ButtonLok	\$37.79	\$49.61	\$52.70
	563201	563202	563205



These Poly Rods feature a ButtonLok fitting for easy connection, and are used for chimney cleaning and chimneys with offsets. They may also be used with the Stinger Whip, and are available in a range of lengths. The  $\frac{3}{4}$ " x 3' Poly Rod connects to all the  $\frac{7}{8}$ " Poly Rods and other large connection ButtonLok Rods.

	2' length	3' length	4' length	5' length	6' length
Poly Rod - 3/4" dia. ButtonLok	- -	\$43.60 563343	- -	- -	-
Poly Rod - 1/8" dia. ButtonLok	\$51.22 563752	\$50.37 563103	\$50.19 563104	\$50.54 563105	\$56.13 563106

These .440" Fiberglass Rods are great for general chimney cleaning, and include a ButtonLok fitting on each end. These rods should never be used with a drill or for any rotary usage as they could shatter and cause injury.



	4' length	5' length	6' length
Fiberglass Rod440" dia. ButtonLok	\$38.72	\$39.56	\$42.48
	563004	563005	563006











#### **BUTTONLOK BRUSHES**

We feature two types of ButtonLok Poly Brushes. The standard ButtonLok Poly Brush is made of .075", single spiral, polypropylene bristles. It is primarily used for factory-built chimneys but can also be used for coal, oil, and gas flues with bristles that are corrosion resistant. The ButtonLok Poly Pro Lite Brush has corrosion resistant bristles for gas, oil, coal, and factory-built chimney flues. The .050" polypropylene bristles on the Poly Pro Lite are wound single spiral on a ButtonLok spine.

	5" dia.	6" dia.	7" dia.	8" dia.	9" dia.	10" dia.	12" dia.
Poly Brush	-	\$31.54	\$32.13	\$33.92	-	-	-
ButtonLok	-	562306	562307	562308	-	-	-
Poly Pro Lite Brush ButtonLok	\$31.56	\$31.57	\$34.88	\$35.19	\$39.42	\$38.80	\$40.10
	562405	562406	562407	562408	562409	562410	562412

The ButtonLok Flat Wire Brush features heavyduty flat wire with a thread and spindle design for tough scrubbing action. This brush attaches directly to ButtonLok Rods.



	6" dia.	8" dia.	7" x 7"	8" x 8"	12" x 12"	7" x 11"	8" x 12"	12" x 16"
Flat Wire Brush	\$61.80	\$66.62	\$84.77	\$77.46	\$89.66	1	\$97.06	\$109.09
ButtonLok	562206	562208	562277	562288	562222		562282	562226



The RoVac ButtonLok Round Wire Brush features round, oil-tempered, wire bristles in a double spiral configuration. It's a great sweeping brush for clay tiles, and connects to ButtonLok Rods.

	5" dia.	6" dia.	7" dia.	8" dia.	9" dia.	10" dia.	11" dia.	12" dia.	14" dia.
Round Wire Brush ButtonLok	\$41.42 562105	\$40.05 562106	\$43.95 562107	\$46.09 562108	\$50.25 562109	\$48.69 562110	\$53.06 562111	\$54.55 562112	\$58.24 562114
		6" x 6"	6" x 10	)" 7	" x 7"	7" x 11"	8" x	c 8"	8" x 12"
		\$56.46 562166	\$62.12 562160		55.72 62177	\$71.03 562171	\$59 562		\$72.67 562181
		9"x 9"	9" x 13"	10" x 10	)" 11" x	11" 12"	x 12" 12	2" x 16"	14" x 14"
		\$63.25 562199	\$65.74 562193	\$66.26 562100	•			\$80.51 562126	\$72.47 562144














The Oval Master Series Brush is great for sweeping clay tiles, featuring round, oil-tempered, wire bristles in a double spiral configuration.

	4 1/4" x 7"	4 ¼" x 10"
Oval Master Series Brush ButtonLok	\$67.75 562147	\$67.81 562140



ButtonFlex Brushes have floppy, poly bristles set into a wood core. This makes them ideal for cleaning light creosote in factory-built chimneys. The ButtonLok fitting provides a connection to ButtonLok Poly or ButtonLok Heavy-Duty Fiberglass Rods.

	6" dia.	8" dia.	12" dia.	16" dia.
ButtonFlex Wood Core Poly Brush ButtonLok	\$39.38 563306	1	\$47.74 563312	T

#### **DUCT CLEANING BRUSHES**

ButtonLok Duct Cleaning Brushes are available in three different sizes, attach to large ButtonLok rods, and are designed for heavy-duty spinning. The floppy, nylon bristles make these the ideal brushes for dryer vent cleanings.

Custom sizes are available, call for more details!

	12" dia.	16" dia.	24" dia.
Duct Cleaning Brush ButtonLok	\$60.02	\$64.98	\$73.31
	565012	565016	565024



Duct cleaning has become a lucrative add-on business for Chimney Professionals. These Duct Cleaning Brushes have floppy bristles, and are great for cleaning ducts as well as large gas or oil flues. It has a standard %" fitting, and connects to standard fiberglass rods.

	12" dia.	16" dia.	24" dia.
Duct Cleaning Brush %" NPT	\$56.18	\$60.39	\$72.63
	505112	505116	505024











#### **BUTTONLOK ROTARY CLEANING**

The stiff Smoke Chamber Spin Brush flares out with .055" bristles as it starts to spin, wiping heavier creosote out of the smoke chamber. It's great for reaching into corners, cracks, and irregular surfaces. This brush is designed for use with the ButtonLok Poly Rods, or the ButtonLok Steel Rods.

Smoke Chamber Spin Brush - Stiff ButtonLok

\$88.22 563302

This medium Smoke Chamber Spin Brush is for lighter, more brushable creosote. It flares out with .040" bristles as it starts to spin, wiping creosote out of the smoke chamber. It's great for removing light soot from corners, cracks, and irregular surfaces. This brush is designed for use with the ButtonLok Poly Rods, or the ButtonLok Steel Rods.

0.05 3734



The Super Scrub Power Sweeping Whip cleans chimneys gently, yet effectively. It can be used with the ButtonLok Poly Rods or ButtonLok Nylon Rods. The Small Super Scrub Whip is designed for smaller diameter liners up to 7", such as wood stoves or fireplace inserts, and features a ButtonLok connection. The Super Scrub Whip Replacement Strands are for use with the Super Scrub Power Sweeping Whip. Both of these whips feature ButtonLok Female connections.

Super Scrub Power Sweeping Whip - Medusa	\$81.34 563408
Super Scrub Power Sweeping Whip - Mini	\$83.84 563412
Whip Replacement Strands - Medusa	\$11.64 563411
Whip Replacement Strands - Mini	\$8.87 563413





The Stinger Whip set is designed for removing moderate, third-degree creosote build-up. This whip set comes with ButtonLok rod fitting, and should be used with ButtonLok Poly Rods, making removal quick and easy. A 1/2" drill with clutch and drill adapter are recommended when using this product. The Stinger Whip Set is great for quick cleanings, and features ButtonLok Female connectors.

Stinger Whip Set	\$80.00 563401
Stinger Replacement Line	\$10.48 563402









#### **BUTTONLOK ROTARY CLEANING**

These ButtonLok Power Sweep Spin Handles are 8" in length, and are designed to rotate, providing the user with a safer handle when power sweeping or tile breaking. Available in three styles: Large ButtonLok, Small ButtonLok and Large ButtonLok with ½" Drill Shank.

	Large ButtonLok	Small ButtonLok	Large ButtonLok & ½" Drill Shank
Power Sweep Spin Handles ButtonLok	\$84.45	\$68.26	\$68.26
	561069	561079	561035





These Large Missile Whips feature light aluminum whip heads with an integrated ball top. The aluminum construction offers a lighter, more cost-effective cleaning solution for light glazed creosote. The whips are .155" thick, measuring either 12" or 24" long, and can be easily replaced

Scratcher Missile Whip is designed with 1/8" steel cables, measuring 10" long and are not for use with lightweight liners. Both styles of the Large Missile Whips come with large female ButtonLok ends.

without use of any tools. The Large

	10"	12"	24"
Large Missile Whips Large ButtonLok	-	\$47.78 560013	\$50.28 560014
Large Scratcher Missile Whip Large ButtonLok	\$51.93 560023	-	-

These Chain Whip Sets clean flues up to 8" x 8" (small) & 12" x 12" (large). These sets include a hub base and rugged chains for effective cleaning. These Chain Whip Sets should be used with the ButtonLok Steel Rods, a  $\frac{1}{2}$ " drill with clutch, and drill adapter.

	Small	Large
Chain Whip Set	\$78.14	\$81.67
ButtonLok Female	563403	563404







This Cable Whip Deglazing Tool has three wire loops, is available in either 14" or 24" diameters, and is great for light to moderate cleaning of creosote build-up in chimney flues.

#### SIZING CHART

WHIP SIZE	FLUE SIZE
14"	8" - 10", 6" x 6", or 6" x 10" - 7" x 11"
24"	11" - 20", 10" x 10", or 8" x 12" - 12" x 16"

	14" ala.	24° ala.
Cable Whip Deglazing Tool	\$88.82 564767	\$96.27 564768
Cable Whip Replacement	\$16.30 564777	\$23.14 564778







#### **BUTTONLOK CLEANING TOOLS**



	4"	5"	6"
	Hinged	Fixed	Hinged
ButtonLok Scraper	\$50.05	\$49.05	\$56.36
bononicon octuper	564764	564755	564766

Use the ButtonLok Boring Tool for pounding debris from below. Always work from below to avoid compacting the blockage. This boring tool connects to ButtonLok Poly Rods.



ButtonLok Boring Tool	\$64.85
bullottok bullig 1001	564740

PterodacTILE Wedge with ButtonLok II chisel fitting! A must-have tool - as a wedge to loosen "stubborn" tiles when trying to get a grip on them with the PterodacTILE Wedge. Welded in such a way to allow the wedge to ride down the inside wall of a chimney to knock out debris and slushed mortar.







Use this ButtonLok Harpoon for removing blockages, foreign objects, and chipping at creosote, particularly in the corners. This harpoon connects to ButtonLok Rods.

ButtonLok Harpoon	\$51.40
	564720

The ButtonLok **Retrieving Tool** removes bird nests and other debris. Turn the ButtonLok rod, and it will screw into the brush, nest, or debris.



ButtonLok Retrieving Tool	\$64.85 564745
Dononieok Kemeving 1001	564745





\$34.27 **ButtonLok Double Worm Screw** 564730









# TORQUE LOCK CONNECTOR (TLC) RODS



The Torque Lock Connector Rods have a ridge on the top of the rod and a groove in the bottom of the female end. This design provides added security to prevent the rods from separating, and strengthens the joint when using rotary cleaning tools or tile breakers. These TLC connectors also provide a smooth transition joint, preventing it from catching on uneven flue tiles.

These TLC Steel Starter Rods are used in rotary applications and attach to a ½" drill. These rods are best when used with TLC Tile Breakers, Chain Whips, and Stinger Whips.

Note: Use only the Steel Rods for breaking tiles. Use the Steel Rods or ProFlex Poly Rods for rotary cleaning or sweeping. The fiberglass rods should only be used for sweeping.



		¹/₄" x 2"	1/4" x 10"
ProKleen Hex Starter Rod - $\frac{1}{2}$ " Drill $^{TLC}$		\$15.40 504304	\$17.58 504301
		1/4" x 2 ½'	½" x 5'
ProKleen Steel Rod		\$20.80 504302	\$26.47 504605
	³/8" <b>x 4</b> '	³/8" <b>x 5</b> '	³/8" <b>x 6</b> '
Fiberglass Rod440" dia.	\$14.27 504004	\$14.89 504005	\$18.16 504006
Heavy Duty Fiberglass Rod480" dia. $_{\mbox{\scriptsize TLC}}$	-	-	\$20.10 504007
		3/11 21	7/ II
ProFlex Rod		<sup>3</sup> / <sub>4</sub> " <b>x 3</b> ' \$19.37 504133	%" <b>x 5</b> ' \$30.10 504175

Looking for TLC Tile Breakers? Check out our available products in Safety & Installations Equipment, page 167.











#### **TLC BRUSHES**

The TLC connectors are unique because they actually have a "U" channel on one connector and a ridge on the opposing connector. Once connected, this creates extra strength because it's now a reinforced tongue and groove type connection. This secure connection reduces torque on the push button which makes rods with these connections ideal for rotary use. The push button is easy to release because it's actually recessed to avoid accidental disconnects.

# Flat Wire Brush

6"	7" x 7"	7" x 11"	8" x 8"	8" x 12"	12" x 12"
\$61.79	\$82.35	\$89.05	\$89.05	\$91.95	\$94.59
504206	504244	504271	504288	504282	504222







# **Nylon Duct Cleaning Brush**

24" \$53.42

504024





# PolyPro Brush

TLC

5'	' 6'	7"	8"	9"	10"
\$19 5043	· · ·	1		T	\$27.81 504310

#### **Round Wire Brush** TLC

5"	6"	6" x 6"	6" x 10"	7"	7" x 7"	7" x 11"	8"
\$28.37	\$28.93	\$43.05	\$56.75	\$34.49	\$44.51	\$63.57	\$34.49
504105	504106	504166	504160	504107	504177	504171	504108

\$48.81 \$37.83 \$52.30 \$70.38 \$38.59		8" x 8"	
504188 504109 504199 504193 504110	\$54.53 504100	\$48.81 504188	

11"	11" x 11"	12"	12" x 12"	12" x 16"	14"	14" x 14"
\$43.40	\$66.80	\$50.10	\$74.95	\$76.49	\$63.43	\$76.51
504111	504101	504112	504122	504126	504114	504144











These TLC specialty cleaning tools are ready to connect to any TLC rod or adapter.

#### **TLC CLEANING TOOLS**

Patented unique rotary action safely and effectively removes thin layers of accumulated glazed creosote and crust. The loops wipe the sides and corners of clay flue tiles to remove the buildup and gets down to the liner in minutes. It is also great for scoring heavier concentrations of surface glaze for faster penetration of liquid creosote remover applications.

14" or 24" replacement loop available for your Wizard system.

#### SIZING CHART

WIZARD SIZE	FLUE SIZE
14"	8" - 10", 6" x 6", or 6" x 10" - 7" x 11"
24"	11" - 20", 10" x 10", or 8" x 12" - 12" x 16"

Wizard Assembly - WRL-14 Loop & Starter Rod	\$93.50 504001
Wizard Assembly - WRL-14 Loop & Adapters	\$99.95 504002
14" Wizard Replacement Loop	\$41.99 501014
24" Wizard Replacement Loop	\$41.99 501024



The TLC Cyclone Brush is used for cleaning smoke chambers, attaches to a drill, and as it spins, 11" long bristles spread out to reach into corners.

Cyclone Brush	\$26.67
TLĆ	504600



The TLC Loop Adapter for Wizards will connect existing Wizard loops to the TLC Rods.

TIC Loop Adaptor Wizards	\$43.13
TLC Loop Adapter - Wizards	504409



Glaze Removal Chains	\$66.35
TLC	504503












#### **UNIVERSAL THREAD RODS**

ProFlex Rods consist of durable, flexible, polypropylene allowing them to maneuver through sharp bends, offsets, breeches, and thimbles. These rods are available in two different diameters and lengths.

	³/₄" x 3'	%" x 5'
ProFlex Rod	\$15.00	\$31.54
Universal Thread	505133	505175



#### FIBERGLASS ROD

Fiberglass rods were the original standard cleaning rod in the USA. They are made of .440" fiberglass, and each end has standard 3/8" NPT pipe threads: one female and one male end. We stock these rods in four different lengths.

	32"	4'	5'	6'	
Fiberglass Rod	\$18.58	\$17.50	\$17.39	\$20.19	
3%" NPT	503032	503004	503005	503006	



#### STEEL RODS

These Steel Rods are ideal for use with cleaning and tile breaking tools. When using these rods with a drill, be sure to select a drill with clutch for safety. The Steel Rod - 1' connects to your drill and then connects to either the 2 ½' or 5' Steel Rods.

	1/4" <b>x</b> 1'	1/4" <b>X 2</b> 1/2'	'/4" x 5'
<b>Steel Rod - 1/4" dia.</b> ProKleen Connector	\$24.28	\$36.44	\$37.91
	503301	503302	503305











#### THREADED PLASTIC CORE BRUSHES



The floppy bristles on this Plastic Core Brush are very flexible, allowing an 8" brush to be used in smaller flues, like a 6" round. In fact, this brush should be oversized for optimum cleaning. The Plastic Core Brush is great for cleaning factory-built chimneys and chimney liners. It has a large female "broom" pipe thread connection which accepts large "broom" thread rods, such as the Universal Thread Poly Rods. An adapter may be used to connect to standard 3/8" pipe thread fiberglass rods or to ButtonLok Rods.

	6" dia.	8" dia.	12" dia.	16" dia.
Polyflex Brush with	\$25.76	\$28.56	\$33.86	\$38.56
Universal Thread	505006	505008	505012	505016

#### STANDARD THREADED BRUSHES

Round Wire Brushes set the standard for cleaning brushes, utilizing their oil-tempered bristles, set in a double spiral configuration, for more surface cleaning. It can be used on clay flue tiles, and some brands of class-A and chimney liner pipe. It includes 3/8" standard pipe thread fittings, and will attach right to the fiberglass rods.



		5" d	ia. 6" die	a. 7" dia.	8" dia.	9" dia.	10" dia.	11" dia.	14" dia.
Round W %" NPT	ire Brush	\$27. 5001		T	\$38.38 500108	\$42.19 500109	\$45.24 500110	\$49.51 500111	\$55.48 500114
6" x 6"	7" x 7"	8" x 8"	10" x 10"	11" x 11"	12" x 12"	6" x 10"	7" x 11"	8" x 12"	12" x 16"
\$41.88 500166	\$46.30 500177	\$53.16 500188	\$58.33 500100	\$72.95 500101	\$67.81 500122	\$63.44 500160	\$66.24 500171	\$69.90 500182	\$82.76 500126



Polypropylene Brushes are constructed of corrosion resistant, .075" polypropylene bristles, set in a single spiral configuration. These stiff bristles make this the best cleaning brush for gas, coal, oil, prefab flues, and chimney liners. Made with a % standard pipe thread end, which connects to standard fiberglass cleaning rods.

	6" dia.	7" dia.	8" dia.	9" dia.	10" dia.	8" x 12"
Poly Brush %" NPT	\$23.99	\$26.88	\$26.25	\$26.00	\$28.25	\$39.36
	500306	500307	500308	500309	500310	500382

Flat Wire Brushes are made to remove heavy creosote by using the flat, strong, wire ends that are designed for improved scraping action. This is the type of brush used to clean, "score", and rough up the creosote before cleaning. This Flat Wire Brush includes a %" standard pipe thread end and connects to standard fiberglass rods.

	6" dia.	8" dia.	8" x 8"	7" x 11"	8" x 12"	12" x 12"	12" x 16"
Flat Wire Brush	\$52.31	\$66.79	\$68.56	\$96.64	\$89.45	\$90.44	\$120.79
3%" NPT	500206	500208	500288	500271	500282	500222	500226











#### **PROFLEX WIZARD**

The ProFlex Wizard attaches to the ProFlex or Universal Thread Poly Rods and spins, removing thin layers of glazed creosote up to  $\frac{1}{4}$ " thick. Be sure to use a ½" heavy-duty hammer drill with a clutch. Replacement loop assemblies are also available. The 14" loop works for 8" - 10" dia. flues, 6" x 6" square, and 6" x 10" - 7" x 11" rectangular flues. The 24" loop assembly works with 11" - 20" dia. flues,  $10" \times 10"$  square and  $8" \times 12" - 12" \times 10"$ 16" rectangular flues.

#### SIZING CHART

WIZARD SIZE	FLUE SIZE
14"	8" - 10", 6" x 6", or 6" x 10" - 7" x 11"
24"	11" - 20", 10" x 10", or 8" x 12" - 12" x 16"

Wizard Assembly - WRL-14 Loop & Starter Rod	\$93.50 504001
Wizard Assembly - WRL-14 Loop & Adapters	\$99.95 504002
14" Wizard Replacement Loop	\$41.99 501014
24" Wizard Replacement Loop	\$41.99 501024

#### **GLAZE REMOVAL CHAINS**

Glaze Removal Chains rely on rotary action to remove heavy thirddegree glazed creosote. The chains connect to a center hub with removable link connectors to allow for chain length adjustment.

Glaze Removal Chains	\$82.56
ProKleen	507503













#### UNIVERSAL THREAD CLEANING TOOLS



This Double Worm Screw is used for removing bird nests and other blockages. It features rust-resistant, brass, Universal Threads which connect it to Poly Rods.

**Universal Double Worm Screw** 

\$22.47 505300

These 4" and 6" Hinged Scrapers are great for removing blockages. Just slip it down, past blockages or other items stuck in the flue, then pull up on the rods and the hinge solidly locks into position, lifting the blockage. It features rust-resistant, brass, Universal Threads which connect it to Poly Rods.



This 5" Fixed Scraper is for removing blockages or just general scraping when cleaning. It features rust-resistant, brass, Universal Threads which connect it to Poly Rods.

	4" dia.	6" dia.
Universal Hinged Scraper	\$28.16	\$25.66
Used with ProKleen 505133 / 505175	505404	505406

**Universal Fixed Scraper - 5"** \$33.15 Used with ProKleen 505133 / 505175 505755



The Harpoon with universal thread is handy for removing blockages, foreign objects, and chipping at creosote particularly in the corners. It features rust-resistant, brass, Universal Threads which connect it to Poly Rods.

The Retrieving Tool makes removing bird nests and brushes that are stuck in the flue a whole lot easier. Just turn the rod and it will screw into the brush or nest so you can extract it. It features rust-resistant, brass, Universal Threads which connect it to Poly Rods.



#### **Universal Harpoon**

\$42.86 505600

**Universal Retrieving Tool** 

\$61.95 505700



This Boring Tool is great for removing blockages. It features rust-resistant, brass, Universal Threads which connect it to Poly Rods. Always work from below to avoid compacting the blockage

Universal Boring Tool \$53.85 505800



The Chisel features a tapered 1" wide blade that is 8" long and designed to remove blockages from below. It features rust-resistant, brass, Universal Threads which connect it to Poly Rods.

Universal Chisel - 1" x 8" \$44.85 505725









### **DRYER VENT CLEANING RODS**

These Dryer Vent FlexRods are extremely flexible and able to make sharp bends while cleaning dryer vents. They include a small ButtonLok fitting, and are available in multiple lengths.

	2' length	3' length	4' length	5' length	6' length
FlexRod - 5/16" dia. Small ButtonLok	\$31.09 561046	\$35.41 561006	\$39.80 561000	-	-
FlexRod - 3/8" dia. Small ButtonLok	-	\$37.20 561053	\$44.37 561054	\$46.29 561055	\$55.61 561056

Use these 3/8" shank ButtonLok FlexRod Drill Adapters for attaching the ButtonLok Dryer Vent FlexRods to a drill. The EZ Driver drill adapter self-actuates, and is designed for hands-free removal, requiring no button depression when disconnecting.

FlexRod Drill Adapter	\$27.88
Small Male ButtonLok	561020
EZ Driver FlexRod Drill Adapter	\$25.10
Small Male ButtonLok	561120





These White Slick Dryer Vent FlexRods are extremely flexible and able to make sharp bends while cleaning dryer vents. Includes a small ButtonLok, and have stainless steel connectors. The 5/16" rods are for residential use, while the 3/8" are designed for commercial usage.

	<sup>5</sup> / <sub>16</sub> " x 3'	%" x 3'
White Slick FlexRod - 3' Small ButtonLok	\$36.55 561006\$	\$37.64 561053\$

#### DRYER VENT CLEANING ROTARY BRUSH KITS

These Dryer Vent Cleaning Rotary Brush Kits come with a 3' soft rod caddy and are outfitted with varying lengths of our White Slick Rods.

The 25' kit is best used for residential applications, and contains (8) 5/6" diameter x 3' rods, (1) starter rod, (1) drill adapter, and (1) 4" brush with 10" spring leader rod.

The 35' kit can be used for either residential or commercial applications, and contains (6) 5/16" diameter x 3' rods and (6) %" diameter x 3' rods, (1) starter rod, (1) drill adapter and (1) 4" brush with 10" spring leader rod. The Heavy 35' kit is designed for commercial use, featuring all %" White Slick ButtonLok Rods.

	25'	35'	35' Heavy
<b>Dryer Vent Cleaning Rotary Brush Kit</b> ButtonLok	\$376.90	\$494.64	\$517.31
	561730	561731	561732











#### **DUCT CLEANING BRUSH**

The Dryer Vent Brush with ButtonLok female end features round, oil tempered bristles in a double spiral configuration. It's a great sweeping brush for dyer vents and pellet stoves, and connects to ButtonLok rods. This product is available in Stainless Steel and 10" Spring - ButtonLok Female options!





**Propeller Brush Stainless Steel** 

#### **Propeller Brush**

	3" dia.	4" dia.	6" dia.
Propeller Brush ButtonLok Female	\$44.45 561703	\$44.15 561704	\$51.71 561706
Propeller Brush & 10" Spring Leader Rod ButtonLok Female	\$60.78 561713	\$60.78 561714	-
Propeller Brush - Stainless Steel ButtonLok Female	\$41.86 561703SS	\$44.28 561704SS	-



Propeller Brush & 10" Spring Leader Rod

ButtonLok Duct Cleaning Brushes are available in three different sizes, attach to large ButtonLok rods, and are designed for heavy-duty spinning. The floppy, nylon bristles make these the ideal brushes for dryer vent cleanings.

Custom sizes are available, call for more details!

	12" dia.	16" dia.	24" dia.
Duct Cleaning Brush	\$57.89	\$62.79	\$70.84
ButtonLok	565012	565016	565024





Duct cleaning has become a lucrative add-on business for Chimney Professionals. These Duct Cleaning Brushes have floppy bristles, and are great for cleaning ducts as well as large gas or oil flues. It has a standard 3%" fitting, and connects to standard fiberglass rods.

	12" dia.	16" dia.	24" dia.
Duct Cleaning Brush %" NPT	\$49.49	\$54.95	\$65.99
	505112	505116	505024









## **ECONOSPIN PELLET/DRYER VENT CLEANING BRUSHES & RODS**

These Econospin Pellet Stove Brushes with twisted, wire center can be used in conjunction with these Nylon Rods and Econospin Drill Adapter to create an effective, and convenient, pellet stove or dryer cleaning tool. The Nylon Brush with rounded, plastic core can also be used in the same applications for hand brushing or rotary cleaning. These rods and brushes are 5/16" dia. with 18 threads.

	3" dia.	4" dia.
Econospin Pellet Stove Brush	\$10.95	\$15.95
Econospin relief Slove Brosil	561503	561504
Nylan Prush Paundad Plastia Cara	\$10.32	\$12.20
Nylon Brush, Rounded Plastic Core	561603	561604

	3' length	4' length
Nylon Rod	\$9.28 561516	\$12.37 561602
Econospin Drill Adapter		\$5.23 561510

#### DRYER VENT CLEANING TOOLS



This "Y" Adapter attaches to any vacuum with a 3" or 4" exhaust port and to the dryer vent. It allows you to clean from inside the home by inserting the rod through the plastic star-shaped opening on the "Y".



This 10" Spring Leader with 4" dia. dryer vent brush, and Male and Female ButtonLok ends is an invaluable component when it comes to dryer vent cleaning. This product makes cleaning dryer vents simple and quick, preventing buildup of debris and fire hazards.

"Y" Adapter	\$73.72
i Adaptei	561004

Spring Leader Rod - 10"	\$40.50
ButtonLok Male & Female	561028A



These Full Filament Brushes are great dryer vent brushes, come with a Female ButtonLok end, and are available in three sizes. These versatile brushes can be attached to any ButtonLok Rod, but also are available with a 10" Spring Leader Rod. This is an effective dryer vent cleaning tool, preventing buildup of debris and fire hazards in your dryer system.

	s ala.	4 ala.	o ala.
<b>Full Filament Brush</b> ButtonLok Female	\$28.55	\$30.37	\$32.29
	561027A	561007	562705
Full Filament Brush & 10" Spring Leader ButtonLok Female	\$50.78	\$49.71	\$53.36
	561027B	561005	562715











#### DRYER VENT CLEANING TOOLS



These ButtonLok Snagless Whip Heads are the ideal tool for navigating pellet vents, outdoor boiler fire tubes, HVAC and dryer vent ducts or chimney liner and Class A pipe with ease! This all-inclusive tool is designed with a 3' white ButtonLok slick rod connected

to snagless whip heads making it extremely versatile allowing strands to not get caught in tight spaces. For best result when cleaning from the bottom up, make sure to use our new EZ ButtonLok Driver Adapters!

	74	7/ <sub>16</sub>	′/16
	10" Whip	10" Whip	12" Whip
Snagless Whip Head & Slick Rod - 3' ButtonLok	\$46.07	\$50.48	\$54.84
	560019	560020	560021



The Missile Whip is used for rotary cleaning of dryer vents and pellet vents. It has a small ButtonLok fitting for use with dryer vent cleaning rods. The whip line is easily replaced.

Missile Whip	\$40.03
Small ButtonLok	560018



Blockage Removal Tool	\$35.09
Buttonl ok Female	561008



The Guide Ball moves flexible rods around offsets, eliminating hangups. Just feed the guide ball outside, then put the brush on and pull back to laundry room.

Guide Ball	\$26.78
Buttonl ok Female	561019



This RoVac Noise Maker spins around, producing a rattle in the vent, helping to locate blockages or disconnected vents. When the rattle goes silent the disconnect is found!

Noise Maker	\$28.14
ButtonLok Female	561010







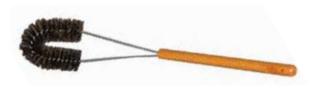




This Pellet/Dryer Vent Brush features quality, nylon bristles, and a guide ball to help prevent snagging. It screws onto Pellet Rods, and is stocked in 3" and 4" diameters. The flexible 4' Pellet/Dryer Vent Rods have a threaded male and female end  $(\frac{1}{4}" - 20 \text{ thread})$ . These are an economical choice for cleaning pellet appliance flues and dryer vent flues, and are for hand brushing only.

	3" dia.	4" dia.
Pellet/Dryer Brush 1/4" - 20 Thread	\$10.48 500403	\$13.98 500404
Pellet/Dryer Rod - 4' 1/4" - 20 Thread	-	\$30.24 500405

#### HAND BRUSHES



This Smoke Chamber Brush has an angled head and long reach, allowing you to quickly and easily clean your fireplace's smoke shelf. The durable, wooden handle, and tough bristles on this brush can withstand rigorous use.

\$27.55 **Smoke Chamber Brush** 505026



Use this "U" shaped brush with 1/4" heavy wire for cleaning corners of the smoke chamber. Be sure to use it with adapter (509200) and rod (503032) for best results.

\$33.40 "U" Shaped Brush 502200



Use this Chamber Brush for removing heavy buildup of creosote in the smoke chamber, firebox or damper area. The polypropylene bristles are 2" long, and the handle is 20" long, providing extra reach.

\$19.20 Chamber Brush 502000



This 14" Lint Brush with wood handle is for cleaning front door lint traps.

\$20.88 Lint Brush - 14" 563301















The flexible 30" long Lint Extracting Brush will work on over 90% of dryers, whether the trap is on the top or on the bottom.

Lint Everanting Prush	\$8.43
Lint Extracting Brush	501199



Hand Brushes are used to scrub the firebox, damper, or smoke shelf. The Wire Duster and Scratch Brushes feature stiff metal bristles, and heavy-duty wooden handles. The Millbury has softer bristles for lighter cleaning.

Scratch Brush	\$8.49 502100
Millbury Duster Brush	\$30.69 502201



These Noodle Brushes can be used for hard to clean firebox corners, lint traps or anywhere you need a bendable brush. A handy brush to have on any truck, it is capable of bending to many configurations.

	17" long	27" long
Noodle Brush	\$12.45 563317	\$15.33 563327
	3" dia.	4" dia.
<b>Nylon Brush</b> 5/16" - 18 Thread	\$8.73 561603	\$9.99 561604





#### CHAMBER EASE

Chamber Ease is a tool used to scrape debris off hard-toreach smoke shelves.

\$48.29 Chamber Ease - Smoke Shelf Scraper **NCCE** 







**\_**;

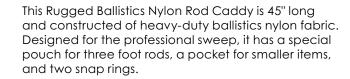


#### **ROD CADDIES**

These Open End Caddies are constructed with tough, ballistics nylon, and designed with a double bottom providing a long-lasting, and durable solution for carrying rods. Available in three and five foot lengths, featuring an open end design with available Rod Caddy Whip Head Cover to prevent stains and soot transfer after cleanings. The Rodtech Zipup Open Bag Caddy measures 47" long, and is designed as an all-inclusive system with its side zipper.

	3	3
Open End Rod Caddy	\$99.70 563433	\$111.73 563432

Rod Caddy Whip Head Cover	\$50.32 563434
Rodtech Zipup Open Bag Caddy - 47"	\$111.35 563447



Rugged Ballistics Nylon Rod Caddy \$76.10 601500

## **BUTTONLOK ADAPTERS & ACCESSORIES**

These ButtonLok Adapters enable you to connect small and large Male or Female ends on ButtonLok Rods together. This is helpful where more flexible rods are needed first and can be better controlled by stronger rods, or where very small whips need to be worked with tougher rods. The Converter Rod is used when connecting ButtonLok connection rods with ProKleen connection rods.

ButtonLok Adapter - Small Male / Large Female	\$46.54 563203
ButtonLok Adapter - Large Male / Small Female	\$46.54 563204
Converter Rod - ButtonLok Male Rods / ProKleen Rods	\$51.10 563212





















**BUTTONLOK ADAPTERS & ACCESSORIES** 



The Male Large Universal Thread to Female ButtonLok Adapter (561011) connects ButtonLok Rods to Wood Core Brushes, and tools with Large Universal Threads. The Female Large Universal Thread to Male ButtonLok Adapter (562012) fits the Large Universal Thread Rods to ButtonLok Brushes, Tools and Rods.



\$25.79 Universal Thread Male / ButtonLok Female Adapter 561011 \$28.57 Universal Thread Female / ButtonLok Male Adapter 561012

The %" NPT Male to ButtonLok Female Adapter (561013) connects standard fiberglass rods with a 3%" end to ButtonLok brushes, tools, and rods. The 3/8" NPT Female to ButtonLok Male Adapter (561014) connects standard 3/8" pipe thread brushes and rods to ButtonLok Rods.

3/8" NPT Male / ButtonLok Female Adapter	\$26.47 561013
3/8" NPT Female / ButtonLok Male Adapter	\$29.99 561014







The Steel Rod End Replacement, Male End (563206), replaces the broken end of a male Steel Rod or converts a small button steel rod to ButtonLok. The Steel Rod End Replacement, Female End (563207), replaces the broken end of a female Steel Rod or converts a small button steel rod to ButtonLok.



	male Ena	remale Ena
Steel Rod End Replacement ButtonLok	\$28.14 563206	\$23.87 563207
20110112011	000200	000=0.

ButtonLok Drill Adapters come in two styles, with dual size options. The standard ButtonLok Drill Adapters feature a large ButtonLok connector that connect easily to drills when using tile breakers, chains, and other heavy rotary equipment. The EZ ButtonLok Drill Adapter self-actuates in both directions, and requires no-hands when removing from rods! This adapter doesn't disconnect when spinning, but when pulled back easily releases for faster bottom up cleaning on chimneys.

	3%" shank	½" shank
ButtonLok Drill Adapter	\$31.81 561018	\$31.81 561118
<b>EZ ButtonLok Drill Adapter</b> Bottom Up Use Only	\$29.64 561038	\$29.64 561138













#### **BUTTONLOK ADAPTERS & ACCESSORIES**

This ButtonLok Cleaning Tool Adapter is used to connect ButtonLok Steel Rods to small button style tools and tile breakers.

\$37.45 Cleaning Tool Adapter - ButtonLok Female / ProKleen Male 563208



The %" Brush to ButtonLok Adapter connects standard %" brushes to ButtonLok rods.

3/8" NPT Brush / ButtonLok Rod Adapter	\$26.28
/8 NFT BIOSIT / BUTTOTILOK KOU AUUPTET	561015

#### **TLC ADAPTERS**









504403 ProFlex Female / TLC Male **Adapter** 

504402 ProFlex Male / TLC Female Adapter

504406 ProKleen Female / TLC Male Adapter

504405 ProKleen Male / **TLC Female Adapter** 



504038 3/8" NPT Female / TLC Female Adapter



504409 TLC Loop Adapter for Wizards



504400 3/8" NPT Male / TLC Male Adapter

ProFlex Female / TLC Male Adapter	\$15.40 504403
ProFlex Male / TLC Female Adapter	\$12.78 504402
ProKleen Female / TLC Male Adapter	\$15.40 504406
ProKleen Male / TLC Female Adapter	\$8.69 504405
1/4" Female / TLC Female Adapter	\$7.52 504408
1/4" Male / TLC Male Adapter	\$7.05 504407
3/8" NPT Female / TLC Female Adapter	\$8.44 504038
3/8" NPT Male / TLC Male Adapter	\$8.45 504400
TLC Loop Adapter for Wizards	\$43.13 504409









### **BRUSH & ROD ADAPTERS**

M10 Viper / 3/8" NPT Adapter	\$40.13 501113
M10 Viper / Universal Thread Adapter	\$48.10 501114
M10 Viper / ButtonLok Male Adapter	\$33.05 561026





The Quick Disconnect Socket threads onto a %" fiberglass rod. The Quick Disconnect Plug completes it for a quick and easy connection, avoiding having to unscrew each rod.

3/8" NPT Socket - Quick Disconnect	\$36.89 509000
3/8" NPT Female Plug - Quick Disconnect	\$17.88 509101
3/8" NPT Male Plug - Quick Disconnect	\$10.62 509100



This 1/4" - 3/8" Adapter is used most commonly to connect the "U" Brush to 3/8" NPT fiberglass rods.

1/" 3/" NDT Adamtor	\$8.00
1/4" - 3/8" NPT Adapter	509200

This %" Female to Universal Thread Female Adapter connects rods or brushes with a 3/8" NPT to universal thread rods and tools.

%" NPT Female / Universal Thread Female Adapter	\$15.18 509300
---	-------------------



This 3/8" Male to Universal Thread Male Adapter connects rods or brushes with a 3/8" NPT to universal thread rods and tools.

3/8" NPT Male / Universal Thread Female Adapter	\$15.65 509400
	307400











#### PCR CREOSOTE REMOVAL

PCR (Poultice Creosote Remover) is a product designed to completely remove third-degree glazed creosote from flue tiles or stainless steel chimney liners by dissolving and absorbing the creosote. As it absorbs the creosote and dries, this product loses its adhesive properties, falls off the sides of the flue tiles, and can be easily removed by chimney sweeping. PCR can be applied with a brush in areas that are easily accessible or with a specially designed tool that can be pulled up through the chimney

by a winch. In order to clean creosote in smoke chambers, PCR can be applied with our Smoke Chamber Sprayer (750000). PCR eliminates the need for dangerous, destructive, cleaning methods and should be used where glazed creosote is present in order to eliminate the dangers of chimney fires.

The PCR Applicator Packages includes: (1) RS-44 Pulling Head, (1) Pulling Head Connector Kit, and (3) Foam Cuts & Bottom Plates measuring 12" x 12", 8" x 12", and 8" x 8".

PCR Poultice Creosote Remover - 25 lb. pail	\$205.67 750450
PCR Applicator Package	\$533.97 730107
Smoke Chamber Sprayer	\$1043.65 750000

#### We are happy to provide you with some free ACS Brochures. Call to order!



#### **ACS CREOSOTE REMOVAL**



**Before** 

Anti-Creo-Soot (ACS) is an environmentally safe, nontoxic liquid catalyst that modifies dangerous creosote. For maximum effectiveness, spray daily into the firebox and on the wood during low fire conditions to convert the creosote to a harmless ash. ACS improves combustion



After

and promotes cleaner burns, which makes it an important part of any wood burning maintenance program. It also reduces ash and clogging in pellet stoves. ACS is safe to use in appliances with catalytic combustors, and should never be used as an alternative to chimney cleaning.

	Purchase 1 - 11	Quantity 12+
ACS Creosote Remover - 32 oz. spray bottle	\$18.75 730102	\$18.75 730102
	Purchase 1 - 3	Quantity 4+

















ACS Gas Log & Soot Remover works great for clearing up soot on gas logs. Simply spray it on the logs while burning hot and watch the carbon and soot build-up disperse. Not for use on light-weight fiber logs or white birch log sets. It is easy to use and cleans up logs in a snap!

**Before** 

**After** 

#### **Purchase Quantity**

1 - 11	12+
\$14.73	\$14.73
730202	730202

ACS Gas Log & Soot Remover - 16 oz. spray bottle

Home & Hearth Cleaner is an industrial strength, citrus cleaner. The high alkalinity citrus detergent effectively cuts through smoke and creosote. Home & Hearth Cleaner combines the natural cleaning power of citrus with strong cleaning agents to tackle most tough household cleaning jobs.

> **Purchase Quantity** 1 - 11 12+

\$12.68 \$12.68 ACS Home & Hearth Cleaner - 32 oz. spray bottle 750101 750101







#### CRE-AWAY CREOSOTE REMOVAL



Cre-Away modifies third-degree creosote by converting it into a more brittle state that has a different expansion/contraction rate than the flue. During heating and cooling cycles, the creosote starts to lose its adhesive properties, making it easier to remove by chimney sweeping.

First, a reactive agent neutralizes the creosote making it less corrosive to metal components, and less flammable. Second, a dehydrator absorbs the oils and moisture contained in some forms of creosote. Third, a combustion inhibitor helps reduce the chance of chimney fires. Finally, a magnesium catalyst helps break down thirddegree creosote when the flue is heated by normal use. Cre-Away is effective on all types of creosote but not recommended for catalytic stoves.

For professional application, use Cre-Away Pro, available in a 25 lb. pail. By using a small compressor you can make a comprehensive application, making sure to get all the nooks and crannies. You can then leave a small bottle of Cre-Away with your customer to use daily. Use the Cre-Away, Professional Applicator for easy application!

#### **Purchase Quantity**

	1 - 5	6+
Cre-Away Creosote Modifier - 16 oz. bottle	\$17.53 750208	\$17.53 750208

Cre-Away Professional Strength - 25 lb. pail (applicator sold separately)	\$141.12 750209
Cre-Away, Professional Applicator Requires Compressor (not included)	\$91.18 <b>75</b> 1001











### STAGE ONE, (TSR) CREOSOTE REMOVAL

Use Stage One Creosote Remover Powder in wood burning appliances vented with factory-built chimneys. It acts as a catalyst changing creosote to a dry, flaky compound.

\$14.65 Stage One, Creosote Remover Powder - 2 lb. tub 741002





#### **PAINT "N" PEEL**

ChimneySaver Paint "N" Peel Fireplace Cleaner is a safe, effective, and easy way to clean your fireplace. We suggest wiping down the surface with a damp cloth to begin, then tape off areas around the affected masonry. The product can then be brushed on and dries to a thick, rubbery, non-hazardous film within 24 hours. After completely drying, it is easily peeled away from the surface and discarded. Paint "N" Peel Fireplace Cleaner saves you time and eliminates the hassle of cleaning your smoke/soot stained fireplace. This product works on nearly all masonry surfaces including brick, stone, marble, slate, tile, concrete, mortar, limestone, and cultured stone.

Not only is this product extremely effective, it is environmentally friendly, can be used for interiors or exteriors, and has no noxious odors!

Paint "N" Peel - 1 gal. Container

\$99.08 759003













#### INTERIOR CLEANING PRODUCTS

Speedy White is a highly concentrated fireplace cleaner that removes creosote, smoke stains, soot, and grease from glass, stone, brick, and hearths.

**Purchase Quantity** 

1 - 11 12+

\$15.49 \$10.85 Speedy White Fireplace Cleaner - 22 oz. bottle 710225 710225







Williams Stove & Grill Polish is a virtually odorless semi-paste which is easily applied and buffed when dry. It brings a low-luster dark gray finish to unpainted cast-iron appliances.

**Purchase Quantity** 1 - 11 12+

\$10.17 \$8.13

Williams Stove & Grill Polish - 3.5 oz. tube 742909 742909

This GFC Glass Cleaner cleans white film build-up and soot on glass/ceramic windows of gas or wood fired heating appliances.

> **Purchase Quantity** 1 - 11 12+

\$8.75 \$6.99 GFC Glass Cleaner - 8 oz. bottle 710122 710122

Our Orange Pumice Hand Cleaner deeply scrubs dirty hands while conditioning dry, cracked skin. Convenient jug includes pump.

#### \$29.74 **Heavy-Duty Orange Pumice Hand Cleaner** 600300

Scrubs are pre-moistened, heavy-duty towels with pumice scrubbing power. It's the perfect hand cleaner for those dirty jobs. These Scrubs Hand Towels (72 count) remove dirt, tar, oils, paints, adhesives, epoxies, caulks, inks & dyes, urethanes, lubricants, cable jelly, and asphalt.

\$51.89 Scrubs Hand Towels (72 count) 600301

Rags in a Box (200 count, center pull, 10" x 13" box) are perfect for absorbing grease and oil or applying wax, polish or stain. These rags absorb liquid like a sponge, and are strong enough for tough cleanup jobs.

\$15.16 Rags in a Box (200 count) 600480













# **SAFETY & INSTALLATION TOOLS**

157 - 169

# FEATURED: PTERODACTILE™ TILE EXTRACTORS

These PterodacTILE™ Tile Extractors are indispensable tile removing tools that are a must-have for any professional chimney technician! They are designed to remove tile with minimal mortar slush, or to remove large pieces of tiles, blockage, etc. Using their ButtonLok connections, the extremely tough jaw material rips out tiles with ease! The Large Tile Extractors have been redesigned with an adjustable jaw to take on any size tile or debris!

168



RIDGEPRO™

161



**EXTENSION LADDERS** 

162

PIVIT LADDER ACCESSORIES



Capable of withstanding thousands of pounds of pulling force. The must have roof safety device for any professional chimney sweep!

Extension Ladders are easy to handle, lightweight, and can be conveniently transported!

These ladders are ideal for climbing multiple roof levels.

The latest in ladder safety!
PiViT Ladder Accessories
are great additions to any
technician's truck, and the
perfect tools for the safety
conscious sweep!



#### **SAFETY GEAR - RESPIRATORS & HEAD PROTECTION**

The Half-Mask and Full-Face Respirators use negative pressure to draw air in through the filters when breathing. For most effective use, a clean shaven face is required by user - facial hair prevents a mask-to-skin seal, preventing the respirator from working effectively. We stock the Organic Vapor Cartridge as well as the Peel Away Lenses (for the Full-Face Mask) which help protect the respirator lenses from scratching.

Half-Mask Respirator	\$49.95 604012
Full-Face Respirator	\$458.59 604000
Organic Vapor Cartridge (Per Pair)	\$47.09 604100
Peel Away Lenses (Pack of 15)	\$36.65 604205





Half-Mask Respirator

**Full-Face Respirator** 

Dust Masks provide quick protection against dust and wood particles. Not a substitute for a respirator, these masks come in a box of 50.



Head Socks are great for keeping soot out of your hair and ears. Made of washable cotton, and come in a package of 12.



Dust Mask	\$13.71
(Box of 50)	604509

Head Sock	\$37.15
(Pack of 12)	604510

#### **SAFETY GEAR - SHOE COVERS**

The only shoe cover that our professional chimney sweeps will use! Made with durable, long-lasting material that won't rip or tear.

- 50 pairs per pack
- 500 per case (10 packs)

, , ,	Purchase Quantity	
	1 - 9	10+
Premium Shoe Covers (Pack of 50)	\$17.65 604516	\$13.60 604516











Tyvek Suit & Hood


#### **SAFETY GEAR - BODY & FALL PROTECTION**

- Soot protective suit
- Zipper front, Elastic Wrist/Ankle, and attached Hood
- Microporous material
- Comes in Packs of 25

	Medium	X Large	XX Large
White Coveralls (Pack of 25)	T	T	\$136.25 680200XXL

- Soot protective suit
- Zipper front, Elastic Wrist/Ankle, and attached Hood
- Increased Room in Torso
- Reinforced Zipper
- Elastic Waist
- Microporous material

	Large	X Large	XX Large
Tyvek Suit & Hood	\$27.57	\$30.89	\$26.49
	604504	604507	604508



Fall Protection is paramount to any type of roof based work. It only takes one slip to impact your health for the rest of your life. This Fall Protection Kit is OSHA approved and includes: harness, reusable roof anchor, 50' lifeline rope, counterweight, and lanyard.

\$244.09 **Fall Protection Kit** 604404



# LADDER SAFETY

Always be sure to follow ladder safety guidelines during an installation or any job requiring roof work! For tips on choosing the right ladder and proper safety guidelines, visit: AmericanLadderInstitute.org/BasicLadderSafety









#### **SAFETY GEAR - GLOVES**

Chimney Sweep Long Gloves are fully lined for extra protection. One size fits most.

Chimney Sweep Gloves	\$35.43
(Pair)	500275



**Chimney Sweep Gloves** 



- 14" Kevlar Sleeve & Thumb Hole
- Cut resistant sleeve
- Comes in Black!

Kevlar Sleeve - 14"	\$17.69
(Single Sleeve)	600714

These Black Nitrile Gloves are powder free, and made for medical and general use. They are 5 mm thick at the palm for added strength and chemical resistance.

	L	XL	2XL
Black Nitrile Gloves	\$13.22	\$13.22	\$13.22
(Box of 100)	600452	600451	600450

The perfect gloves for working with Chamber Safe!



#### **SAFETY GEAR - EYE PROTECTION**

These premium, anti-fog, and splash protecting Safety Goggles are constructed of soft PVC so they fit comfortably to your face. They feature a wrap around polycarbonate lens to protect against impacts and debris.



Our Gray Safety Sun Glasses meet safety standards, and are less restrictive than safety goggles. They are also available in clear.

Vatety (=0dales	4.15 4500
-----------------	--------------

	Gray	Clear
Safaty Classes	\$5.54	\$3.76
Safety Glasses	604502	604501







#### **RIDGEPRO™**



#### The Ultimate Roof Safety Device!

Nothing is more important than the safety of your technicians when in the field - that's why Lindemann Chimney ensures that our technicians carry this tool on every single truck! The RIDGEPRO™ is the trusted roof safety device of Lindemann certified chimney sweeps.

"This tool allowed access to a chimney that we otherwise would not have been able to without the use of scaffolding. Because of this new ridge hook system, it should allow techs to get to the top of chimneys to get better measurements. I recommend sweeps carry this on their vans - gaining access to difficult chimneys will only help to save you money on labor hours, and material."

- Derek Schafernak, Lead Technician, Lindemann Chimney Service



The Pitch & Slope Locator allows you to easily find the pitch of the roof prior to stepping off the ladder.



This Permanent Mount Shoulder Rest is waterproof, lightweight, and weighs less than 2 oz. It conforms to the shoulder, and has excellent vibration and shock absorbency. It fits most standard ladders with rails, and measures 13 ½" long x 2 7/8" wide x 15/16" thick. This product features an easy peel and stick assembly.

Pitch & Slope Locator

\$13.95 109102

#### **Shoulder Rest - Permanent Mount**

\$20.95 502411



The RidgePro	\$680.67 109100
The RidgePro Extension Pole	\$89.01

The ultimate tool to get you safely from the ladder, to the roof peak, and back again - the RIDGEPRO™ is the preferred safety device for our professional chimney sweeps! The main body is constructed of high-grade aluminum, capable of withstanding thousands of pounds of pulling force, and features an adjustable pitch-selection grid with an incremental range, able to adjust from 6/12 to 12/12 roof pitches. The two padded cross members are designed to protect any existing surface material from damage, balances the user, and has four holes that can receive 5/16" lag bolts as an anchoring option. The RIDGEPRO™ also features a stainless steel shackle to receive the rope and harness clip, and a set of preinstalled wheels to roll The RIDGEPRO™ to and from the peak.

Take advantage of the built-in coupler that receives the RidgePro Extension Pole - a locking extension pole (not nylon-threaded) which can extend from 8' - 16' (sold separately) to easily reach the roof peak!





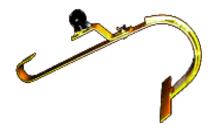




### **LADDERS & ACCESSORIES**



This Heavy-Duty Ridge Hook with wheel attaches to your ladder and hangs over the roof ridge, providing extra stability when climbing up the roof. It has a reinforced rod around the hook for extra strength and is great for metal roofs, steep pitches, and more.



This Ladder Leveling System helps level the ladder when working on uneven ground. This product attaches quickly to the bottom of the ladder to provide adjustment for slopes, and can only be used on Type II ladders.

**Heavy-Duty Ridge Hook** 

\$98.79 109000

**Ladder Leveling System** 

\$185.45 502410



These light weight and durable straps are made from woven polypropylene webbing and double stitched for maximum strength. Designed to secure ladders and light weight material to construction vehicles, Pro-Strap's easy to use hook loop fastening system saves you time and gives you peace of mind.

Used by our Professional Sweeps, these are an absolute must for securing ladders to trucks!

 43"
 72"

 Pro-Straps
 \$28.29
 \$31.52

 (Pack of 2)
 730000
 730001

This 14' Extension Ladder is easy to handle, lightweight, and great for use around the home or RV. This ladder is small enough to fit in the trunk of your car, and strong enough to have a 250 lb. capacity rating. (14 ft climb height, 10.5 ft extended height)

This 16' Tactical Extension Ladder is designed for use by military, special forces, and tactical squads. It is strong, portable, lightweight, non-reflective, and has a 300 lb. capacity rating. (16 ft climb height, 12.5 ft extended height)

This 16' Professional Telescopic Extension Ladder is made from lightweight, aircraft grade aluminum that can withstand heavy-duty work with a 300 lb. capacity rating. Featuring wide angled rungs that create a level footing to increase comfort on long work days, this is the ideal choice for extension ladders! This ladder is exceptionally portable making it easy to pack up and store inside your vehicle or warehouse.

(16 ft climb height, 12.5 ft extended height)





14' Extension Ladder - Telescopic	\$382.11 129901
16' Extension Ladder - Black, Tactical	\$553.72 129900
16' Extension Ladder - Professional Telescopic	\$553.72 129902







#### PIVIT LADDER ACCESSORIES



PiViT Platforms are designed to pair with the PiViT Ladder Tool to create a stable working platform directly on a ladder! This platform comes with tool cutouts, and is wide enough to accommodate a 12" walk board. The PiViT Ladder Tool is required for use.

\$34.37 **PiViT Platform** 502421



The PiViT Ladder Tool is a patented tool for leveling extension ladders, designed with polypropylene, nonskid material. This product supports up to 500 lbs., and creates a stable platform for your ladder when working on: steps, stairs, roofs, and uneven ground!

\$128.57 **PiViT Ladder Tool** 502420



The PiViT Ladder Helper is designed to safely fit over household and commercial gutters, and is constructed of polypropylene. The Ladder Helper protects the gutter system and securely holds the ladder in place via antislip, ribbed rubber and ladder guides.

\$46.80 **PiViT Ladder Helper** 502422



Roof Boots can be used on a 7/12 or greater pitch asphalt or shingled roof providing easy, and safe roof access for a ladder or PiViT Ladder Tool. Roof Boots are easily secured (instructions included), and can provide security with the PiViT Ladder Tool up to 20/12 roof pitches.

PiViT Roof Boot (One Pair)

\$84.63 502423











#### STAIR CLIMBING FORKLIFTS

Stair Climbing Forklifts by Escalera have side frames made from tough tempered, aluminum alloy and feature steel lift frames with 28" long forks, allowing loads to be raised up to 54" - high enough to load or unload a semi-truck! All Escalera Forklifts have a 1200 lb. maximum capacity, and are available in two models with either hand winch or electric winch functionality.

These stair climbing forklifts come with a wide range of available accessories. The Auto Rewind Strap acts as a safety belt to secure loads. The Big Wheel Attachment is ideal for hauling loads across rough terrain. The 24" x 28" removable, steel Lift Plate Attachment can be placed over the forks to create a platform. Then, the Lift Hitch can be used to mount your stair climbing forklift on the back of a vehicle (standard receiver).

Stair Climbing Forklift – Hand Winch	\$3,695.25 100010
Stair Climbing Forklift – Electric Winch	\$4,240.86 100020

Accessories Available! Call for Details!

#### **SCAFFOLDING**

Quick-Set Scaffolding adjusts to any roof pitch up to 12/12, and has a 750 lb. load rating. Its padded roof hooks and brushes protect the roof while providing a safe place to work. It can be used for masonry work, cleaning chimneys, video inspections and more. The scaffolding plank and rails are not included. When replacing Broom Heads, order four.

Quick-Set Scaffold	\$993.30 760605
Safety Rails For Quick-Set Scaffold	\$201.62 760606









# **DRILL BITS, DRIVERS & SCREWS**



Change between 1/4" and 5/16" hex head sizes seamlessly with Malco's unique, dual-sided magnetic hex driver. This patented, reversible hex socket fits over a 1/4" magnet-tipped, ball locking hex shaft which can be quickly reversed to change sizes. For cleaning, just wipe away metal shavings with a glove or towel.

**C-RHEX Dual-Sided Magnetic** \$7.62 Hex Driver - 2" 600205

These ½" long No. 8 Stainless Steel Screws will tap their own hole in just seconds and are sold in a pack of 500. The 1  $\frac{1}{4}$ " long No. 10 Stainless Steel Screws are available in a pack of 100.



No. 8 Stainless Steel Screws (Pack of 500)	\$53.40 600100
No. 10 Stainless Steel Screws	\$24.48
(Pack of 100)	600102

These 1/8" Double-Ended Drill Bits are perfect for drilling holes for pop rivets when installing liner or liner components.

Double-Ended Drill Bit - 1/8"

\$3.21 601005

These Black Stovepipe Screws have self-drilling ends making stovepipe connections easy. They are made of anodized steel, have a No. 8 hex head, measure 1/2" long, and are sold in a tub of 500. We also stock ½" long, Galvanized Tek Screws for galvanized connector pipe, available in packs of 100.



No. 8 Black Oxide Screws (Pack of 500)	\$14.46 600101
1/2" Galvanized Screws	\$3.50
(Pack of 100)	600105



\$17.67 **Margin Trowel** 603008

This 7 1/4" Bucket Trowel is sized to scoop mortar from a bucket and is useful when applying refractory cements, etc.

\$38.88 **Bucket Trowel** 603022










## **CUTTING TOOLS**



Use this fiber mesh, .4" x 1/2" Cut-Off Wheel for stainless steel liners, galvanized connector pipe, steel inserts and more. Fits a 4 ½" angle grinder.

\$3.79 **Cut Off Wheel** 603700



These all purpose Reciprocating Saw Blades (6" & 12", 5 Pack) are made from high quality steel for clean cuts and longer life. They are designed to cut through a variety of materials including wood and metal.

	6"	12"
Reciprocating Saw Blade	\$21.76	\$48.13
(Pack of 5)	601003	601004

### **CUTTING TOOLS & HAND TOOLS**



The Malco straight Bull Snips have an 18 gauge capacity for stainless steel, and jaws that are hot-drop forged from high carbon alloy steel and fully heat treated for strength.

\$45.49 **Bull Snips** 600500



The Malco 12" Tin Snips are used for cutting sheet metal, stainless steel and galvanized pipe. The longer handle gives maximum cutting ability with less work.

\$50.55 Tin Snips 601400



Malco Left Offset Shears are useful for cutting sheet metal, stovepipe or liner up to 24 gauge. The offset design guides the cut metal away from the hands.

\$45.05 **Left Offset Shears** 601000



Malco Right Offset Shears are useful for cutting sheet metal, stovepipe or liner up to 24 gauge. The offset design guides the cut metal away from the hands.

\$51.99 **Right Offset Shears** 601100







#### TURBOCRIMPER® IMPACT TOOL

The TurboCrimper IMPACT Crimping Tool is designed for sheet metal crimping using a min. 12 volt DC cordless or max. 7 amp AC corded impact driver with quick release, 1/4" hex chuck. Users can easily and immediately begin crimping multiple sizes, types, and thicknesses of round metal pipe! Call today for instructional videos and additional details!



### TurboCrimper® IMPACT Crimping Tool

\$173.19 600905

#### **INSTALLATION TOOLS**

The Malco Hand Seamer comes in handy for field fabrications. Use it any time you need to bend a flat piece of sheet metal or hold a small piece of metal in order to trim an edge.

\$75.83 **Hand Seamer** 600800 These top quality fivebladed Malco Pipe Crimpers are constructed for heavyduty usage. Crimps stainless steel, galvanized steel and stovepipe.

\$50.43 **Crimpers** 600900

### **TAPE**



Don't forget to order some Aluminum Foil Tape! It's used to hold the seams and ends of the insulation. and is great for securing an insulation blanket around a liner.

However, never rely solely on the tape - always use the Stainless Steel Mesh Clamps as well. Tape comes in a roll, 3" x 150' roll.

\$22.00 **Aluminum Tape** 391200



This Duct Tape comes in 2" x 180' rolls of black or silver, is reasonably priced, and sticks well to most surfaces.

		2" x 180'
Duct Tape	Black	\$23.85 601603
	Silver	\$23.85 601604









#### TIPS & TRICKS OF THE TRADE: TILE BREAKING





Our professional chimney sweeps are tile breaking in the field every day, and know the best practices when it comes to this kind of dangerous work. Here are a few tips from our professionals when it comes to tile breaking:

- Always check your equipment. Make sure that your drill is properly operating, and that your bits, rods, etc. are in proper working condition.
- Always ensure proper dust control is in place **before tile breaking.** Our technicians make sure to use plenty of drop cloths, board up the fireplace opening, and seal with high-grade duct tape. A high-powered vacuum, and hose are then inserted into the fireplace opening and sealed again with tape to further assist in the capture of dust, and debris.



PRO TIP: After setting up your dust control, test it out - break a few tiles, and make sure nothing gets past your dust control measures!

Be aware of your surroundings, and construction of the chimney. Be aware that additional flues, such as those for appliances, can run up the same chimney stack. Before you begin tile breaking, make sure that you eliminate the chance to break through a flue wall and into another.



PRO TIP: Take note of the size of the smoke chamber, and the firebox before tile breaking! Sometimes tile can build up where the throat damper previously existed, or the firebox can

fill up too rapidly and break through your dust control measures.

- If your tile breaking tool gets stuck, don't force it! Don't attempt to forcibly remove your tile breaking tool if it gets stuck - this can result in damage to your equipment or the customers house.
- Don't push your drill too hard! Slow and steady, one tile at a time - make sure to be deliberate in your work to avoid accidents and damage to your equipment or your customers house. Also, use a drill that has a handle to ensure the user has more control of their tile breaker.
- If masonry work has been performed recently, give it some time to set. A good rule of thumb is to give any masonry work 1-2 days to completely set/cure before tile breaking begins.







#### **TILE BREAKERS**



Originally designed and built by a local sweep, these tile breaker tools remove rectangle or square flue tiles faster, and easier than any other on the market today! These tools attach to either the ProKleen, ButtonLok, or TLC rod system, and do not work on round flue tiles.

Tile Breaker - ProKleen	\$92.16 NCTILEBREAKER
Tile Breaker - ButtonLok	\$92.16 NCTILEBREAKERBL
Tile Breaker - TLC	\$98.96 NCTILEBREAKERTL

## **BUTTONLOK TILE BREAKERS**

Use with the ButtonLok Steel Rods and a heavy-duty, ½" drill with clutch. The Small Tile Breaker works on 8" x 8" or 7" x 11" tiles. The Large Tile Breaker works on tiles 12" x 12" and larger. The Double Tile Breaker works on 8" x 12" and 11" x 11" tiles.

Small Tile Breaker - 4" x 4" ButtonLok	\$41.96 563405
Large Tile Breaker - 4" x 6" ButtonLok	\$44.28 563406
<b>Double Tile Breaker - 4" x 4"</b> ButtonLok	\$55.83 563407



#### TILE EXTRACTORS

These PterodacTILE™ Tile Extractors are indispensable tile removing tools that are a must-have for any professional chimney technician! They are designed to remove tile with minimal mortar slush, or to remove large pieces of tiles, blockage, etc. Using their ButtonLok connections, the extremely tough jaw material rips out tiles with ease! The Large Tile Extractor can lift up to 500 pounds, and features an adjustable jaw that can open from  $\frac{1}{4}$ " up to 4" wide. The cast-aluminum design of the Tile Extractor Mini is perfect for more precise control to grab objects up to 4" thick.

Tile Extractor - Mini ButtonLok	\$565.15 563498
Tile Extractor 2.0 - Large ButtonLok & ButtonLok II	\$732.92 563499

Ask us about the new and improved Tile Extractor 2.0! Designed for the ButtonLok II Rods!











#### **TLC TILE BREAKERS**



These TLC Tile Breakers easily connect to TLC rods or adapters. Only steel cleaning rods, like the TLC ProKleen Rods, should be used. Use the Small Tile Breaker for 8" x 8" or 7" x 7" flues. For 12" x 12" and larger tiles, use the Large Tile Breaker. The Double Tile Breaker is for 11" x 11" or 8" x 12" flues.

Small Tile Breaker - 4" x 4"	\$38.99 504501
Large Tile Breaker with TLC - 4" $x$ 6" $^{\text{TLC}}$	\$40.13 504502
<b>Double Tile Breaker with TLC - 4" x 4"</b> TLC	\$56.20 504500

#### PROKLEEN TILE BREAKERS




These ProKleen Tile Breakers connect to ProKleen rods and adapters. The Small Tile Breaker breaks out tiles from 8" x 8" up to 7" x 11". The Large Tile Breaker breaks out tiles from 12" x 12" and larger flues. The Double Tile Breaker spins around to break out flue tiles from 8" x 12" up to 11" x 11".

Small Tile Breaker - 4" x 4" ProKleen	\$44.04 507501
Large Tile Breaker - 4" x 6" ProKleen	\$46.46 507502
Double Tile Breaker - 4" x 4" ProKleen	\$70.14 507500







# **MASONRY SUPPLIES & REPAIR**

171-184

# FEATURED: CROWN SAFE™

**CROWN SAFE** is a high-performing, brushable, elastic sealant with rubber-like flexibility designed to stop water intrusion into masonry chimney crowns, roofs, and various other building surfaces. Crown Safe's fibered formula produces a clear, see-through finish which is extremely flexible and highly resistant to tears, shears, stress, and weathering. The unique properties of this product allow successful application in extreme weather, such as freezing and wet conditions. Preferred by chimney and roofing professionals for its versatility, Crown Safe is the ultimate water intrusion prevention product!

172

177

CHAMBER SAFE



180

WATER REPELLENTS



183

SILICONE SEALANTS



A high performance, refractory parging material designed to strengthen, streamline, and restore the critical smoke chamber area in masonry chimneys.

Specifically designed for chimneys, ChimneySaver has been used by professionals for nearly 20 years to reduce water penetration into masonry by 99.9%!

Make sure to always have these silicone sealants on hand! They offer excellent adhesion to most plastics, metals, and glass.





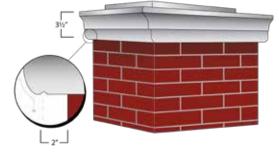
## AHRENS CROWN REPAIR


The Ahrens Styro-Forms are a lightweight alternative to using steel crown forms. They are easy to cut, lightweight, handy to have on hand, and cost effective. They are designed to: withstand the elements, force water drips away from the chimney, and reduce the chances of freeze/thaw damage. These crown forms usually last for two pours.

Both the Top Rib and the Victorian Style of Styro-Form Crown Forms provide enough materials for a 3 1/2" crown, a 2" overhang, and a builtin drip edge. This product includes

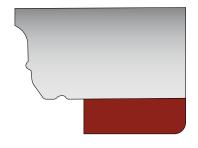
(6) 5' 4" long forms, a miter box, support wires, and instructions. Use the 12" Styro-Form Support Triangles for every installation where they will fit. If the 12" Support Triangles are too large, then use the 8" Support Triangles - both sold in a box of four. Be sure to order the appropriate Support Triangles and 15' Ratchet Strap as well as the Concrete Release Agent.

Concrete Release Agent keeps concrete and mortar from adhering to forms, providing a quick, easy release and cleaning sold in 1 qt. or 1 gal. containers.





Top Rib



**Victorian Styles** 

## Please note: Crown Forms ship in two (2) separate boxes.

Top Rib Styro-Form Crown Forms	\$110.22 760609
Victorian Styro-Form Crown Forms	\$110.22 760610
Styro-Form Support Triangles - 8" (Box of 4)	\$26.86 760611
Styro-Form Support Triangles - 12" (Box of 4)	\$35.37 760612
Support Wire for Styro-Forms (Bag of 6)	\$14.82 760613
Ratchet Strap for Styro-Forms - 15'	\$23.05 760614
Concrete Release Agent - 1 qt. Container	\$30.50 760615
Concrete Release Agent - 1 gal. Container	\$45.92 760616

## **GELCO CROWN FORMS**

These reusable Gelco Crown Forms are made with durable steel, and designed to work on all masonry chimneys. The slanted crown form (pictured left) is angled at 8° with a 5 ½" depth - creating crowns from 10" x 10" up to 56" x 56". The straightsided Gelco Crown Forms are also 5 1/2" deep, and are able to create crowns from 10" x 10" up to 92" x 92".

Please note: each pair contains two form sides. Therefore, two pairs must be ordered to make a complete Crown Form set! These crown forms allow for a minimum 1½" overhang, or drip edge.

		10 - 20	20 - 30	40 - 72
Additional shipping	Straight-Sided Crown Forms - 1 pair	\$97.85	\$185.41	\$277.69
charges may apply.	siraigni-sidea Crown Forms - 1 pair	349910	349920	349940
	Slantad Crayen Farms 1 nair	\$99.04	\$176.51	-
	Slanted Crown Forms - 1 pair	349911	349921	_











#### **PRODUCT ADVANTAGES:**

- One Step Process! No Primers or Pre-Coats Required
- Fibered for Strength to Stop Water Intrusion
- Applies in Any Weather Condition & **Temperature**
- Finishes Clear
- Superior Adhesion
- Performs in Severe Conditions, Including: High UV Levels, Extreme Heat, Acid Rain & Foot Traffic
- Cured Sealant is Mildew Resistant
- Repairs Small Cracks



## THE BEST CROWN PROTECTION AVAILABLE

**DESCRIPTION**: Crown Safe is a highperforming, brushable, elastic sealant, with rubber-like flexibility designed to stop water intrusion into masonry chimney crowns, roofs, and various other building surfaces. Crown Safe's fibered formula produces a clear, see-through finish which is extremely flexible and highly resistant to tears, shears, stress, and weathering. The unique properties of this product allow successful application in extreme weather, such as freezing and wet conditions. Crown Safe is a registered trademark with U.S. Fireplace Products, Inc.

**APPLICATIONS**: When properly applied, Crown Safe is designed to stop water intrusion by adhering to asphalt shingles, coated steel, concrete, steel, vinyl, and other common building substrates. The unique Crown Safe formula produces a clear finish with exceptional adhesion, flexibility and resistance to tear, shear, stress, and weathering. Crown Safe is fibered for strength and designed to protect against extreme weather, such as wet and icy conditions. The semi-selfleveling, brushable grade consistency of Crown Safe allows the user to easily, and quickly apply this product. There is no primer required on most surfaces. If primer-less adhesion to a substrate is in question, a test application is recommended.

PRODUCT COVERAGE: One gallon (1 GAL) of Crown Safe brushable sealant will cover up to eighty (80) square feet at thickness of 1/16" to 1/8". Results may vary based on building substrate in which Crown Safe is applied.

AREA PREPARATION: For best results, areas to be sealed should be cleaned of loose debris, and standing water.

**INSTALLATION**: Please read the complete Installation Instructions for Crown Safe which are included on each container's label. Contact local building or fire officials about restrictions and application inspection in your area prior to application. Use of these materials other than as specified in this manufacturer's Product Data & Installation Instructions is prohibited. Application of Crown Safe brushable sealant should be performed by a qualified contracting professional. For additional questions please contact U.S. Fireplace Products, Inc. or your distributor.

Moderate amounts of dampness will not interfere with adhesion. For maximum adhesion to dirty, or heavily oiled surfaces, areas to be sealed should be wiped with a solvent based cleaner and allowed to dry. It is recommended to "tape off" application areas to prevent product "spillage", but not required.

#### **DIRECTIONS**

Apply Crown Safe coating with brush, trowel, or putty knife, applying slowly into seams and cracks using crisscross, "paint-like" strokes. Apply at rate of 1/16" to 1/8" per coat. Do not thin coat. Allow twenty-four (24) hours to cure. Inspect and recoat, if necessary. Paint after five (5) days, if desired.

**CLEANING:** Thoroughly clean tools or brushes with solvent based cleaners immediately, and before curing occurs. Cured material may be removed from tools by cutting or scraping. Observe precautions when using toxic or flammable solvent cleaners.

**CURING:** Crown Safe is tack free within four (4) hours of application. Finished Crown Safe applications should be allowed to cure for twenty-four (24) hours. After the initial twenty-four (24) hour curing, inspect and recoat area if necessary. If painting is required, allow Crown Safe to cures for five (5) days.

#### **Purchase Quantity**

1 - 3

4+

Crown Safe - 1 gal. Bucket

\$150.08 720707

\$104.95 720707

**PROTECT YOUR CHIMNEY & MORE!** 











### CROWNSEAL FLEXIBLE WATERPROOF COATING

CrownSeal can be used as a bonding mortar to replace badly spalled brick units or for parging over brick faces that may have spalled, if remaining brick is solid.

CrownSeal can be easily colored using standard mortar dye, and covers approximately 36 square feet (2 gal.) or 90 square feet (5 gal.) at 1/8" thickness.

CrownSeal - 2 gal. Pail	\$130.90 750402
CrownSeal - 5 gal. Pail	\$299.27 750405

In seasons where temperatures may fall to 45° and below after application. dry times of CrownSeal can be significantly increased.

### CROWNCOAT BRUSHABLE SEALANT

CrownCoat has a unique, quick drying, water based technology making it easy to brush on during application, and has become a favorite among chimney professionals! When applying this product, fill larger cracks and voids with patching cement or high quality caulk, then apply two coats of CrownCoat: a thin first coat, followed by a heavier top coat once the first coat has formed a tacky film (approximately 15 minutes) using 3" or 4" paint brushes (not included). CrownCoat cures completely in 2 - 4 hours, and covers approximately 40 square feet per gallon.

CrownCoat - Standard, 2 gal. Container	\$149.91 750408
CrownCoat - Buff Gray, 2 gal. Container	\$149.91 750408BG
CrownCoat - Standard, 5 gal. Container	\$300.74 750409
CrownCoat - Buff Gray, 5 gal. Container	\$300.74 750409BG

Cold Weather CrownCoat cures naturally in above freezing temperatures or accelerated "freeze-curing" in below freezing temperatures, down to -40° F. Cold Weather CrownCoat is ready to use, Apply with a 3" or 4" brush (not included), no mixing or special bonding agents required. The compounds in Cold Weather CrownCoat are solvent free, and will not harm the environment.

All Weather CrownCoat - 1 gal. Container	\$90.28
Previously Cold Weather CrownCoat	750406

**CROWNPREP** is a proprietary water-based acrylic conditioner. CrownPrep conditions and consolidates nearly all porous cement/mortar crown washes prior to application of products such as CrownCoat and CrownSeal, and improves the durability and adhesion of these repair coating products.

Surface and air temperatures should be a minimum of 45°F but not greater than 95°F. Do not apply if temperature expected to exceed these limitations within four hour period. Do not apply to wet, frozen or frost covered surfaces.

\$41.22 CrownPrep - 1/2 gal. Container 750455







**PRO TIP: This product** is only available in white, use dyes for custom color.














## **CROWNSAVER CROWN REPAIR**

CrownSaver is a strong, cement based, long term crown repair product made with a blend of polymer modified hydraulic cements and powdered water repellent. For best results, cover the crown with FormFoil - a sticky, adhesivebacked, aluminum foil flashing (sold separately). Then, simply mix one scoop CrownSaver (measuring scoop included) with three scoops fine mason's sand and water. Next, trowel over the crown at about 1/2" thickness  $(\frac{1}{4}'' \text{ min.} - 2'' \text{ max}).$ 

Because CrownSaver is a cementbased coating, a ½" bead of caulk should be applied to the base of each flue tile to allow for expansion. This product comes with a ten-year warrantv.

CrownSaver - 5 gal. pail	\$101.95 750439
Form Foil - 9" x 50' roll	\$140.90 751006





## **CEMENT & MORTAR**

Domestic Fireplace Mortar is a beige, ready to use, regular mortar. It was developed for installation of firebrick in masonry fireplace installations as well as various uses in chimneys, boilers, incinerators, furnaces, kilns, etc. Domestic Fireplace Mortar is an air setting product that may be water soluble in service. When used, 50 lbs.

will lay approximately 100 firebrick (2 ½ inch thick) if joint thickness is 1/16" - 1/8" as recommended. Do not use on exterior applications or where moisture may be present. This product meets all local and national building codes, and is good for applications well over 2000° F.

Domestic Fireplace Mortar - 15 lb. tub	\$46.99 720611
Domestic Fireplace Mortar - 50 lb. bucket	\$102.99 720612



CleanBurn™ Castable Refractory Cement is a dry-mix cement that sets and dries as hard as fire brick. This Castable Refractory Cement comes in a handy 25lb tub and is well up to the task of sealing your masonry to masonry joints. Effectively replace mortar and use it for tuck-pointing. This Castable Refractory Cement

must be heat cured, after which it can withstand 2700° F temperatures, and cures to a buff color. Firebrick cement is created to be used with masonry joints under 1/4" thick and is a ready mixed mortar that can be used for setting, coating, or resurfacing. May require layering for thicker applications.

CleanBurn™ Castable Refractory Cement - 25 lb. pail

\$49.56 720625















Heat Stop (premixed) and Heat Stop II (dry mix) are refractory mortars developed for installation of firebrick in masonry fireplace installations. These also have many other uses such as in chimneys, boilers, furnaces, kilns, etc. Heat Stop (premixed) refractory mortar is gray in color and sold in 15 lb. or 50 lb. plastic pails. Heat Stop II (dry mix) refractory mortar is also available in a 10 lb. pail or 50 lb. bag. For estimating purposes, 50 lbs. will lay up approximately 100 firebricks (2 1/2" thick) if joint thickness is 1/16" - 1/8" as recommended. For Heat Stop II (dry mix), joint thickness up to ½" is acceptable.

Be sure to mix both mortars with water as directed. If Heat Stop (premixed) becomes frozen, unfreeze and mix thoroughly. Heat Stop (premixed) is an air setting product, however may be water soluble in service. Do not use on exterior applications or where excessive moisture may be present. Use Heat Stop II (dry mix) where moisture is present as this product is non-water soluble. These mortars meet and exceed all local and national building codes and are good for applications well over 2000° F.

Heat Stop (premixed) - 15 lb. pail	\$49.99 720515
Heat Stop (premixed) - 50 lb. pail	\$102.99 720650
Heat Stop II (dry mix) - 10 lb. pail	\$49.99 720610
Heat Stop II (dry mix) - 50 lb. bag	\$100.00 720550

This Air-Set Refractory Fireplace Mortar is a ready-mixed, air-setting, medium duty refractory mortar formulated to be used with medium duty firebrick, and rated to 2700°F. Approximately 35 - 40 lbs. of mortar will lay up one hundred bricks (straights: 9" x 4 ½" x 2 ½"). When laying up brick, we recommend using 1/16" to 1/8" joints. Typical set time is between 48-72 hours and can vary based on temperature. This mortar is not for use in outside installations and is water soluble.

Air-Set Refractory Fireplace Mortar - 50 lb. bucket

\$110.51 720450

















## **CEMENT & MORTAR**

This Fireplace Mortar (10.3 oz. cartridge) is formulated especially to patch fireplace fireboxes and to bond firebrick together. Fireplace mortar is a silicate product that, when fire cured, sets rock hard, and withstands 2000° F.

	Purchase Quantity		
	1 - 11	12+	
Fireplace Mortar - Black, 10.3 oz.	\$6.39 742601	\$4.89 742601	
Fireplace Mortar - Buff, 10.3 oz.	\$6.39 742501	\$4.89 742501	
Fireplace Mortar - Gray, 10.3 oz.	\$6.39 742701	\$4.89 742701	



This Black Furnace Cement is the perfect product to use on stoves, grills, furnaces, ovens, or any other high-temperature appliance or surface. It bonds metal to metal, and creates smoke-tight joints in any of the aforementioned appliances. This product withstands 2000° F operating temperatures.

	Purchase Quantity		
	1 - 11	12+	
Furnace Cement - Black, Cartridge	\$5.89 742003	\$4.21 742003	
Furnace Cement - Black, 1 pt.	\$6.59 742005	\$4.89 742005	
Furnace Cement - Black, 1 qt.	\$12.79 742004	\$8.49 742004	

Do-All+ Refractory Cement is a non-freezing, high temperature, non-asbestos, airdrying cement for setting and cementing furnaces, stoves, boilers, and chimney collars. It can be used for bedding and cementing firebrick and specially shaped combustion chambers or for topping the backfill of oil burner chambers. This product meets the NFPA 211 standard, and withstands temperatures up to 3000° F. It won't shrink, pull away, crack, sag or lose its sealing properties.

Do-All+ Refractory Cement - 1 gal.	\$39.03 301041
Do-All+ Refractory Cement - 2 gal.	\$69.85 301051





















- Greatly improves draft
- Better workability
- Resists temperatures up to 2650° F
- Adds structural strength, and reinforces masonry walls
- Superior adhesion, sticks to any masonry
- Use to repair brick, block, stone, clay flues, and other clay products
- Designed for parge or cast applications



## THE INDUSTRY LEADER

Chamber Safe is a high performance, refractory paraina material designed to strengthen, streamline, and restore the critical smoke chamber area in masonry chimneys. The preferred choice of chimney professionals, Chamber Safe smooths jagged, corbelled walls typically found in the smoke chamber, and creates a smooth transition between the smoke chamber, and flue liner. Chamber Safe is the ideal choice for improving the flow or draft of the fireplace! The unique insulating properties of our Chamber Safe product improves the safety of the chimney by reducing radiant heat transfer through the smoke chamber.

Available in a 5 gal. container (net weight 30 lbs.), Chamber Safe can be installed by cast, parge, trowel, hand pack or grout bag method. Chamber Safe may be used for repairs to firebrick and masonry in smoke chambers, ash pits, clay flues, fireboxes, kilns, masonry heaters, masonry ovens, masonry walls, vent connections, wood stoves and more! This product meets ASTM standards (E-196, C199 & C401), is non-water soluble, and is UL listed to UL 1777.

A %" Mixing Blade is a time-saving device, and can be used with Chamber Safe. TherMix Insulation, or other similar products. It is easy to use when mixing, and can be paired with

a heavy-duty drill with clutch. The Chamber Safe Paraina Tool comes with a female ButtonLok end making it a great addition to any professional technicians arsenal, and the perfect solution for parging those tall, difficult smoke chambers.

#### **Directions:**

- Remove loose masonry and brush intended application surface clean
- For parge applications: add 3 4 cups of clean water to every 5 lbs. of Chamber Safe
- For casting or mortar: add 4 5 cups of clean water to every 5 lbs. of Chamber Safe
- Cold water offers maximum open time, warm water quickens set times
- Apply layers at a minimum of 1/4", to several inches thick
- Chamber Safe may be applied in more than one layer - allow 24 hours to dry before firing
- One 5 gal. (30 lb.) container of Chamber Safe can cover approximately 4 square feet at 1 ½" thickness

After cleaning out loose masonry, lightly pre-spray the smoke chamber with water using a spray bottle or similar device to further increase Chamber Safe's workability, and use cold water for best results!

### **Purchase Quantity**

	1 - 23	24 - 47	48+
Chamber Safe - 5 gal. Bucket (30 lbs.)	\$65.00	\$57.00	\$52.95
	720607	720607	720607

**Chamber Safe Parging Tool** 

\$75.00 720605

**Product Brochures Available** 









## **HEATSHIELD CERFRACTORY PRODUCTS**

Chamber Coat is a smoke chamber repair product designed to smooth out corbels and fill gaps in smoke chamber walls. It insulates, strengthens, and improves efficiency of fireplace smoke chambers. It can be parged, troweled or hand packed over any brick, block, or stone surface exposed to high temperatures.

\$76.00 750410



HeatShield Cerfractory Foam smoke chamber sealant helps to ensure the safe and efficient operation of your fireplace. It is a high-temperature, expandable foam specially designed for sprayer applications to coat the walls of your smoke chamber, restoring the integrity of your fireplace. It seals gaps and cracks, and smooths any jagged and corbelled brick edges.

HeatShield Cerfractory Foam - 25 lb. pail	\$153.35 750411
Smoke Chamber Sprayer	\$1336.09 750000



## **VENTUBES**

VenTubes are hollow cylinders constructed of 100% 304 stainless steel. Each tube measures ½" dia. x 4 ½" L, with a wire screen welded in the front of each tube preventing insect intrusion. VenTubes provide cross ventilation in chimneys with large cavity areas surrounding the flue liner, and prevent water damage caused by condensation.

VenTubes	\$119.45
(Pack of 12)	750719



## TECHNICAL SUPPORT HOTLINE

Not sure what needs to happen next on the job? Contact our Technical Support Hotline for job tips and product suggestions.

Call: 800.722.7230 LIVE CHAT: WWW.LINDEMANNSUPPLY.COM















Brick & Mortar Cleaner is a powerful cleaner that won't produce toxic fumes or cause burns. It safely removes most stains from masonry including rust, efflorescence, and mortar splatter. It won't blacken, streak or damage metals, such as aluminum used in chimney flashings, and can be used at full strength for tough jobs or diluted for lighter cleaning. This product covers about 50-150 sq. ft. per gal. and is sold in 2.5 gal. containers.

Brick & Mortar Cleaner - 2.5 gal.

\$41.15 755025





## **SORBENT PADS**

We recommend these Sorbent Pads to protect adjacent roofing surfaces when applying cleaning materials such as ChimneySaver Water Repellents.

**Sorbent Pads - 18" x 36"** (6 Pads)

\$87.99 751300





Pro Tip: The advantage of PWR is that you can waterproof with ChimneySaver immediately following tuckpointing repairs instead of waiting 3 - 5 days for the mortar to cure!

## **PWR - POWDERED WATER REPELLENT**

PWR (Powdered Water Repellent) is a powdered additive that is dry mixed with mortar or concrete to provide superior, and immediate water repellent properties after curing, without altering the surface color or appearance. This product can be added to mortar or concrete, forming permanent protection from water penetration, while allowing water vapor to escape. PWR can also be used while tuckpointing, or during the construction of brick walls and chimneys, as well as repairs to chimney crowns, parapet wall caps, and a variety of other projects.

Purch	nase (	Quan <sup>.</sup>	tity
-------	--------	-------------------	------

6+

1 - 5

\$40.55 \$38.52 PWR, Powdered Water Repellent - 1 lb. 759001 759001









## CHIMNEYSAVER WATER REPELLENT





ChimneySaver - Water Based is the most popular and effective formula amongst our available ChimneySaver products, and excels as a water repellent providing long-term moisture protection.

ChimneySaver - Water Based, Stainblocker forms an invisible barrier that blocks the return of stains, yet doesn't change the appearance of the surface.



ChimneySaver - Water Based, Block Chimneys is a high performance, penetrating blend of silane/siloxane, and acrylic elastomers which bond with the minerals in block chimneys and CMUs (concrete masonry units) to provide long-lasting water repellency.

ChimneySaver - Water Based, Multi-Purpose is an architectural grade product that meets all industry guidelines for selection of commercial water repellents for masonry, bonding with the minerals in concrete and masonry to provide long-lasting water repellency.



ChimneySaver - Solvent Based (V.O.C. Compliant) is a penetrating water repellent that contains a proprietary modified siloxane in a V.O.C. compliant solvent carrier. This formula penetrates masonry up to 1/4" or more, forming depending on surface porosity, and moisture content at the time of application.

ChimneySaver - Advanced Water **Repellent** showcases exceptional performance, rivalling that of a solventbased product.The polysiloxane formula enables the water repellent to penetrate through existing penetrating water repellents (water or solventbased),



setting it apart from the standard Chimneysaver Water-Base. As a result, Chimneysaver Advanced offers reliable and longlasting protection for masonry chimneys, making it an excellent choice for both initial applications and retreatments.

### See website for additional product information

**Demonstrating ChimneySaver** products? Bubbler Display, and (5) Mini-Bricks available as sales aids! Call for ordering options!



ChimneySaver - Water Based (6 gal., while supplies last)	\$199.92 750205A
ChimneySaver - Water Based (5 gal.)	\$204.16 750205
ChimneySaver - Water Based (30 gal. drum - no siphon pump)	\$1103.12 750230
ChimneySaver - Water Based, Stainblocker (1 gal.)	\$73.90 750118
ChimneySaver - Water Based, Multi-Purpose (5 gal.)	\$252.90 750305
ChimneySaver - Solvent Based (1 gal V.O.C. Compliant)	\$106.35 750105A
ChimneySaver - Solvent Based (5 gal not V.O.C. Compliant)	\$408.45 750105










## CHIMNEY REPAIR



Crack & Joint Sealant is a unique, breathable, silicone elastomeric sealant for mortar joints used to repair exterior cracks and prevent leaks in mortar on chimneys, brick walls, and between concrete or stone masonry units. This brushable sealant can easily seal cracks up to 1/8" wide on mortar, and brick joints to provide waterproof protection. Crack & Joint Sealant can be combined with water based ChimneySaver products immediately after application, or solvent based ChimneySaver products after the application has completely dried. This product is available in  $\frac{1}{2}$ gallon containers, comes with a ten-year warranty, and includes two application brushes: 1" brush for vertical joints, and 4" brush for horizontal joints.

Crack & Joint Sealant -1/2 gal. Container

\$139.88 759002



Chimney Masonry Patch is easily applied to broken or missing mortar joints in chimneys or cracks in steps, sills, sidewalks or foundations. It dries to a hard, tough, weather-resistant finish in a natural concrete color. In a few minutes, it skins over and cures in a day or more, depending on thickness of the patch.

Chimney Masonry Patch -10.3 oz. Cartridge

\$10.58 742903











## FLASHSEAL FLASHING & ROOF REPAIR



FlashSeal is a flexible, elastomeric sealant specially formulated for adhesion to asphalt shingles, aluminum flashing, brick, and other chimney and roofing materials. This product is a quick, and effective flashing repair system that stops leaks from faulty or deteriorated flashing around chimneys, stacks, skylights, and vents. For those faulty flashings that have been tarred, retarred, or

cracked - easily brush-on 1/8" of FlashSeal, place the reinforcement fabric over the base coat, then follow with an additional 1/8" top coat. FlashSeal is available in one gallon containers with choice of either black, brown, or white. One gallon of FlashSeal covers 28 linear feet, and includes a seven-year warranty when used as directed.









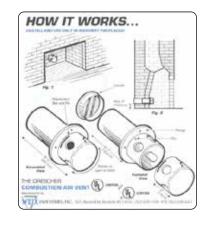
FlashSeal - Black, 1 gal.	\$80.03 750103
FlashSeal - Brown, 1 gal.	\$77.57 750107
FlashSeal - White, 1 gal.	\$77.57 750106
Reinforcement Fabric - 6" x 150'	\$29.58 750104



#### COMBUSTION AIR VENTS

This Drescher Combustion Air Vent economically improves efficiency of your conventional fireplace by taking in cold air from outside your home, and creating the ultimate environment for combustion - just like a fireplace damper! In accordance with NFPA 211, the unique design allows this product to fit into your new or existing masonry fireplaces. When installing, access to the outside air is essential, and large fireplaces may require two vents. The Drescher Combustion Air Vent Louver (sold separately) measures 4", and is required to complete installation. For best results, please follow included instructions.

Drescher Combustion Air Vent	\$135.29 850901
Drescher Combustion Air Vent Louver - 4"	\$13.10 850902













## **GASKET CEMENT**

Gasket Cement (2.7 oz.) withstands temperatures up to 2000° F. Use for metal to metal, or masonry to metal repairs.

	Purchase Quantity	
	1 - 11	12+
Gasket Cement - 2.7 oz.	\$7.12 743001	\$5.99 743001

## SILICONE SEALANT

These sealants are high-performing, neutral cure silicones, offering excellent adhesion to most plastics, metals, and glass including top plates, storm collars, and more. It's fast curing, contains no solvents, and is non-corrosive. It does not shrink or harden.

	Purchase Quantity	
	1 - 11	12+
500° Black Silicone Sealant - 10.3 oz. cartridge	\$13.58 742001	\$7.89 742001
500° Clear Silicone Sealant - 10.3 oz. cartridge	\$13.58 742101	\$7.89 742101









600 Degree Hi-Heat Red Silicone Sealant forms a tough, rubbery seal and is rated for 600° F. This product has no harsh odor, making it the perfect choice for application in confined areas. This sealant is ideal for pellet vent, direct vent, gas and oil venting applications.

	Purchase Quantity	
	1 - 11	12+
600° Hi-Heat Red Silicone Sealant -	\$15.91	\$15.42
10.3 oz. cartridge	742907	742907

Use Seal It Right for direct vent appliances to create a gasket seal. It easily releases for cleaning and inspection, and withstands temperatures up to 800° F with no harsh odors.

	roichase Qualiniy	
	1 - 11	12+
Seal It Right Sealant -	\$18.24	\$16.24
Black Latex, 10.3 oz. cartridge	742910	742910







## **ACCESS & CLEANOUT DOORS**

Lyemance Cast Aluminum Cleanout Doors are fully insulated and provide easy access to your masonry chimney for cleaning and inspections.



SIZE	ACCESS OPENING	MASONRY OPENING	OUTSIDE FRAME
8" x 8"	75/8" x 75/8"	81/8" x 81/8"	10½" x 10½"
8" x 12"	7%" x 12%"	71/8" x 123/8"	101/8" x 15 <sup>5/16</sup> "
12" x 12"	12" x 12"	123/8" x 123/8"	15 <sup>5/16</sup> " x 15 <sup>5/16</sup> "

	Purchase Quantity	
	1 - 4	5+
Lyemance Cleanout Door - 8" x 8"	\$88.76 121388	\$71.00 121388
Lyemance Cleanout Door - 8" x 12"	\$122.89 121382	\$110.60 121382
Lyemance Cleanout Door - 12" x 12"	\$127.87 121322	\$106.13 121322

The Handy Man Masonry Cleanout Door is designed to be mortared into the chimney, and provides excellent access for cleaning, and inspections. Opening the door is easy, just lift up and out!

SIZE	ACCESS OPENING	MASONRY OPENING	OUTSIDE FRAME
Small	5" x 7"	7½" x 10½"	7½" x 10½"











	Purchase Quantity		
	1 - 5	6 - 11	12+
Galvanized Steel Cleanout Door	\$25.15 850488	\$22.50 850488	\$20.00 850488

This cast iron Ash Dump Door is 4 1/2" x 9" and allows you to clean your fireplace and chimney flue with ease. These are an essential component for maintaining the health and function of your chimney.

	Purchase Quantity		
	1 - 5	6 - 11	12+
Ash Dump Door - Cast Iron, 4 ½" x 9"	\$23.89 850349	\$21.50 850349	\$19.00 850349









## **HEARTH & FIREPLACE**

186 - 213

## FEATURED: MF FIRE WOOD BURNING STOVES

The Nova Stove by MF Fire is the Market leader. Simple and easy to use. Nova is designed to take the guess work and tinkering out of wood burning. Perfect for both the causal wood burner and lifelong burner.

191

186



**SKAMOL PANELS** 

204



FIREPLACE SCREENS

210



**UNIVERSAL THERMOMETERS** 

These panels are easy to install requiring only simple wood working tools, Add a sophisticated look to any hearth or fireplace.

This quality, pre-packaged Replacement Mesh offers excellent spark protection, and elegance for any fireplace. The CleanBurn Universal Woodstove Thermometer can be used for inner and outer pipe readings, and is best used for stovepipes and stove tops!



## **SKAMOL PANELS**









Skamol Panels are an attractive, factory-built, panel replacement option, that are easy to work with and feature a three-dimensional appearance. Check out the fireplaces (above) in which Skamol Panels have been installed.

Although some stove manufacturers are starting to use Skamol Panels, don't replace the existing stove firebrick unless approved by the wood stove manufacturer. Skamol Panels are not to be used on the floor of wood burning fireplaces or under stoves. We recommend using Heat Stop refractory mortar (page 175) to build the floor of your firebox!

> **Volume Discounts Available** 35 panels | 70 panels (full pallet)

Skamol Panels are free from asbestos, and are tested twice; once at the manufacturing plant under strict regulations, and once before they are shipped overseas. Because of the unique location that the materials are mined from, you won't find any panels exactly like these. They are easy to cut and handle making for quick, clean installations.

Brick Pattern Dimensions - 7 1/2" x 2 1/2"

Herringbone Pattern Dimensions - 6" x 1 1/2"

Product shipped by freight line, fees may apply.

- Lightweight vermiculite
- Cut with standard woodworking tools
- Superior insulation capacity
- High mechanical strength
- Thermal shock resistance
- No ceramic fibers or dusting

Check out our Heat Stop refractory mortars on page 175 for options when building out the floor of your firebox!

1" x 24" x 39 5%" 1" x 39 1/4" x 49 5/8"

Brick		\$174.99 620102
Herringbone	\$69.99 620101	- -

Purchase	Quantity
25	40

	1 - 34	35-69	70+
Skamol Panel Brick 1" x 24" x 39 %"	\$98.00	\$88.20	\$83.30
	620100	620100	620100











## **SKAMOL PANELS**



## **Benefits of Skamol Panels**

- A multitude of design possibilities
- High temperature resistance
- Low heat accumulation in lining materials
- Good thermal shock resistance
- High mechanical strength
- Good insulation capacity providing better combustion and cleaner waste gas
- No ceramic fibers
- Non-dusting surfaces, non-irritant, odorless
- Using only ordinary wood working tools, Skamol Panels are very easy to fit & install

# Easy as 1-2-3!





Layout







Ready to Cut

# **Cut for Custom Look & Fit**





**Drilling** Sawing Routing & More!





## **Install in Fireplace**



See Installation Tips on Next Page

\*Please note: Skamol panels were not used for firebox floor during this installation\*

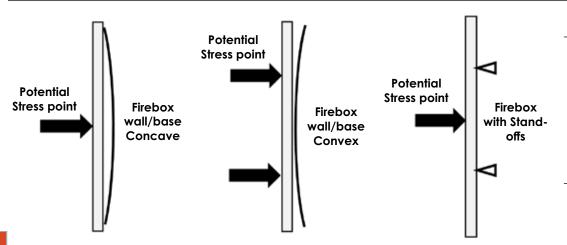






## **SKAMOL PANELS - INSTALLATION TIPS**

Before installing the refractory panels, inspect the firebox to ensure that all internal mounting surfaces are flat. Our panels cannot be installed when the mounting surfaces are concave, convex, or have any type of internal standoffs, causing future stress cracks.



Do not use screws or adhesive to fasten panels in place, use 'Z' clips, located at top of the panel.

Refractory panels must be allowed to expand and contract, due to their expansion.

See below.

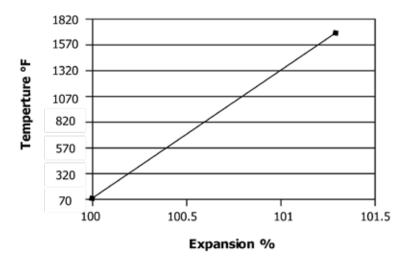
## A rule of thumb when installing Skamol panels: Inside Dimension x 0.985 = Panel Dimension

(Example: 30" ID =  $30 \times .985 = 29.55$ " panel size) By applying this simple rule, you will allow up to 1.5% expansion ensuring the allotment of movement as well as adding a safety factor!

#### **IMPORTANT NOTE:**

Panels will expand and contract as temperatures inside the fireplace increase or decrease, making it important to incorporate a necessary allotment when installing new panels. The installation must take place in a way that allows refractory panels to freely expand and contract! This diagram describes panel expansion from ambient temperature 70° F to combustion temperatures reaching 1600° F. At 1600° F panels will expand 1 - 1.2%.

#### Thermal expansion of panels













## **SKAMOTEC 225**





Skamol introduces an innovative, new method of building fireplace enclosures. SKAMOTEC 225, a non-combustible building board, simplifies the construction process by eliminating the need for steel or wood frame construction.

## Product shipped by freight line, does not qualify for free shipping.

### Discover the SKAMOTEC Advantage

- Fire protection: non-combustible UL Classified: ASTM E136E UL Listed: CAN/ULC-S114
- Excellent thermal protection R-value = 3.57 | K-value = .28
- Withstand temperatures up to 1832° F
- Extremely lightweight: 50% lighter than other non-combustible board
- Simplifies the construction process to one building material
- Save time & labor costs
- Quick & easy to install with common woodworking tools
- Ease of application in applying finishing materials
- Non-toxic & landfill friendly

#### **Board Size**

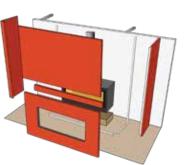
Thickness x Width x Length (Weight): 1.5" x 48" x 80.31" (46.29 lb.)

1.5" x 48" x 80.31"

**SKAMOTEC 225** 

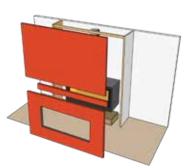
\$165.38 620103








**SKAMOTEC Front Face Box Wall Installation** 





All SKAMOTEC **Box Wall Installation** 











## REFRACTORY PANELS

Refractory Panels are manufactured using high quality concrete. These Refractory Panels serve two main purposes:

- Refractory Panels reflect heat from the fireplace, back into the room
- Refractory Panels keep heat from penetrating into the firebox and causing damage

Most factory-built fireplace manufacturers require the replacement of Refractory Panels when cracks are the thickness of a dime. Replacement panels are

also necessary when the surface of the Refractory Panel has abraded more than  $\frac{1}{4}$ ".

Always use the following safety materials when cutting Refractory Panels because refractory dust can cause eye and lung irritation: safety glasses, gloves, dust mask.

Tier pricing only available when purchasing in quantities of 15 (full pallet).

Product shipped by freight line, does not qualify for free shipping.



This product is accepted by the Chimney Safety Institute of America. For improved safety and home heating efficiency. CSIA recommends that all chimneys and verted appliances be inspected every year by a CSIA Certified Chimney Sweep\* or CSIA Certified Dryer Exhaunt Technician\*. To find a CSIA credentialed professional in your area, please visit www.csia.org



PFP2434SB Bricks measure 2" x 6 1/2"



PFP2442LB Bricks measure 4" x 8"



PFP4224SB Bricks measure 2" x 6 1/2"



PFP4224LB Bricks measure 4" x 8"

#### **Purchase Quantity** 1 - 14 15+

Small Brick - 1 1/8" x 24" x 34"	\$126.60 PFP2434SB	\$113.95 PFP2434SB
Small Brick - 1 1/8" x 42" x 24"	\$135.63 PFP4224SB	\$122.07 PFP4224SB
Large Brick - 1 1/8" x 24" x 42"	\$135.63 PFP2442LB	\$122.07 PFP2442LB
Large Brick - 1 1/8" x 42" x 24"	\$135.63 PFP4224LB	\$122.06 PFP4224LB





MFFIRE





## THE HIGHEST QUALITY WOOD BURNING STOVE ON THE MARKET

## NOVA WOOD BURNING FREESTANDING STOVES

Simple and Easy to Use Nova is designed to take the guess work and tinkering out of wood burning. Perfect for both the causal wood burner and lifelong burner, there is no longer a need to adjust burn settings. Just light a fire and an efficient, clean burn is delivered every time. Easy Hearth Mount Installations

Nova's top and rear vent capability sets it up for easy hearth mount installations. Adding a contemporary touch to a traditional look, allowing for true warmth of a wood stove while never compromising the beauty of your existing fireplace. Focus on the Fire!

Nova's viewing area mimic's the size of the firebox allowing for an intimate experience every time. Up to 245 in<sup>2</sup> of glass showcases the beauty and warmth that a wood fire brings.

#### Accessories Available – Call for details!

- Ash Pans
- Ash Lips
- Make Up Air Kits
- Reduced Clearance Kits

#### Product shipped by freight line, fees may apply.



- Stove Dimensions: 24"H x 22.5"W x 18.5"D
- Log Size 18"
- Firebox: 1.7 ft<sup>3</sup> | 315 lbs.
- Heating Capacity: up to 1,500 ft<sup>2</sup>
- Max. Heat Output: 50,000 BTU/hr

#### **Nova 2 Freestanding Stove**

- Stove Dimensions: 26.5"H x 27"W x 18.5"D
- Log Size 22"
- Firebox: 2.4 ft<sup>3</sup> | 405 lbs.
- Heating Capacity: up to 2,500 ft<sup>2</sup>
- Max. Heat Output: 75,000 BTU/hr

- Max. Efficiency: 79%
- EPA Emissions: 1.9 G/hr
- Glass Dimensions: 12.25"H x 14.25"W
- Top/Rear Vent Convertible
- 15+ Hour No Match Restart
- Max. Efficiency: 81%
- FPA Emissions: 1.9 G/hr
- Glass Dimensions: 13.75"H x 17.75"W
- Top/Rear Vent Convertible
- 17+ Hour No Match Restart

## **Nova Wood Burning Freestanding Stoves**

Nova Freestanding Wood Stove	\$2,263.97 820211
Nova 2 Freestanding Wood Stove	\$2,543.97 820311

#### Blower (Optional) & Leg Kits (Required) Sold Separately!

Nova Freestanding Stove - 3" Leg Kit	\$45.33 820030
Nova Freestanding Stove - 6" Leg Kit	\$98.28 820060
Nova Freestanding Stove - 9" Leg Kit	\$135.97 820090
Nova Series Freestanding Blower Fan (125 CFM)	\$279.30 820220











## **NOVA WOOD BURNING STOVE BENCHES**

Nova Bench offers a new and unique setting to view the large, beautiful fires that the Nova Series has been built on. Compatible for both the Nova and Nova 2, our bench provides an elevated viewing area, allowing for easier reloading, with ample storage space below. The sleekness and simplicity of operation is the latest example of Nova Series' versatility.

#### Accessories Available – Call for details!

- Ash Pans Ash Lips
- Reduced Clearance Kits Make Up Air Kits

Product shipped by freight line, fees may apply.

#### **Nova Bench**

- Overall Bench Dimensions: 39.5"H x 48"W x 18.5"D
- Stove Dimensions: 21" H x 22.5"W x 18.5"D
- Firebox: 1.7 ft<sup>3</sup> Log Size: 18"
- See Page 191 For Additional Stove Details





#### Nova 2 Bench

- Overall Bench Dimensions: 42"H x 48"W x 18.5"D
- Stove Dimensions: 23.5"H x 27"W x 18.5"D
- Firebox: 2.4 ft<sup>3</sup>
- Log Size: 22"
- See Page 191 For Additional Stove Details

## **Nova Wood Burning Stove Benches**

Includes: (1) Nova Series Stove & (1) Nova Series Bench

Nova Wood Stove Bench	\$2,939.30 826211
Nova 2 Wood Stove Bench	\$3,219.30 826311
Nova Series Bench & Tower Blower (125 CFM)	\$279.30 820230

Blower (Optional) Sold Separately!









## **NOVA WOOD BURNING STOVE INSERTS**

Nova Insert brings the perfect modern design with the performance that Nova has been built on. With its large viewing area and minimal trim its easy to focus on the beauty of the fire. Still designed to take the guess work and tinkering out of wood burning. There is no longer a need to adjust burn settings. Just light a fire and an efficient, clean burn is delivered every time.



#### Accessories Available - Call for details!

- Make Up Air Kits
- Reduced Clearance Kits

Product shipped by freight line, fees may apply.



#### **Nova Insert**

- Minimum Fireplace Dimensions: 25" H x 30" W x 16" D
- Trim Kit: 29" H x 40" W
- Firebox: 1.7 ft<sup>3</sup> Log Size: 18"
- See Page 191 For Additional Stove Details

- Minimum Fireplace Dimensions: 28" H x 33" W x 16" D
- Trim Kit: 32" H x 44" W
- Firebox: 2.4 ft<sup>3</sup>
- Log Size: 22"
- See Page 191 For Additional Stove Details

## **Nova Wood Burning Stove Inserts**

Includes: (1) Nova Series Stove & (1) Nova Series Insert Kit

Nova Wood Stove Insert	\$2,519.30 825211
Nova 2 Wood Stove Insert	\$2,799.30 825311

#### **Insert Kit Includes:**

- Nova Insert Frame
- Thermometer
- T-Bar Handle
- Blower Duct Assembly (2 pieces)
- Surround Panel (Satin Black ONLY)
- Bypass Pull Rod
- Insert Bypass Handle
- Nova Insert Blower (105 CFM)













## **NOVA WOOD BURNING STOVE TOWERS**

Nova Tower is the natural evolution of Nova. Designed to take the guess work and tinkering out of wood burning while offering easier loading and builtin storage. Making it perfect for both the causal wood burner and lifelong burner, there is no longer a need to adjust burn settings. Just light a fire and an efficient, clean burn is delivered every time.

#### Accessories Available - Call for details!

- Make Up Air Kits
- Reduced Clearance Kits

Product shipped by freight line, fees may apply.

#### **Nova Tower**

- Overall Dimensions: 43" H x 22.5" W x 18.5" D
- Storage: 4+ Wood Loads
- Firebox: 1.7 ft<sup>3</sup>
- Log Size: 18"
- See Page 191 For Additional Stove Details

#### **Nova 2 Tower**

- Overall Dimensions: 45.5" H x 27" W x 18.5" D
- Storage: 5+ Wood Loads
- Firebox: 2.4 ft<sup>3</sup>
- Log Size: 22"
- See Page 191 For Additional Stove Details





#### **Nova Wood Burning Stove Towers**

Includes: (1) Nova Series Stove & (1) Nova Series Tower

Nova Wood Stove Tower	\$2,799.30 827211
Neva 2 Weed Steve Tower	\$3,149.30
Nova 2 Wood Stove Tower	827311

Blower (Optional) & Leg Kit (Optional) Sold Separately!

Nova Tower Stove - 6" Leg Kit	\$98.28 827006
Nova Sories Ponch Tower Player (125 CEM)	\$279.30
Nova Series Bench Tower Blower (125 CFM)	820230









## PETERSON GAS LOG SYSTEMS



## **Choose Your Gas Logs**





Peterson Gas Logs are designed using real wood samples to meticulously recreate the intricate bark detail, and natural coloration, of deeply charred wood. Superior refractory ceramics ensure the logs retain their strength at high temperatures, and steel rods inserted in each log provide maximum reinforcement.

24" Charred Majestic Oak Gas Logs

#### Burner systems & pilot kits sold separately

- Burns efficiently while protecting natural resources and reducing pollution
- High definition bark and natural colors for an authentic wood look
- Radiant heat while in operation and after set has been turned off

\$544.82

822001

\$436.70

822002 \$469.42

822003 \$603.78

Accessories available to enhance the look of your hearth









# **Choose Your Burner System**



The Triple T Burner System is a versatile, high BTU capacity, gas log pan that is designed to accentuate the front flame, and ember bed of a gas log set. They are compatible with most RealFyre log styles and control options, and are ANSI standard certified. Available in 16" - 60"

(ANSI certified up to 36"), and natural or propane gas options. The Triple T Burner System is also available in see-thru, peninsula, island fireplace, or stainless steel models.

Gas Logs Sold Separately.

18"/20" Triple T Burner System Vented	\$313.32 822012
24" Triple T Burner System Vented	\$328.37 822013
30" Triple T Burner System Vented	\$371.53 822014







# **Choose Your Pilot Kit**



**EPK - Electronic Pilot Kil** 



**APK - Automatic Pilot Kit** 

These automatic remote pilot kits come with a variety of options.

The EPK-1 features flame sensing pilot activation and no standing pilot. It comes available with remote control or manual options.

**The APK-17** low profile valve system maximizes flame presentation and allows adjustment of flame height with remote control.

The APK-11 includes a heat shield and is operated by on/off switch and/or remote control.

The APK-15 allows adjustment of flame height and heat output with a remote control, and includes a heat shield and decorative wood chunk.

Each pilot kit comes standard with either a RR-1A remote (EPK-1, APK-11) or VR-1A remote (APK-17, APK-15).

EPK-1 Electronic Pilot Kit	\$545.35 822008
APK-17	\$393.00
Automatic Pilot Kit	822009
APK-15	\$497.11
Automatic Pilot Kit	822010
APK-11	\$496.32
Automatic Pilot Kit	822011

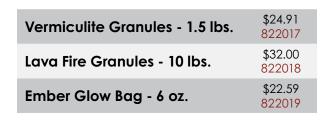
# Select Accessories



Additional colors available, call for pricing!

Create a cozy and elegant environment in your home with the addition of these gas log accessories. Fire Glass shines radiantly and creates a brilliant reflection off its multi-faceted surfaces. It is fully tempered and tested up to 1200° F. These granules and embers further enhance your hearth by accentuating it's authenticity.

Copper Reflective Fire Glass - 10 lbs.	\$92.03 822015
Midnight Black Reflective Fire Glass - 10 lbs.	\$47.59 822016





**Vermiculite Granules** 



**Lava Fire Granules** 



**Ember Glow Bag** 













## **Select Accessories (cont.)**

Maintain the fresh, bright look of your gas log fireplace all season long with CleanBurn $^{\mathsf{TM}}$  Silica Sand. Replacing the sand is as easy as removing the old sand from the burner pan and pouring CleanBurn $^{\mathsf{TM}}$  sand back in!

Available in either 12 lb. or 50 lb. buckets and made in the U.S.A.

	12 lb.	50 lb.
CleanBurn™ Silica Sand	\$20.50 720505	\$51.54 720506





These WhisperFlex and Standard Gas Connectors are durable, corrosion-resistant, stainless steel, and are configured with pipe threaded fittings for installation. They come with a durable, pre-applied, high-temperature black coating. These gas connectors are designed to provide low-visibility after installation, and engineered for high BTU applications.

and free-standing fireplaces.

12" 18" 24" 36"

connectors are commonly used for the

installation of home appliances such as

gas log sets, space heaters, fireplaces,

The WhisperFlex connectors are

built with noise disrupters to provide

silent gas flow in high volume gas

applications. Designed with safety in mind, these CSIA approved gas

	12"	18"	24"	36"
WhisperFlex Gas Connector			\$19.05 481024	

These gas connector adapters are constructed of zinc plated carbon steel. They are approved and certified by the CSIA for use with natural, manufactured, mixed liquefied petroleum gases, and liquid propane gas-air mixtures.





	3/8"	1/2"
Gas Connector Adapter - OD Flare x 1/2" FIP	\$6.70 489010	\$5.26 489020







## **Select Accessories (cont.)**

The Universal Log Lighter allows a single log lighter to be easily converted, in just minutes, for either a straight or 90° angled installation. The log lighter is 21" long, with a 4" mixer, and 17" pipe.

	<b>Natural Gas</b>	Liquid Propane
Universal Log Lighter - Carded	\$28.19 850602	\$28.19 850602LP



These Ball Valves turn a quarter-turn from the "On" to the "Off" position, regulating gas flow into your fireplace. Available in either Straight or Angled styles for  $\frac{1}{2}$ " and  $\frac{3}{4}$ " gas pipe sizes.

	Straight - ½"	Angle - 1/2"	Angle - 3/4"
Ball Valve - 1/4 turn	\$17.47	\$17.47	\$21.17
Dali Valve - /4 lolli	850301	850501	850701

These Universal Gas Valve Keys are available in brass and chrome finishes, and are designed to fit both  $\frac{1}{4}$ " and 5/16" gas valve stems on our Straight and Angled Turn Ball Valves. The 3" and 8" stem lengths are carded; the 12" stem length is not carded.

	3"	8"	12"
Universal Gas Valve Key - Polished Brass	\$6.49	\$9.31	\$12.89
	850604	850606	850618
Universal Gas Valve Key - Polished Chrome	\$6.49	\$9.31	\$12.89
	850605	850607	850612















These floor plates are used to stylishly install the Universal Gas Keys, and are available in Brass and Chrome finish. They can be installed on the outside wall of the fireplace or floor. The face plate is  $2 \frac{1}{8}$  wide, shaft length  $2 \frac{1}{16}$  long, and shaft width of 1" OD.

	Brass	Chrome
Floor Plates	\$7.83 850620	\$7.83 850621

This Universal Mixer is used for igniting wood burning or artificial log gas fireplaces. The air gas mixing chamber eliminates costly gas waste.

	Natural Gas	Liquid Propane
Universal Mixer	\$16.69 850615	\$16.69 850616



These %" diameter NPT Burner Pipes are designed for gas fireplaces, and are made from low-carbon steel.

	12"	17"	24"	30"	36"	42"
Burner Pipes - 3/8"	\$8.62 850609	•	•	•	\$24.29 850613	•

The HearthMaster T-Shape Log Lighter Bar comes with 16 flame outlets, 8 per side. Requires an angled valve - sold separately.



HearthMaster T-Shape Log Lighter Bar \$60.49 850601 \$48.49







## **GRATES**

We have three styles of fireplace grates: Cast-Iron, Steel Bar, and Self-Feeding. Our Cast-Iron Grate is in one piece and has a basket design. The Steel Bar Grate is made of %" welded steel bar stock. The Self-Feeding Grate has a sloped design that encourages the logs to move to the center as they burn, is made of cast-iron, and won't warp or burn out.

17" Cast-Iron Grate	\$151.99
(17" Front x 12" Depth x 12 ½" Back)	850218
22" Cast-Iron Grate	\$172.99
(22" Front x 12" Depth x 18 ½" Back)	850223
27" Cast-Iron Grate	\$193.99
(27" Front x 12" Depth x 22" Back)	850226







18" Steel Bar Grate	\$54.95
(18" Front x 12" Depth x 16" Back, %" Bar Stock)	850216
24" Steel Bar Grate	\$65.55
(24" Front x 12" Depth x 20" Back, %" Bar Stock)	850222
27" Steel Bar Grate	\$79.09
(27" Front x 12" Depth x 23" Back, %" Bar Stock)	850228

18" Self-Feeding Grate	\$185.99
(18" Front x 12" Depth x 14" Back)	850219
22" Self-Feeding Grate	\$217.59
(22 ½" Front x 16" Depth x 18" Back)	850220
<b>30" Self-Feeding Grate</b> (30" Front x 16" Depth x 26" Back)	\$246.99 850221















## **ORDERING GLASS DOORS**



## **Find Your Model**



Select your fireplace's width and height to find your model number

Model	Width	Height	Overall Size
3223	26" - 31"	20" - 23 ½"	32 ¾" x 23 ½"
3227	26" - 31"	23 ½" - 27"	32 3/8" x 27 3/8"
3230	26" - 31"	26 ½" - 30"	32 ¾" x 30 ¾"
3723	31" - 36"	20" - 23 ½"	37 %" x 23 %"
3727	31" - 36"	23 ½" - 27"	37 %" x 27 %"
3730	31" - 36"	26 ½" - 30"	37 %" x 30 %"
3733	31" - 36"	29 ½" - 33"	37 %" x 33 %"
4123	35 ½" - 40 ½"	20" - 23 ½"	41 ½" x 23 ¾"
4127	35 ½" - 40 ½"	23 ½" - 27"	41 ½" x 27 ¾"
4130	35 ½" - 40 ½"	26 ½" - 30"	41 ½" x 30 ¾"
4133	35 ½" - 40 ½"	29 ½" - 33"	41½" x 33 ¾"
4623	40 ½" - 45 ½"	20" - 23 ½"	46 ½" x 23 ¾"
4627	40 ½" - 45 ½"	23 ½" - 27"	46 ½" x 27 ¾"
4630	40 ½" - 45 ½"	26 ½" - 30"	46 ½" x 30 ¾"
4633	40 ½" - 45 ½"	29 ½" - 33"	46 ½" x 33 ¾"
5127	45 ½" - 50 ½"	23 ½" - 27"	51 ½" x 27 ¾"
5130	45 ½" - 50 ½"	26 ½" - 30"	51 ½" x 30 ¾ "
5133	45 ½" - 50 ½"	29 ½" - 33"	51 ½" x 33 ¾"

# **Choose Your Style**





#### **Filigree Smoked or Clear Glass**

Traditional "Filigree" Style with 1/4" Tempered glass (smoked or clear glass). These doors are available in a range of finishes and sizes.


#### **Clean Face Smoked or Clear Glass**

Contemporary "Clean Face" Style with 1/4" Tempered glass (smoked or clear glass). These doors are available in a range of finishes and sizes.



## ORDERING GLASS DOORS





Finish options from left to right: Antique Pewter (AP), Antique Copper (AC), Textured Black (TB), Brushed Steel (BS), Black (BL), Charcoal (CH), Rusted Iron (RI), and Oiled Bronze (OB).

## **Choose Door Type**



**Bi-Fold Doors** 



**Fold-Back Doors** 

# **Choose Handle Style**



OR





## **Order Your Glass Doors**

These beautiful Golden Blount Glass Doors are available in a wide variety of finishes, and provide customizable options at a reasonable price. These doors feature 1/4" tempered glass, cool-touch

handles, heavy-duty, 16 gauge hinges, and a variety of selectable features. Screens are provided with each custom door.

Custom doors are drop-shipped direct from manufacturer, and do not qualify for free shipping. No returns on custom ordered items.

3223	3227	3230	3723	3727	3730	3733	4123	4127
\$712.83 893223	\$776.39 893227	\$821.80 893230	\$767.31 893723	\$953.46 893727	\$730.99 893730	\$953.46 893733	\$953.46 894123	\$830.88 894127
4130	4133	4623	4627	4630*	4633*	5127*	5130*	5133*

\*ships freight line

	1"	2"	3"
Riser Bar	\$93.81	\$92.65	\$89.74
	895134	895135	895136













**Call For More Information!** 

## ADJUSTABLE FIREPLACE VALANCE KIT

These Adjustable Fireplace Valance Kits from Cascade Coils are available in a variety of standard and powder coated finishes, and adjust easily for fireplaces measuring 30.5"- 48" wide. If your customer is looking for a more customized screen panel to complete the look of their fireplace, we also offer replacement mesh panels, fully custom mesh panels, and wands or batons.

> **Installation Tapcons Included! Special Powder Coat Finishes Available!**

Adjustable Eiroplace Valance Vit	\$78.97
Adjustable Fireplace Valance Kit	791000

## FIREPLACE SCREENS

This quality, pre-packaged Replacement Mesh from Cascade Coils offers excellent spark protection, and elegance for any fireplace. This mesh comes packed in plastic bags with cardboard headers.

- Available in Pairs [2]
- 1/4" (19 gauge) or 3/16" (19.5 gauge)
- Options
- Black Steel Standard
- 24" Wide
- Includes Rings & Black Coil Tassel Pulls



**Custom Fireplace Screens Are Available! Call For Details!** 

	16"	17"	18"	19"	20"	21"	22"	23"	24"	25"	26"	27"
<b>1/4" Mesh</b> (Set of 2, 24")								\$56.25 791008				\$56.25 791012
<b>3/16" Mesh</b> (Set of 2, 24")								\$82.71 791020				

Add Approximately 1/2" Height to Include the Rings! Custom Options Available, Call for Pricing.

## **SMOKE GUARDS**

These black and brass Smoke Guards reduce the fireplace opening and improve draft, easily correcting any smoke spillage problems. This product is easily installed, and features heavy, 26 gauge, tempered stainless steel springs to allow adjustments for fireplace openings from 28.5" - 48" wide.

	4" Black	4" Brass	6" Black	8" Black
Smoke Guard	\$103.79	\$97.99	\$108.99	\$115.29
	850101	850102	850103	850104













## **FIREBACKS**

The stainless steel Radiant Fireback protects the back wall of the fireplace while reflecting heat back into the room. They are easy to install, light-weight, and can be purchased for a fraction of the price of a conventional, cast-iron fireback. The Radiant Fireback comes with slotted legs that allow you to adjust to three angles; 65°, 75° and 90°. The support legs are 1" high, 2%" wide, and 11" long. Constructed of 14-gauge, 304 stainless steel, our fireback weighs in at about one sixth the weight of a cast-iron fireback.

15" x 15"	16" x 18"	20" x 20"	24" x 24"	27" x 27"
13 7 13	10 10	ZU A ZU	47 A 47	Z/

Fireback - Stainless Steel	\$97.79	\$132.99	\$168.29	\$200.39	\$235.09
	151515U	151618U	152020U	152424U	152727U

This 14-gauge, stainless steel fireback is painted black, and protects the structural integrity of the firebox by shielding masonry from 1/3 of the heat that would otherwise cause deterioration. Energy output is also increased by reflecting more heat and light back into the room. Stainless steel construction results in a lighter weight and less expensive fireback. The slotted base allows for adjustable installation (65° - 90°).

Fireback - Painted Black

Paint will burn off with use.



15" x 15"	16" x 18"	20" x 20"	24" x 24"	27" x 27"
\$105.29	\$134.99	\$182.09	\$231.29	\$268.09
151515	151618	152020	152424	152727



## STOVE BOARDS

Stove Boards are necessary for floor protection with wood stoves and many other types of hearth appliances. These lightweight stove boards are UL listed, easy to maneuver, and can also be used as UL listed wall protection boards when the wall spacer kit is used.

We offer Gray Slate and Slate tile stove board, only available in size 36" x 36". Call for details!

Additional shipping fees may apply.

	36" x 36"	36" x 48"	36" x 52"	48" x 48"
Black Stove Board	\$138.99	\$190.99	\$216.99	\$268.99
	153033	153034	153035	153036













This 18" x 48" Black Hearth Extension is approximately 1" thick and very rigid. It protects floors from intense heat, hot coals, ashes, and soot that wood and coal stoves can produce.

**Black Hearth Extension** 

\$86.99 153014

This Wall Spacer Kit keeps walls safe from hot wood or coal stoves. These pre-drilled, ceramic spacers create an insulative air space between heat shields and walls. This kit includes (10) 1" ceramic spacers, (10) 2 1/2" black oxide screws, 10 wall anchors (will need 1/4" hole drilled), and mounting instructions.

**Wall Spacer Kit** 

\$28.29 153002



## FIREPLACE CLEANING TOOLS





This Black Steel Hod is designed with an extra strong, corrugated body able to hold about three gallons of ash, and measures 12" W x 10" H x 10" D.

#### The Black Ash Container & Shovel Set

holds six gallons of ash with its double bottom, and bail with wood handle - maximizing safety! The container measures 14" H x 14  $\frac{3}{4}$ " D, with an 18" long shovel.



Black Coal Hod Shovel	\$8.99 609001
Black Steel Hod	\$44.45 609002
Black Ash Container & Shovel Set	\$87.00 609003





205







The CleanBurn™ Universal Woodstove Thermometer is optimal for stovepipes and stove tops! Use it for inner and outer readings with easy "place & go" setup. Just place the magnetic thermometer 12" - 18" above the stovepipe or the hottest spot of the top to ensure you're

burning at optimal levels whenever your stove is in use. Check the top ring for the stove top and the middle ring for the stovepipe. A simple three-sectional gauge of "Too Cool", "Optimal", and "Too Hot" helps you quickly adjust to the best range and temperature.

## CleanBurn™ Universal Woodstove Thermometer

\$9.99 610165



FireEx Chimney Fire Suppressor helps smother flames quickly during a chimney fire. Just toss the whole bag into the fire, and it will immediately begin controlling the flames until the fire department arrives.

\$26.76 FireEx Chimney Fire Suppressor 563110



When chimney damage is suspected but you can't pinpoint the source, use Smoke Pellets for testing. They are easy to light, have a neutral odor, and are encapsulated for easy handling and clean-up. These pellets come in a box of ten.

\$29.64 Superior Smoke Pellets (Box of 10) 610599

## THE MAJORITY OF CHIMNEY FIRES GO UNDETECTED

Slow-burning chimney fires don't get enough air or have fuel to be dramatic or visible and they often go undetected until a later chimney inspection. However, the temperatures they reach are very high and can cause just as much damage to the chimney structure and nearby combustible parts of the house as faster burning chimney fires.













#### **STOVE PAINT**

CleanBurn™ High Temperature Stove Paint is rated at a 1200°F heat resistance. Refinish your stove pipes with a clean, flat finish that has strong durability. CleanBurn™ High Temperature Stove Paint can be used for applications like repainting your firebox,

wood stove pipes, pellet vents, and exhaust manifolds. Paint works best when applied to a clean surface and can be applied directly.

Case Quantity for CleanBurn Paint: 6

Purchase Quantity	y
-------------------	---

1 - 5 6+
----------

**Use Stove Bright Paint Prep** 

before applying any

\$15.15 CleanBurn™ High Temperature Stove Paint - 12 oz. spray can \$12.89 610203 610203 Flat Black

#### STOVE BRIGHT PAINT

Stove Bright paint withstands temperatures up to 1200° F. It dries fast, holds its color, and is easy to apply. Use the prep prior to using one of Stove Bright's available colors. Ideal for wood, pellet, and gas stoves as well as stove pipes, engines, engine manifolds, and many other metal surfaces that are subject to high temperatures.

Stove Bright Spray Paint available in 12 oz. spray cans and case quantities of 12.

	Purchase Quantity	
	1 - 11	12+
Flat Black	\$22.99 406304	\$22.99 406304
Metallic Black	\$22.99 406309	\$22.99 406309
Satin Black	\$22.99 406990	\$22.99 406990
Paint Prep	\$19.99 401801	_



Charcoal	<b>Metallic Brown</b>	<b>Golden Fire Brown</b>	Mojave Red	Pewter	Sunset	Surf Sand
\$24.99	\$24.99	\$24.99	\$24.99	\$22.99	\$22.99	\$24.99
406201	406159	406230	406319	406321	406324	406325



#### **STOVE & GRILL PAINT**

Stove & Grill Paint offers protection to stoves operating at very high temperatures (1400°F). Most paints will crack, peel, and otherwise deteriorate very quickly on the surface of a hot appliance. This paint offers you an alternative that allows you to paint your stove in the style that you'd like, and in a way that can stand up to harsh treatment. It not only improves the look of your stove, but also enhances the life of the stove by preventing rust, wear, and weathering.

Durahasa Ouastiba

	roichase Quanniy		
	1 - 11	12+	
Stove & Grill Paint - Flat Black, - 12 oz. spray can	\$13.45 742904	\$10.70 742904	









#### **GASKET REPAIR**



Stove gasket replacement is a great way to make a little extra money while helping your customer. Old or damaged gaskets allow excess air into the stove affecting the efficiency and quality of the burn. This quality, graphite impregnated, black fiberglass gasket fits most air-tight wood stoves and fireplace inserts. The black color blends in and doesn't gum up as easily as untreated gaskets. These Rope Gaskets come in a variety of widths, and are all available in 7' lengths.

Rope Gasket – 3/8"	\$11.37 743038
Rope Gasket – ½"	\$11.08 743012
Rope Gasket – 5/8"	\$12.38 743058
Rope Gasket – ¾"	\$14.63 743034
Flat Gasket – 5/8" x 1/8"	\$8.24 743158



These 54" long Wood Stove Window Gaskets are made with graphite fiberglass, and act as stove window tape. They feature a sticky, self-adhesive, "U" shaped channel that the glass of the stove sits in. This sticky side adheres to the glass until you place the glass back into the stove and their black color hides them from view.



Wood Stove Window Gasket – 11/16" x 3/16"	\$10.87 743016
Wood Stove Window Gasket – 13/16" x 1/8"	\$10.93 743036

Gasket Cement (2.7 oz.) withstands temperatures up to 2000° F. Use for metal to metal or masonry to metal repairs.

> **Purchase Quantity** 1 - 11 12+

\$6.50 \$4.15 Gasket Cement - .7 oz. 743001 743001 This Fiberglass Insulation has pressure sensitive, adhesive, peel off backing that applies to the back of fireplace insert flanges to seal space.



**Purchase Quantity** 

1 - 5 6+

\$17.89 \$13.29 Fiberglass Insulation – 1.5" x 10' 742002 742002







**Purchase Quantity** 







CleanBurn™ Fireplace & Stove Deodorant effectively absorbs and eliminates odors in chimneys, stoves, and fireplaces. Just raise the wick and set it in the firebox for a fresh scent that lasts about 30 - 90 days. Available in 1.5 ounce bottles in either Lemon or Natural scent.

Case Quantity: 12

	1 - 11	12+
CleanBurn Deodorant - Lemon 1.5 oz bottle	\$5.89 610169L	\$4.69 610169L
CleanBurn Deodorant - Natural 1.5 oz bottle	\$5.89 610169	\$4.69 610169

#### **FIRESTARTERS**

Safe Lite Fire Lighter Squares (Box of 24) light quickly and easily, even when wet, and burn for 8 - 10 minutes. Suitable for charcoal grills, fireplaces, stoves, and campfires, these compressed wood and wax based squares contain recycled wood and paper fiber.



\$5.60 742902



Gel Flame Liquid Kindling Firestarter is for pellet stoves, fireplaces, and cookouts. It is odor free, smokeless, and will not flavor food.

#### **Purchase Quantity**

	1 - 11	12+
Gel Flame Liquid Kindling Firestarter	\$9.49 743004	\$6.39 743004

The Timburn Chimney Firestarter Pack includes a reusable Kindl-Stone ceramic lighting stone, and lights. It lights without kindling or risk of flare-ups as with traditional lighter fluids. This kit releases a natural additive to help treat and prevent dangerous creosote deposits that can lead to chimney fires. The kit has 25 lights per 32 oz. bottle, and is made in the U.S.A.

Case Quantity: 12





Timburn Firestarter Kit, Chimney Pack

(Includes Kindl-Stone, mixing/storage container and 32 oz., bottle of firestarter)

\$29.19 190011









## **SALES & MARKETING**

211 - 212

## FEATURED: LINDEMANN U

Lindemann U events provide an intimate and high powered opportunity for dynamic, growth minded, business owners. Dedicate some off-site time with us to focus on bringing your business to the next level Contact us today for more information!







#### **SALES & MARKETING SUPPORT**



Providing friendly, and professional customer service at all times is a crucial aspect of a successful Chimney Service Company! Nothing shows professionalism like an informed, and detailed delivery of product information that can be easily presented to your customer.

The In-Home Sales Package contains the same literature that we equip our professional technicians with each time they visit a customer's house, to increase their likelihood of selling jobs on the spot! These On the Spot Sales are critical, and there are many steps that can be taken to help improve this aspect of your business strategy.

Remember, you should always try to get something signed while at the customers house. Using the In-Home Sales Package when pitching repairs to your customer will help increase your chances of a signed proposal.













Information Sheet	Generic	Custom
Furnace Flue Liners	\$44.99	\$54.99
(Pack of 25)	IGR501	IGR502
Gas Burning Fireplaces (Pack of 25)	\$44.99 IGR601	\$54.99 IGR602
Glazed Creosote	\$44.99	\$54.99
(Pack of 25)	IGR701	IGR702
Smoke Chambers	\$44.99	\$54.99
(Pack of 25)	IGR801	IGR802
Wood Burning Fireplaces	\$44.99	\$54.99
(Pack of 25)	IGR901	IGR902

Show off your company's professionalism using these Service Fact Sheets to provide an informed, and detailed explanation of services you can provide to your customer. Easily and clearly present the facts about Wood Burning Fireplaces, Furnace Flue Liners, Smoke Chambers, Glazed Creosote, and Gas Burning Fireplaces to your customers! These fact sheets are elegant, and professional 8" x 10" glossy finished fliers. Available with generic of custom branding.





#### **GENERIC & BRANDED SUPPLIES**



11 x 17, gloss paper, two-sided folded chimney lining brochure. Customization includes updated branding for your logo, contact information, and business "about" section.

	Generic	Custom Branded
Liner Brochures	\$108.99	\$159.99
(Pack of 100)	IGR301	IGR302



Two-part carbonless inspection form, printed black and white. Customization includes updated branding for your logo and contact information.



170	r ie	 16 :

Inspection Forms	\$49.99
(Pack of 100)	IGR201

#### **Custom Branded**

Inspection Forms	\$179.99
(Pack of 250)	IGR202

	Generic	Custom Branded
Thank You Cards	\$103.99	\$121.99
(Pack of 100)	IGR401	IGR402

Assorted chimney themed, blank-inside cards. Cards come with matching blank envelopes.

#### **SWEEP DOLLS**

Customers love these 1½" Plastic Sweep Figurines. Differentiate your company from your competitors. You aren't just competing with other chimney companies, but you are competing with all service companies for business. By spending a little extra time with your customer, listening to their concerns, and leaving them a little extra something, like a Chimney Sweep Doll, you will set yourself apart as a distinguished business.



Small Plastic Sweep Doll \$35.00 501151



Actual Size of Plastic Sweep Figurines is  $1\frac{1}{2}$ ".









#### **ORDERING TERMS & CONDITIONS**

#### Free Shipping:

- We offer free shipping on orders over \$399.00 for qualified customers, available in the continental United States only. Shipping fees will apply for all orders that do not meet the \$399.00 minimum.
- Some products listed in our catalog or website may not qualify for free shipping. All shipping considerations are subject to change without notice.
- Shipping fees may apply to larger products. Freight accessorial fees may also apply, to include: Residential, Lift Gate, Overlength, Notification, and Special Shipping Instruction fees.
- Contact our customer solutions team for more information on our free shipping program.

#### **Special Orders & Ovalizing:**

- Products that qualify as "special", "made to order", or "custom" are items that ship directly from the manufacturer, and are not readily available in our warehouses. Not all products listed in our catalog are readily available in our warehouses and will be considered "special order".
- We reserve the right to determine which products qualify as "special", "made to order", or "custom".
- Many "special", "made to order", or "custom" items such as chimney caps, large diameter pipe, special liners, cut liners, and more can be ordered. Contact our customer solutions team for more information and the most up to date pricing.
- We are happy to ovalize your liner to your specifications. Ovalized liner is not eligible for free shipping and not eligible for returns, for any reason. Ovalized liner can become easily damaged when shipping. Contact our customer solutions team for ovalizing options and alternatives.
- Please note that "special", "made to order", or "custom" items are not eligible for free shipping and not eligible for returns, for any reason. Returns will not be accepted, and a 25% restocking fee will be applied.

#### Ordering & Shipping:

- We offer multiple ordering options for your convenience. You can call our toll free number 800-722-7230, e-mail our customer solutions team, or order online at www. lindemannsupply.com. Contact our customer solutions team to setup your online customer account.
- All orders are treated with top priority, regardless of size. We have no minimum order size or weight requirements. All orders over \$399.00 will receive free shipping.
- Most orders are shipped out the same day if received before 3:00 p.m. Items will not be shipped or delivered on holidays or weekends.
- It is not uncommon for you to receive multiple products separately as items often ship from different warehouses.
- Freight Line shipments will require someone to be present to inspect and sign for the shipment. Additional fees may apply if a Freight Carrier delivers without signature.
- Expedited shipping options are available for an additional cost. Contact our customer solutions team for available options.
- Please note that we are unable to ship to PO Boxes or Military (APO/FPO) addresses. We must have a residential or commercial physical address in order to ship any item.







#### **ORDERING TERMS & CONDITIONS**

#### **Pricing**

 All prices are subject to change without notice. Refer to our website for the most up to date pricing.

#### **Payment Terms**

- We accept all major credit cards.
- Open account billing available for long-standing, credit qualified customers only please inquire with our customer solutions team. All other customers must pay with credit card, or cash at time of sale.
- Pay account balances by phone, or by logging into your customer account online. Please Contact our customer solutions team to setup your online customer account. All customers with payment terms must have a valid e-mail address and phone number on file.
- All overdue invoices are subject to finance charges. Failure to make payment within terms may result in any of the following actions: suspended terms, credit hold, loss of account status, orders withheld, collections, and discount removal.

#### Returns

- If you need to return an item you may do so within 30 days of the product's delivery.
- The product must be in new, unused condition and in the original packaging.
- All returns will have shipping charges applied.
- All returns must be arranged with our customer solutions team prior to initiating the return process. Images of the product to be returned must be captured and provided. All returns will be assigned a Return Merchandise Authorization (RMA) number.
- The RMA number expires 30 days after the date the product was delivered to you.
- If you attempt to return an item without an RMA, or an item is returned in unacceptable condition, the item will be refused or shipped back to you at your expense. If we choose to accept the return, an additional 25% restocking fee will apply.
- If your product is received damaged, empty, or missing please immediately contact our customer solutions team.
- Once we receive the return, inspect it, and determine it to be in acceptable condition, we will issue a credit towards the original form of payment.
- Please allow us 1-2 weeks after delivery of the returned item to inspect the return, and for our Accounting Department to process your refund.
- It is the customer's responsibility to return the product to the correct warehouse in new condition and in the original packaging. At our discretion, returns that are sent to the incorrect warehouse will be refused, shipped back at the customer's expense, or assessed a 25% restocking fee to cover administrative costs, shipping costs, and other additional fees.
- In the event that the product is received in a condition which we deem unacceptable, we reserve the right to deny your return. Upon receipt of said item, we will notify you that the item was received damaged or used, and fees may apply.
- Damaged or used items will be retained in our warehouse for a maximum of 30 business days unless otherwise requested by the customer in writing, prior to disposal/return. After 30 business days the item will be disposed of.
- Refused shipments, without cause, will result in additional charges including: increased shipping fees, and a 25% restocking fee.





#### **INDEX**

A	Caps (cont.)
Access & Cleanout Doors – 184	Premier Top Mount Multi-Flue Caps – 107– 108
Access Plates & Cables – 86	ShelterPro Chimney Caps – 94
Access Plates & RS Adapters – 86	SmartStack Multi-Pack, Single-Flue Caps – 95
ACS Creosote Removal – 152 – 153	Universal Chimney Cap – 89
Adjustable Fireplace Valance Kit – 203	Cap Adhesive – 100
Ahrens Crown Repair – 171	Cement & Mortar – 174 – 176
Air Vents – 182	Chamber Ease, Smoke Shelf Scraper – 147
Ash Dump Doors – 184	Chamber Repair – 178
·	Chamber Safe – 177
В	Chimney Fire Suppressor – 206
Barometric Dampers – 88	ChimneySaver Water Repellent – 180
Body Protection – 158	Chimney Surrounds – 46
Bottom Plates – 9	Clay Chimney Pot Toppers – 90 – 91
Branded Supplies – 211 – 212	Cleanout Doors – 184
Brick Laying Tools – 164	Combustion Air Vents – 182
Brush & Rod Adapters – 151	Cre-Away Creosote Removal – 153
Brushes	Crimping Tools – 166
ButtonLok Brushes – 130 – 131	Crown Forms – 171
Duct Cleaning Brushes – 131, 143	Crown Safe – 172
Econospin Pellet/Dryer Vent Cleaning Brushes – 144	CrownCoat – 173
Hand Brushes – 146 – 147	CrownPrep - 173
Mini Viper Star and Threaded Brushes – 124	CrownSaver – 174
Standard Threaded Brushes – 139	CrownSeal – 173
Threaded Wood Core Brushes – 139	Cutting & Hand Tools – 165
TLC Brushes – 136	9 1 1 1 1 1 1 1 1 1 1 1 1 1 1 1 1 1 1 1
Viper Brushes, Non-Threaded – 123 – 124	D
Viper Brushes, Threaded – 123	Dampers
Wöhler Brush Kits – 125	Barometric Dampers – 88
ButtonLok	Drop-In Damper – 87
Adapters & Accessories – 148 – 150	Energy Top Damper – 83
Brushes – 130 – 131	Energy Top Plus Damper – 84
Cleaning Tools – 132 – 134	Fireplace Dampers – RS & RSHT – 113
Rods – 129	Fireplace Throat Dampers – 88
Rotary Cleaning – 132 – 133	Premier Damper Cap – 87
Tile Breakers – 168	Seal Tight Damper – 85
Video Inspection System – 116	Spin Dampers – 88
	The Top Damper – 81
C	The Top Damper Plus – 82
Caps	Top Sealing Dampers – 80
Custom Order Caps – 92	Universal Damper Kits – 89
DirectVent Pro Termination Caps – 54	Decorative Chimney Surrounds – 46
DuraTech Termination Caps – 44	Deodorant, Stove – 209
HY-C Animal Screens & Vent Guards – 110	DirectVent Co-Linear Kit & Flex – 55
HY-C BigTop Multi-Flue, Galvanized Caps – 109	DirectVent Pro
Jeremias Termination Caps – 35	Cathedral Ceiling Support Box – 52
Multi-Packs – 95	Ceiling Firestop – 53
Premier Damper Cap – 87	Elbows & Elbow Straps – 52
	Pipe - 51
	Roof Flashings – 53
	Standard Co-Axial to Co-Linear Adapter – 52
	Storm Collars – 53
	Termination Caps – 54
	101111111011101110000





DirectVent Pro (cont.)	E
Vinyl Siding Standoff – 54 Wall Thimbles – 55	Econospin Pellet/Dryer Vent Cleaning Brushes & Rods – 144
Drill Bits, Drivers & Screws – 164	Elbows
Drop Cloths – 125	DirectVent Pro Elbows & Elbow Straps – 52
Drop-In Damper – 87	DuraBlack Stovepipe Adjustable Elbows – 67
Dry Creosote Removal – 152	DuraTech Offset Elbow Kits – 41
Dryer Ducting – 77 – 78	DVL Adjustable Elbows – 64
DryerFlex - 77	Jeremias Elbows – 31
Dryer Vent Cleaning Tools – 142, 144 – 145	PelletVent Pro Elbows – 59
Duct Cleaning Brushes – 131, 143	SmartFlex Elbows – 11
DuraBlack	Snap-Lock Adjustable Elbow – 71
Chimney Adapters & Trim – 65	Type B Gas Vent Elbows – 48
Components – 67	Ventinox/DuraFlex Elbows – 26
Stovepipe – 66	Energy Top Damper – 83
Stovepipe Adjustable Elbows – 67	Energy Top Plus Damper – 84
Stovepipe Components – 66	Enervex Fan Systems – 111 – 113
Stovepipe Increasers – 68	Expanded Metal Screening – 98
Stovepipe Tees – 68	_ <del>μ</del>
DuraTech	F
Adjustable Roof Supports – 40	Fall Protection – 158
Anchor Plates – 38	Fan Systems, Controls for RS & RSHT – 113
Cathedral Support Boxes – 40	Fiberglass Rod – 138
Ceiling & Roof Supports – 39	Firebacks – 204
Chimney Pipes – 36 – 38	Fireplace Products
Collars – 39	Cleaning Tools – 205
Extended Roof Brackets – 42	Dampers for RS & RSHT – 113
Finishing Collar & Adapter – 39	Mortar – 174 – 175
Flashings & Storm Collars – 42	Screens – 203
Locking Bands – 45	Throat Dampers – 88
Offset Elbow Kits – 41	Valance Kit – 203
Shields – 43	Firestarters – 209
Snow Splitter – 42	Flash-Corder Recording Flashlight – 115
Spark Arrestors – 44	Flashlights – 119 – 120
Tee & Tee Caps – 43	FlashSeal Flashing & Roof Repair – 182
Tee Support Brackets – 44	Forklifts – 163
Termination Caps – 44	TOTALITO TOO
Trim Collar for Round Support Box – 39	G
	Gas Line Pipe - Gastite – 76 – 77
Trim Collars for Roof Supports – 40	•
Wall Thimbles & Wall Straps – 45	Gas Logs, Peterson – 196
DuraVent Type B Gas Vent Pipe – 47 – 50	Gas Log Systems – 197 – 199
DVL	Gasket Cement – 183
Adapters – 64	Gasket Repair – 208
Adjustable Elbows – 64	Generic & Branded Supplies – 212
Double-Wall Stovepipes – 63	Glass Doors – 201
Increasers – 64	Glaze Removal Chains – 137
Stove Adapters – 63	Grates – 200
Tee & Cleanout Cap – 65	





#### **INDEX**

н	L
Hand Brushes – 146 – 147	Ladders & Accessories – 160 – 161
Hand Tools – 165	
Head Protection – 157	Liner
Hearth Country Ash Vacuum – 128	SmartFlex Aluminum Liner – 22
Hearth Extensions & Spacers – 205	SmartFlex Aluminum Liner Kits – 22
HeatFab Saf-T Pipe – 69	SmartFlex Liner Kits – 6 – 7 SmartFlex Liner – 4
HY-C Animal Screens – 110	SmartFlex Smoothwall Liner – 4
BigTop Multi-Flue Caps – 109	SmartFlex Smoothwall Liner Kits – 7
Custom Caps – 94	Ventinox VFT Liner – 24
Leg Kits – 98	Liner Insulation Accessories – 74 – 75
Raccoon Screens – 110	Liner Sizing Charts – 2 – 3
Roof VentGuards – 110	Lint Alert Pro Plus – 78
I	M
ICP Caps	Masonry Demolition Tools – 168 – 169
Masonry Adapters – 106	Masonry Finishing Tools – 164
StormShield STS – 103	Mini Viper Star & Threaded Brushes – 124
StormShield Tallboy – 106	
StormShield TDW – 103	N
Vacu-Stack Accessories – 104	Nose Cones – 12
Vacu-Stack Tallboy – 105	0
Vacu-Stack TDW – 102 Vacu-Stack VSS – 102	Odor Control – 209
WeatherShield Mark B – 104	Oddi Comidi – 207
Weathershield Tallboy - 105	Р
WeatherShield TDW – 101	Paint "N" Peel – 154
WeatherShield WSA – 101	PCR Creosote Removal – 152
Insert Boots	Pellet/Dryer Vent Cleaning – 146
Adjustable Oval Insert Boots – 25	PelletVent Pro
Round Insert Boots – 25	Adapters & Increasers – 57
SmartFlex Insert Boots – 12	Caps - 60
Inspection Lighting – 120	Ceiling & Roof Supports – 58
Inspection Mirrors – 119	Ceiling Support/Wall Thimble Cover & Reduction
Insulation Accessories – 74	Collar – 58
1	Elbows – 59
<b>J</b> Jeremias Chimney Pipe	Flashings & Storm Collars – 59 Pipes – 56
Anchor Plates – 31	Shields – 60
Caps & Screens – 35	Tees & Tee Caps – 61
Ceiling Supports – 32	Wall Thimble & Wall Strap – 62
Elbow Kits – 31	Peterson Gas Log Systems – 196
Flashing – 34	Pipes Pipes
Pipes - 30	DirectVent Pro Pipe – 51
Roof Brackets – 34	DuraBlack Stovepipe – 66
Shields – 33	DuraTech Chimney Pipes – 36 – 38
Storm Collars – 34	DVL Double-Wall Stovepipes – 63
Tees & Tee Supports – 31	Gas Line Pipe – Gastite – 77
Wall Brackets – 33	HeatFab Saf-T Pipe – 69
Wall Thimbles – 32	Jeremias Chimney Pipes – 30 – 36
	PelletVent Pro Pipes – 56
	SmartFlex Rigid Pipe – 7 Type B Gas Vent Pipe – 47 – 50
	Snap-Lock Stovepipe – 70





Pitch & Slope Locator – 160	SmartFlex
PiViT Ladder Accessories – 162	Aluminum Liner – 22
Premier Damper Cap – 87	Aluminum Liner Kits – 22
Premier Top Mount Multi-Flue Caps – 107 – 108	Appliance Adapters – 8
ProFlex Wizard – 140	Bottom Plates – 9
ProKleen Tile Breakers – 169	Co-Linear Caps – 21
Promotional Items – 211 – 212	Co-Linear Kits – 20
PWR Waterproofing – 179	Elbows – 11
	End Caps – 17
R	Extended Tee Snouts – 17
Rain Caps	Insert Adapters – 8
SmartFlex – 13	Insert Boots – 12
Ventinox/DuraFlex – 27	Liner – 4
R-CO Chimney Surrounds & Trim Kits – 46	Liner Kits – 6
Refractory Panels – 186 – 190	Mortar Collars – 9
RIDGEPRO™ – 160	Nose Cones – 12
Rod Adapters – 151	Rain Caps - 13
Rod Caddies – 148	Reducer-Increasers – 15
Rods	Rigid Pipe – 7
ButtonLok Rods – 129	Round Couplers - Female/Male – 10
Caddies – 148	Round Couplers - Male/Male – 11
Econospin Pellet/Dryer Vent Cleaning Rods – 144	Slip Connectors – 10
Fiberglass Rod – 138	Smoothwall Liner – 4
Steel Rods – 138	Smoothwall Standard Liner Kits – 7
Universal Thread Rods – 138	Steel Stove Adapters – 8
Roof Patch – 181	Storm Collars – 15
Round Insert Boots – 25	Swivel Tees – 16
RoVac Vacuums – 129 – 130	Top Clamps – 13
RS & RSHT Chimney Fan System – 112 – 113	Top Plates – 14
K3 & K3111 CHIIIIII ley Fall 3ysterii = 112 - 113	Universal Take-Offs – 12
S	SmartScan – 115
Sandkuhl Clay Works, Clay Pots – 90 – 91	SmartStack Multi-Pack, Single Flue Caps – 95
Safety Gear	Smoke Guards – 203
Body & Fall Protection – 158 Gloves – 159	Snap-Lock Adapters – 66, 70
Head Protection – 157	Adapters & Connectors – 71
Ladder Accessories, Equipment – 160 – 162	Adjustable Elbow – 71
Respirators – 157	Increaser/Reducer – 71
Scaffolding – 163	Stovepipe – 70
Sales Material – 211-212 Screens	Tees – 72 Vent Saddles – 72
Custom Screens – 203	WYEs – 72
Fireplace Screens – 203	VV 1 L3 - 7 Z
HY-C Animal Screens – 110	
HY-C Raccoon Screens – 110	
Jeremias Screens – 35	
Seal Tight Damper – 85 SholterPro Chimpey Caps 94	
ShelterPro Chimney Caps – 94	
Silicone Sealant – 183	
Skamol Panels – 186 – 187	
SKAMOTEC – 189	





#### **INDEX**

Sorbent Pads – 179	Type B Gas Vent (cont.)
Spin Dampers – 88	Tee & Tee Cover – 50
Stage One, (TSR) Creosote Removal – 154	Trim Collars – 48
Stair Climbing Forklifts – 163	Universal Adapter – 48
Standard Threaded Brushes – 139	Wall Thimble & Straps – 50
Steel Rods – 138	Wall Hillinble & Shaps 50
	11
StormShield	U
STS – 103	Universal Chimney Cap – 89
Tallboy – 106	Universal Damper Kits – 89
TDW - 103	Universal Thread Cleaning Tools – 141
Stove Boards – 204	Universal Thread Rods – 138
Stove Paint – 207	U.S. Fireplace Dampers
Sweep Dolls - 212	The Top Damper – 81 – 82
·	Energy Top - 83 - 84
Т	Seal Tight – 85 – 86
Tape – 75, 166	33 33 33
Tees	V
	Vacuum
DuraBlack Stovepipe Tees – 68	
DuraTech Tee & Tee Caps – 43	Hearth Country Ash Vacuum – 128
DuraTech Tee Support Brackets – 44	RoVac 1-Motor Vacuum – 127
DVL Tee & Clean-Out Cap – 65	RoVac 3-Motor Vacuum — 126
Jeremias Tees – 31	Vacu-Stack
PelletVent Pro Tees & Tee Caps – 61	Accessories – 104
SmartFlex Extended Tee Snouts – 17	Tallboy – 105
SmartFlex Swivel Tees – 16	TDW - 102
Snap-Lock Tees – 72	VSS - 102
Type B Gas Vent Tee & Tee Cover – 50	Ventinox/Duraflex
Ventinox/DuraFlex Long Tee Snouts – 29	Adjustable Oval Insert Boots – 25
Ventinox/DuraFlex Tee Caps – 28	Couplers – 26
Ventinox/DuraFlex Tees – 28	Elbows – 26
TherMix – 73	Installation Cones – 29
Thermometers – 206	Long Tee Snouts – 29
	<del>-</del>
Threaded Wood Core Brushes – 139	Offset Adapter – 25
Tile Breakers – 167 – 168	Ovalizing Chart – 23
Tile Extractor – 168	Rain Caps – 27
TLC	Round Insert Boots – 25
Adapters – 150	Sleeves – 26
Brushes – 136	Storm Collars – 27
Cleaning Tools – 137	Tee Caps – 28
Tile Breakers – 169	Tees - 28
Top Damper – 81	Top Cover Plates – 29
Top Damper Plus – 82	Universal Take-Offs – 27
Top Plates – 14, 29	VFT Liner – 24
Top Sealing Dampers – 80	VenTubes – 178
Type B Gas Vent	Video Inspection
Caps – 49	ButtonLok Video Inspection System – 116
·	
Draft Hood Connectors – 48	Flash-Corder Recording Flashlight – 115
Elbows – 48	SmartScan - 115
Firestop Spacer & Square Support – 50	Wöhler Video Inspection Systems – 116 – 118
Roof Flashings & Storm Collars – 49	Viper
	Cleaning Systems – 121 – 123
	Non-Threaded - 123 - 124
	Threaded – 123





#### W

Wall Thimbles

DirectVent Pro Wall Thimbles - 55

DuraTech Wall Thimbles & Wall Straps – 45

Jeremias Wall Brackets & Wall Thimbles – 32 – 33

PelletVent Pro Ceiling Support/Wall Thimble Cover – 58

PelletVent Pro Wall Thimble & Wall Strap - 62

Type B Gas Vent Wall Thimble & Straps – 50

#### Weathershield

Mark B - 104

Tallboy – 105

TDW - 101

WSA - 101

#### Wöhler

Brush Kits - 125

Video Inspection Systems – 116 – 118

#### Wood Stoves

2016EB Wood Stove Inserts - 195

Ashley AW182OE Wood Stove Inserts – 193

Wood Stoves & Inserts – 192 – 195







# LINDEMANN CHIMNEY



### **HOUSECALL PRO**

# **HAVE JOINED FORCES!**



WITH A JOB MANAGEMENT SOFTWARE DESIGNED FOR YOU!

Housecall Pro is the home service industry's leading field software provider, and delivers a cloud-based, all-in-one field service management app for Chimney Professionals. Let Lindemann + Housecall Pro automate your workflows, streamline operations, and elevate your business to the next level!

CALL FOR A FREE DEMO! 866.629.8006

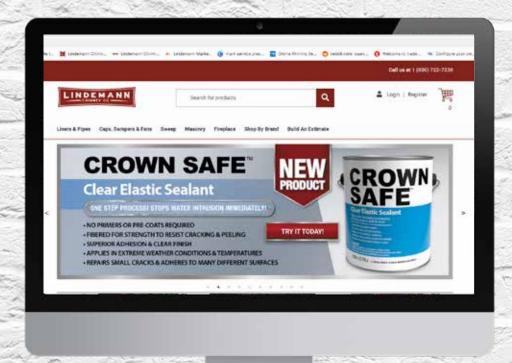
FIND OUT WHAT HOUSECALL PRO CAN DO FOR YOUR CHIMNEY BUSINESS!



- SCHEDULING & DISPATCHING
- SALES PROPOSAL TOOLS
- ESTIMATE GENERATION
- ONLINE SCHEDULING TOOL
- CUSTOMER NOTIFICATIONS
- PAYMENT PROCESSING & MORE



# ALL FOR YOUR SUCCESS



# 10% OFF

YOUR FIRST ONLINE ORDER

PROMO CODE:

FIRST10

800.722.7230 WWW.LINDEMANNSUPPLY.COM